ATRESMEDIA FY 14 Results

February 26, 2015

www.atresmediacorporacion.com



FY 14 Highlights

- → According to external sources, Total Ad market increased by 6% in 2014 (TV, the best-in-class, grew by +11% and Radio by +4%)
- → Television gained market share for the second consecutive year up to 42%
- → In 2014, Antena 3 reached its highest audience since 2009 and led Commercial Target audience. La Sexta achieved its best rating ever.
- → Radio kept its audience upward trend, totalling 5 mill listeners
- Atresmedia's Net revenue amounted to €883 mill, +6% yoy
- → OPEX stood at €756 mill, in line with 2013
- → EBITDA of €128 mill, 1.6x vs 2013
- → Net Profit reached €47 mill (Adjusted net profit was €81 mill)
- → Dividends distributed in the year amounted to €47 mill

1

FY14 Financial Summary



Advertising market in Spain

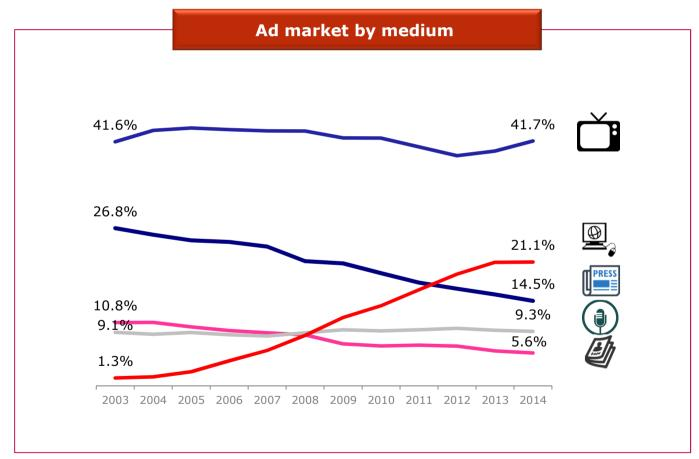
- → Total Ad market grew by more than 6% in 2014
- → TV clearly outperformed the market both in Q414 (+13%) and 2014 (+11%)

Media	Q4 14 yoy	2014 yoy
TV	+13.4%	+11.0%
Radio	+6.3%	+4.1%
Newspapers	+2.9%	-1.0%
Magazines	+6.4%	+0.1%
Sunday suppl.	+9.3%	-2.6%
Outdoor	+3.2%	+3.3%
Internet	+7.6%	+6.7%
Cinema	+51.3%	+29.5%
Total	+8.6%	+6.4%

Source: Infoadex

Advertising market by medium

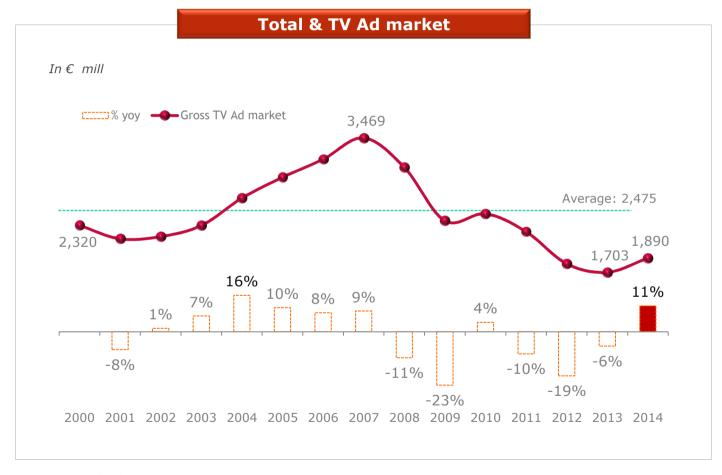
- → TV remained as the leading medium and increased its market share for second consecutive year up to 42%
- → Internet & Radio market share remained stable vs 2013



Source: Infoadex.

Advertising market in Spain

- → TV Ad market in 2014: +11%, best performance in last decade...
- → ...but its size is still well below the average



Source: Infoadex.

Atresmedia

FY 14 Results in € mill: P&L

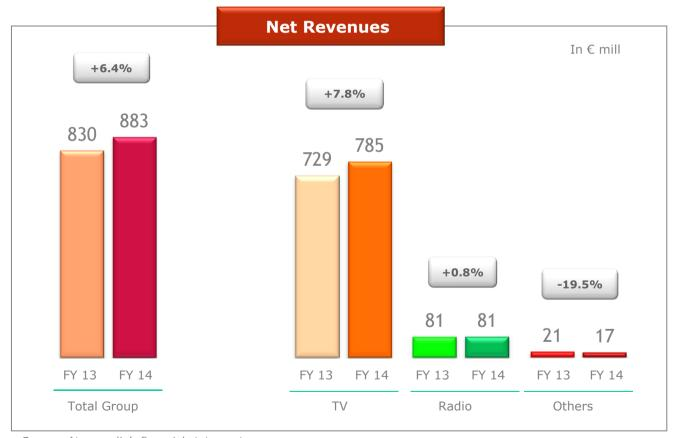
	FY 14	FY 13	YoY
Net Revenues	883.2	829.8	+6.4%
OPEX	755.6	749.6	+0.8%
EBITDA	127.7	80.2	+59.3%
EBITDA Margin	14.5%	9.7%	
EBIT	111.2	62.9	+76.9%
EBIT Margin	12.6%	7.6%	
Net profit	46.7	46.1	+1.4%
Net profit Margin	5.3%	5.6%	
Adjusted Net Prof Adjusted Net profit Margin		46.1 5.6%	+76.3%

^{*} Excluding the non-cash adjustment in Deferred Tax Assets Source: Atresmedia's financial statements



Atresmedia: Net revenues by segment

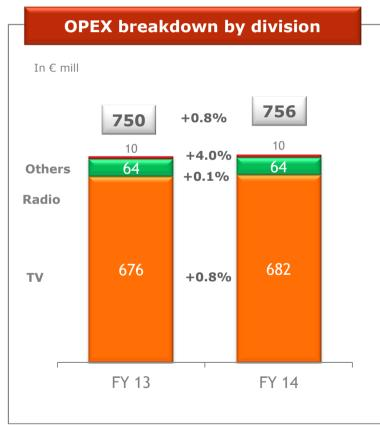
- → Total Net Revenues stood at €883.2 million, +6.4% yoy
- Net TV revenues of €785.3 million (+7.8%)
- → Radio revenues reached €81.2 mill (+0.8% yoy)
- → Revenues of "Others" at €16.7 mill (€4 mill less yoy)

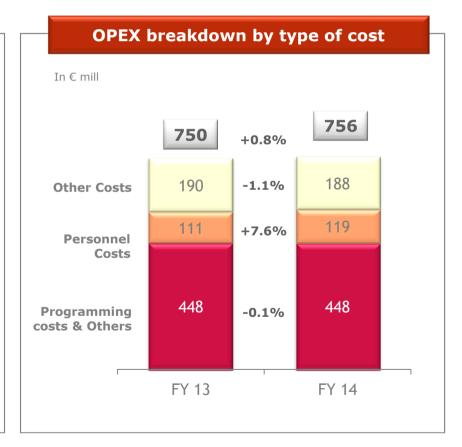


Source: Atresmedia's financial statements

Atresmedia: OPEX

- → Total OPEX of €755.6 mill, +0.8% vs FY 13
- → Flat Programming Costs and Overheads
- → Personnel costs were €8 mill higher yoy mainly due to one-off effects & variable items

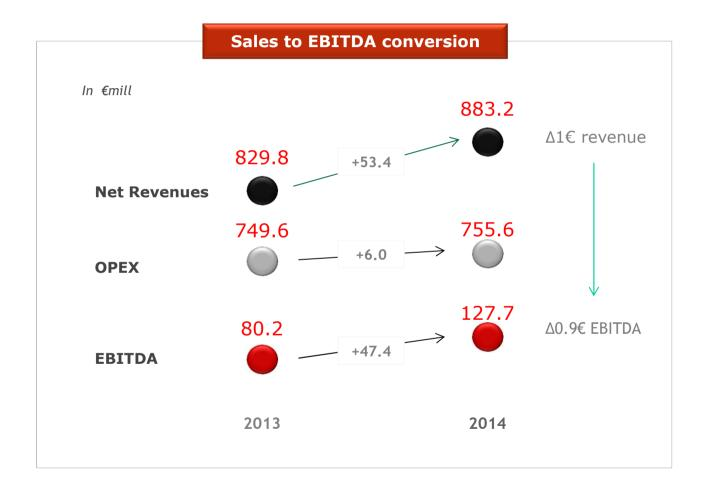




Source: Atresmedia's financial statements

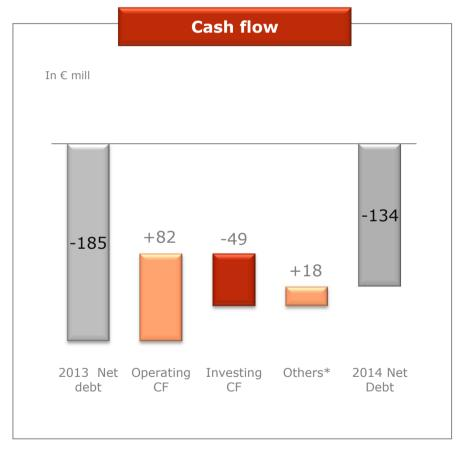
Atresmedia: EBITDA

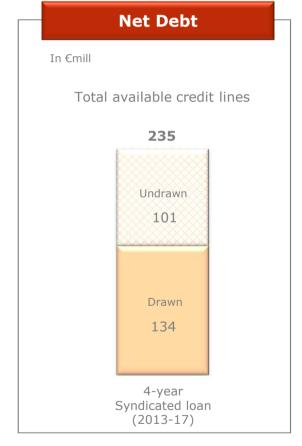
→ Outstanding conversion from Sales to EBITDA



Atresmedia: Cash flow & Debt position

- → Total net debt reached €134 million (€-50 mill vs Dec 2013)
- → Total net debt/EBITDA = 1.1x





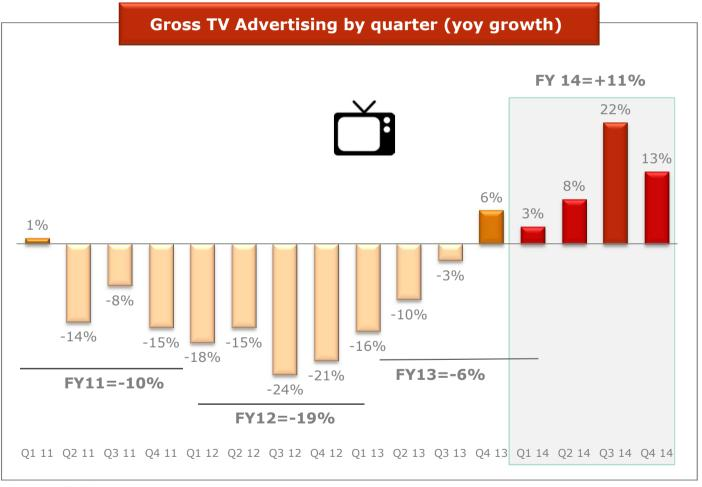
*Others include sale of Treasury stock (€+80 mill) & Dividends (€-47 mill) & Bank borrowings (€-15 mill)

Source: Atresmedia's financial statements

Source: Atresmedia's financial statements

TV Advertising market

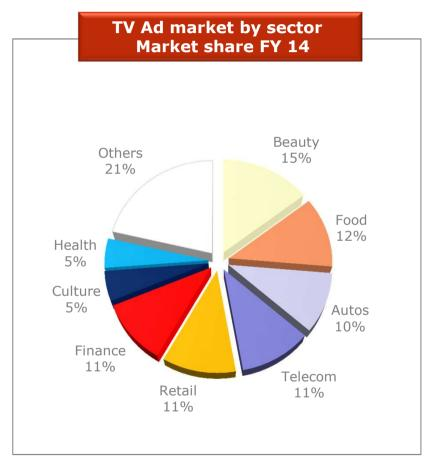
- → FY 14 (+11% yoy): Best growth rate in the decade
- → Q4 14 (+13% yoy): Double digit growth rate despite tough yoy comparables



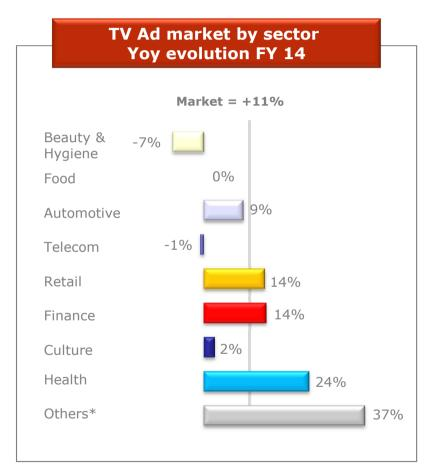
Source: Infoadex

TV Advertising market by sector

→ Strong performance in most of the categories



Source: Internal estimates

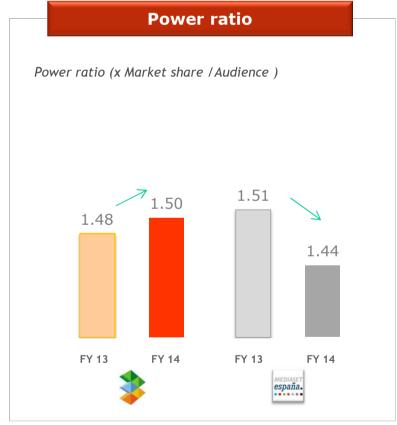


*Others: Beverages, Leisure & sports, energy,....

Atresmedia market positioning

- → Market share affected by the closure of three channels as of May14
- → Atresmedia: the highest power ratio of the industry





Source: Infoadex.

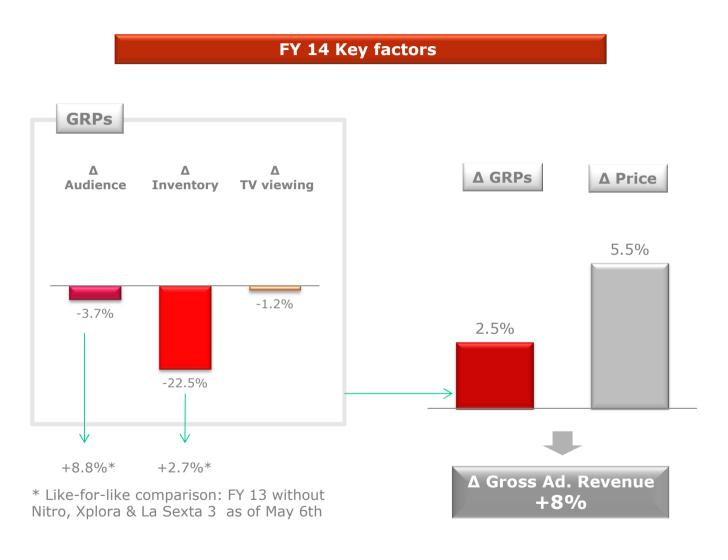
Atresmedia Television

FY 14 Results in € mill: P&L

	FY 14	FY 13	YoY
Total Net Rev.	785.3	728.5	+7.8%
OPEX	681.9	676.4	+0.8%
EBITDA EBITDA Margin	103.4 13.2%	52.1 <i>7.1%</i>	+98.5%
EBIT EBIT Margin	89.6 11.4%	37.9 5.2%	+136.1%

Source: Atresmedia`s financial statements

Atresmedia Television: Ad revenues breakdown in FY 14



Source: Infoadex & Atresmedia's internal estimates

Atresmedia Television

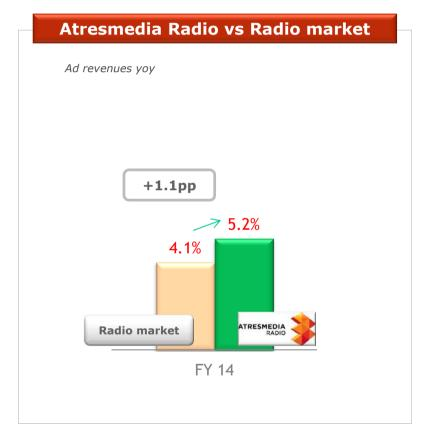
FY 14 Results in € mill: OPEX breakdown

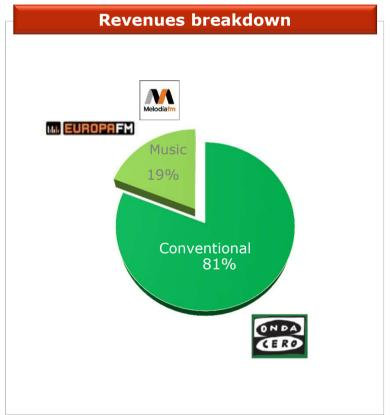
	FY 14	FY 13	YoY
Programming Costs &Others	432.0	433.3	-0.3%
Personnel Costs	68.5	62.2	+10.1%
Other Costs	181.4	181.0	+0.3%
Total OPEX	681.9	676.4	+0.8%

Source: Atresmedia's financial statements

Atresmedia Radio

→ Atresmedia Radio outperformed the market for the 6th consecutive year





Source: Infoadex

Atresmedia Radio

FY 14 Results in € mill: P&L

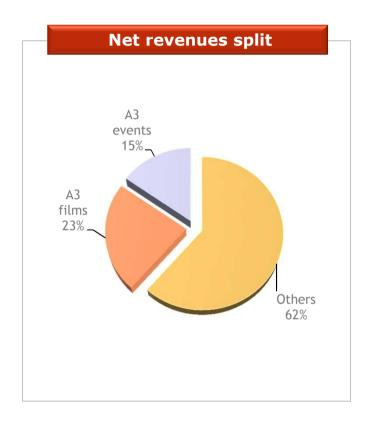
	FY 14	FY 13	YoY
Net Revenues	81.2	80.5	+0.8%
OPEX	63.6	63.6	+0.1%
EBITDA EBITDA Margin	17.6 21.6%	17.0 21.0%	+3.7%
EBIT <i>EBIT Margin</i>	15.8 19.4%	14.3 <i>17.8%</i>	+10.4%

Source: Atresmedia's financial statements

Atresmedia: Others Division

Financials

€ mill	FY 14	FY 13
Net Revenues	16.7	20.7
EBITDA	6.7	11.1



Source: Antena 3's financial statements

Contribution to consolidated group

Mainly represents the business lines: Antena 3 Films, Antena 3 Eventos, Others (Atres Advertising, Internet, Música Aparte,...)

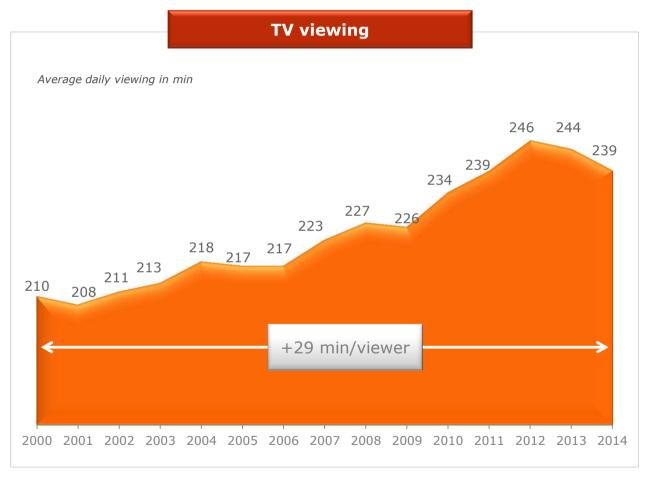
2

FY14 Business Summary



TV viewing

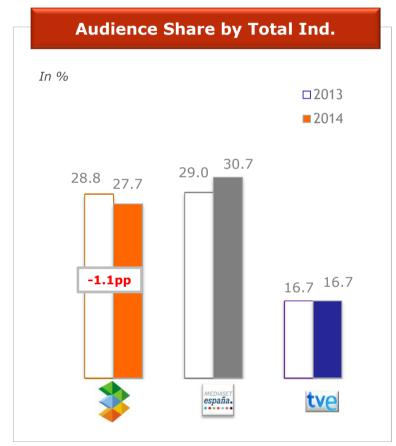
→ TV viewing remains at a very high level despite a 5-min decrease yoy



Source: Kantar Media

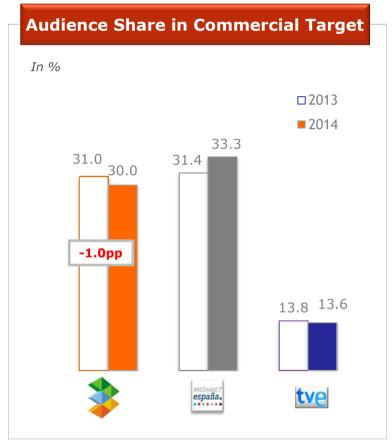
TV audience shares: By groups

→ Audience share just slightly below yoy due to a tough regulatory and competitive environment (three channels less and impact of FIFA and FIBA World Cup audience)



Source: Kantar Media

Audience share 24h; Total Individuals: 4+

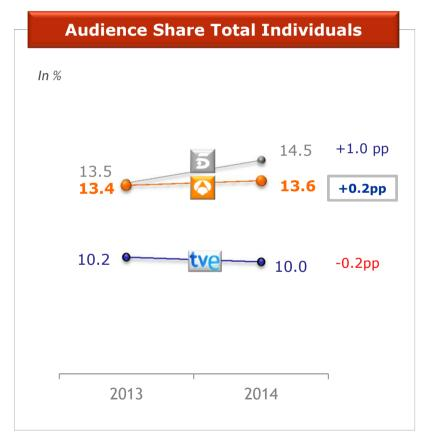


Source: Kantar Media

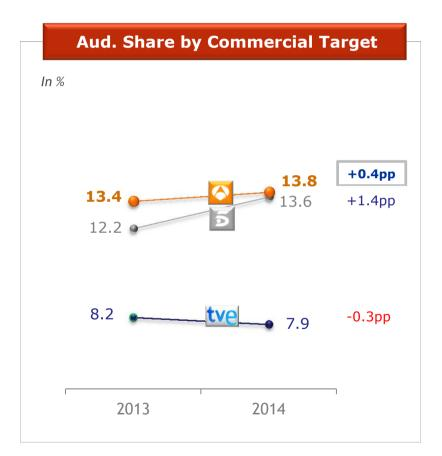
Commercial Target: 16-54 yrs, > 10,000 inhabitants

TV audience shares: Core channels

- → Antena 3 grew yoy both in Total Individuals and Commercial Target
- → Antena 3 led in Commercial Target



Source: Kantar Media
Audience share 24h; Total Individuals: 4+

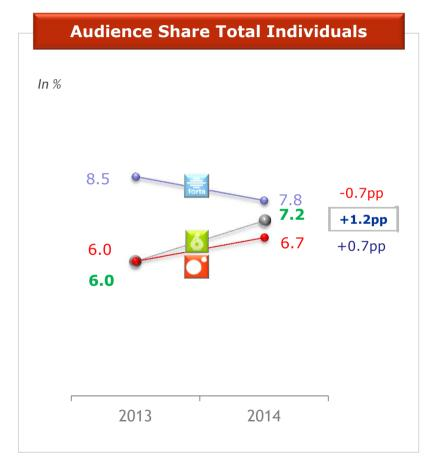


Source: Kantar Media

Commercial Target: 16-54 yrs, > 10,000 inhabitants

TV audience shares: Secondary channels

→ La Sexta: the highest growth in audiences among the secondary channels



Source: Kantar Media

Audience share 24h; Total Individuals: 4+



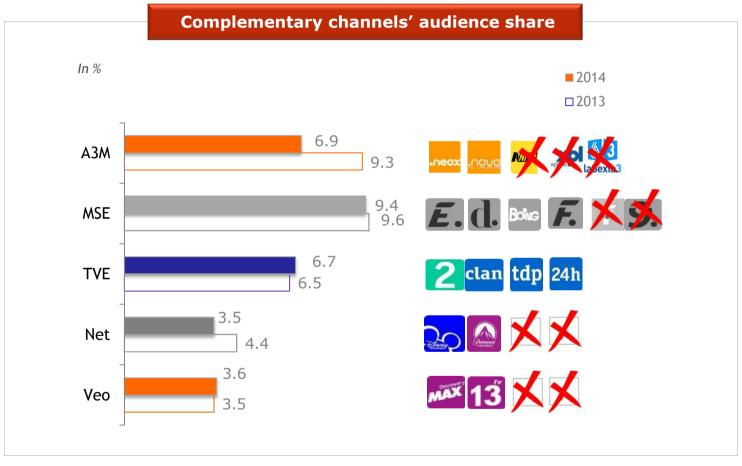
Source: Kantar Media

Commercial Target: 16-54 yrs, > 10,000 inhabitants



TV audience shares

Atresmedia: the most affected by the closure of the complemenary channels

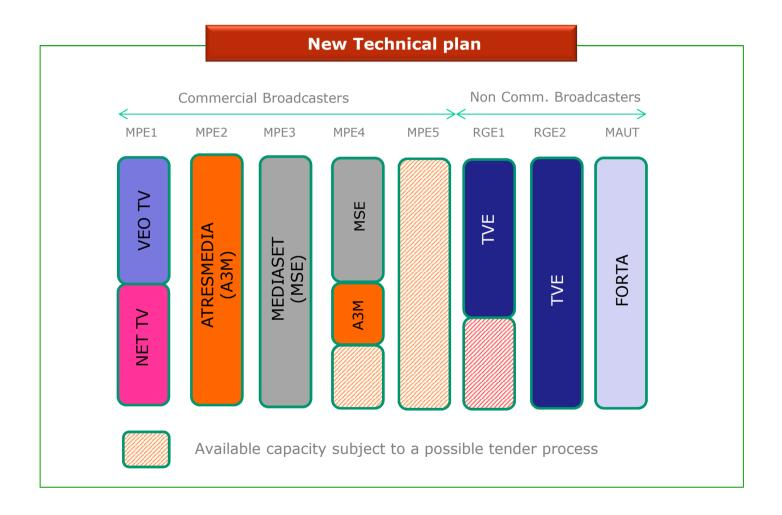


Source: Kantar Media

Audience share 24h; Total Individuals: 4+

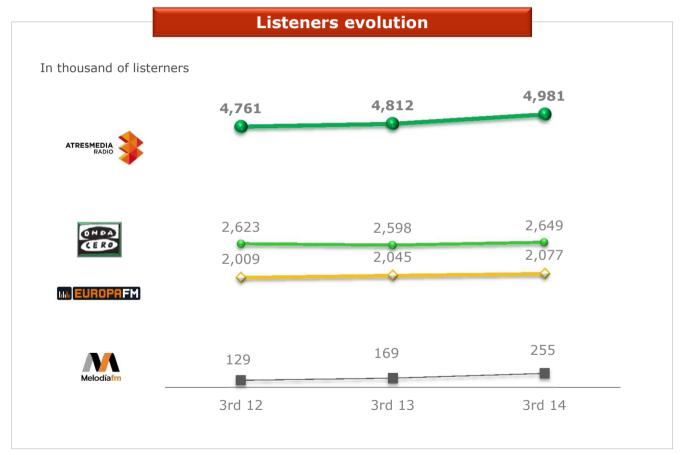
Television Industry: Digital Dividend

→ New DTT technical plan, which defines the FTA offer, approved in sept 14



Atresmedia Radio

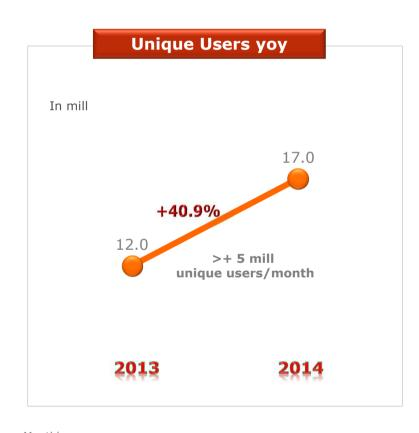
- → Atresmedia Radio, reached 5.0 million listeners
- → Onda Cero & Europa FM steadily grow survey after survey
- → Melodía FM, in its first year after relaunch, grew at a sound pace

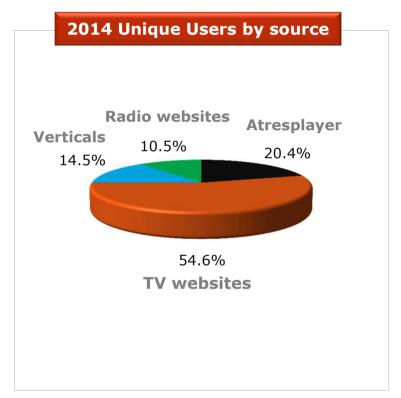


Source: EGM Surveys Monday to Friday (.000) (Moving average). Atresmedia Radio includes Onda Cero, Europa FM and Melodía FM

Atresmedia Digital

- → Monthly unique users increased by 41% up to 17 mill in 2014
- → TV websites & Atresplayer accounted for 75% of unique users traffic

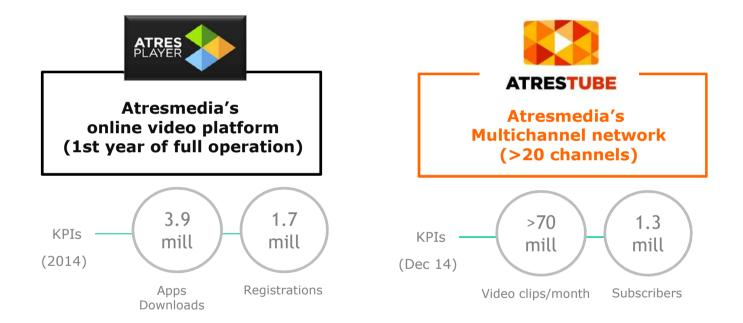




Monthly average
Source: Adobe Analytics

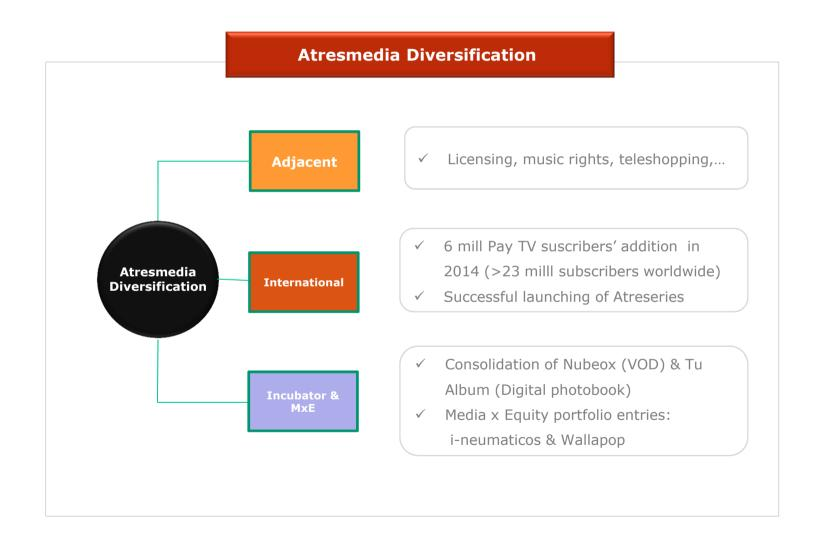
Atresmedia Digital

- → Atresplayer reached almost 4 mill downloads one year after its inception
- → Excellent performance of Atrestube, our multichannel network



Atresmedia Diversification

→ Atresmedia Diversification took off in 2014



Atresmedia Cinema

- → La isla mínima, an Atresmedia's film, awarded as the best spanish film in 2014
- → Atresmedia's films gathered near 30% of spanish films' box offices revenues

Atresmedia Cinema's films in 2014





















FY 14 Results 32

Back up



Atresmedia

Q4 14 Results in € mill: P&L

	Q4 14	Q4 13	YoY
Net Revenues	257.0	248.6	+3.4%
OPEX	213.6	213.9	-0.1%
EBITDA	43.3	34.7	+24.9%
EBITDA Margin	16.9%	14.0%	
EBIT	39.2	30.5	+28.7%
EBIT Margin	15.3%	12.2%	
Net profit	-0.4	17.8	n/a
Net profit Margin	n/a	7.2%	
Adjusted Net profit	34.1	17.8	+91.6%
Net profit Margin	13.3%	7.2%	

Source: Atresmedia's financial statements

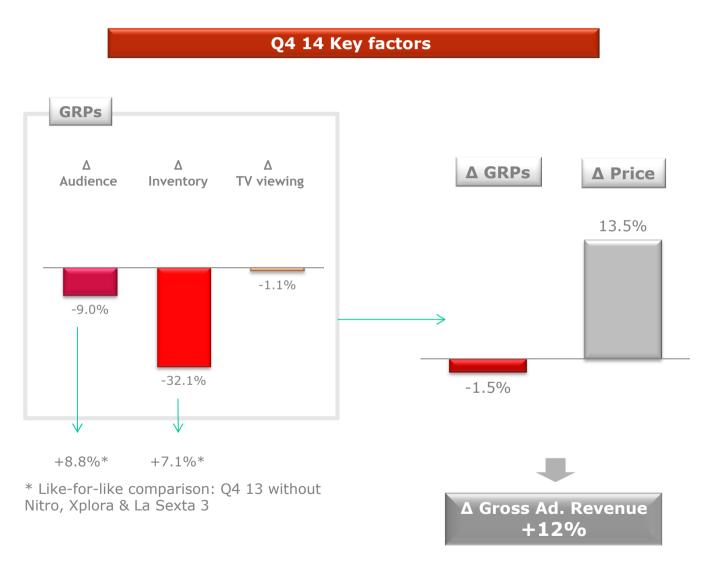
Atresmedia Television

Q4 14 Results in € mill: P&L

	Q4 14	Q4 13	YoY
Total Net Revenues	230.8	216.3	+6.7%
OPEX	197.3	198.0	-0.3%
EBITDA EBITDA Margin	33.5 14.5%	18.3 8.4%	+83.2%
EBIT EBIT Margin	30.0 13.0%	14.8 6.8%	102.6%

Source: Atresmedia`s financial statements

Atresmedia Television: Ad revenues breakdown in Q4 14



Source: Infoadex & Atresmedia's internal estimates



Atresmedia Radio

Q4 14 Results in € mill: P&L

	Q4 14	Q4 13	YoY
Net Revenues	21.6	24.4	-11.3%
OPEX	13.1	16.8	-21.9%
EBITDA EBITDA Margin	8.5 39.5%	7.6 31.2%	+12.1%
EBIT <i>EBIT Margin</i>	8.1 37.6%	7.0 28.7%	+16.1%

Source: Atresmedia's financial statements

Additional information

Investor Relations Department

Phone: +34 91 623 46 14 E-mail: ir@atresmedia.com

Web: www.atresmediacorporacion.com

Legal Notice

The information contained in this presentation has not been independently verified and is, in any case, subject to negotiation, changes and modifications.

None of the Company, its shareholders or any of their respective affiliates shall be liable for the accuracy or completeness of the information or statements included in this presentation, and in no event may its content be construed as any type of explicit or implicit representation or warranty made by the Company, its shareholders or any other such person. Likewise, none of the Company, its shareholders or any of their respective affiliates shall be liable in any respect whatsoever (whether in negligence or otherwise) for any loss or damage that may arise from the use of this presentation or of any content therein or otherwise arising in connection with the information contained in this presentation. You may not copy or distribute this presentation to any person.

The Company does not undertake to publish any possible modifications or revisions of the information, data or statements contained herein should there be any change in the strategy or intentions of the Company, or occurrence of unforeseeable facts or events that affect the Company's strategy or intentions.

This presentation may contain forward-looking statements with respect to the business, investments, financial condition, results of operations, dividends, strategy, plans and objectives of the Company. By their nature, forward-looking statements involve risk and uncertainty because they reflect the Company's current expectations and assumptions as to future events and circumstances that may not prove accurate. A number of factors, including political, economic and regulatory developments in Spain and the European Union, could cause actual results and developments to differ materially from those expressed or implied in any forward-looking statements contained herein.

The information contained in this presentation does not constitute an offer or invitation to purchase or subscribe for any ordinary shares, and neither it nor any part of it shall form the basis of or be relied upon in connection with any contract or commitment whatsoever.