

Madrid, 16 de noviembre de 2016

#### COMISIÓN NACIONAL DEL MERCADO DE VALORES

De acuerdo con lo previsto en las disposiciones vigentes, MAPFRE remite la documentación que se proporcionará durante la reunión con analistas e inversores que tendrá lugar hoy en Madrid a partir de las 9:00 horas en el seno del *Investor Day*.

Ángel L. Dávila Bermejo Secretario General

# MAPFRE INVESTORDAY 2016

## Disclaimer



This document is purely informative. Its content does not constitute, nor can it be interpreted as, an offer or an invitation to sell, exchange or buy, and it is not binding on the issuer in any way. The information about the plans of the Company, its evolution, its results and its dividends represents a simple forecast whose formulation does not represent a guarantee with respect to the future performance of the Company or the achievement of its targets or estimated results. The recipients of this information must be aware that the preparation of these forecasts is based on assumptions and estimates, which are subject to a high degree of uncertainty, and that, due to multiple factors, future results may differ materially from expected results. Among such factors, the following are worth highlighting: the development of the insurance market and the general economic situation of those countries where the Group operates; circumstances which may affect the competitiveness of insurance products and services; changes in the basis of calculation of mortality and morbidity tables which may affect the insurance activities of the Life and Health segments; frequency and severity of claims covered; effectiveness of the Groups reinsurance policies and fluctuations in the cost and availability of covers offered by third party reinsurers; changes in the legal environment; adverse legal actions; changes in monetary policy; variations in interest rates and exchange rates; fluctuations in liquidity and the value and profitability of assets which make up the investment portfolio; restrictions in the access to third party financing.

MAPFRE S.A. does not undertake to update or revise periodically the content of this document.

Certain numerical figures included in the Investor Presentation have been rounded. Therefore, discrepancies in tables between totals and the sums of the amounts listed may occur due to such rounding.

### AGENDA



<b>00</b> OPENING REMARKS	Mr. TEJERA + Mr. MATA
<b>01</b> SPAIN	Mr. INCHAUSTI
<b>02</b> LATAM + BRAZIL	Mr. BAUSELA + Mr. TONETO
<b>03</b> INTERNATIONAL + USA	Mr. TAMAYO + Mr. CASTELO
<b>04</b> MAPFRE RE	Mr. PÉREZ DE LEMA
<b>05</b> INVESTMENTS	Mr. JIMÉNEZ
<b>06</b> CAPITAL MANAGEMENT & STRATEGY	Mr. TEJERA + Mr. MATA
07 CLOSING REMARKS	Mr. HUERTAS



🐵 MAPFRE

# **01 SPAIN** José Manuel Inchausti

Profitable growth leveraging the momentum of the economic recovery



Leveraging the momentum of the economic recovery

#### **1A** OVERVIEW

#### BUSINESS PROFILE + HISTORICAL PERFORMANCE + MARKET CONTEXT

#### **1B** TOPICS FOR DISCUSSION

Profitable Growth Strategy

Digital Business and Digital Transformation

The Future of the Bancassurance Model

Competing in the Current Low-interest rate Environment

#### Business Profile The leading player in the Spanish insurance market

MAPFRE is the benchmark insurance company in Spain with an overall market share of 11.3%



Leading market shares in a number of business segments: Non-Life 15.0% (#1) / Motor 20.4% (#1) / Multiperil 18.1% (#1)

Distribution model based on a unique tied agency network of almost 3,000 direct branches, in addition to bancassurance agreements which give us access to approximately 4,000 banking branches with exclusivity agreements, and 4,500 branches with distribution agreements MAPFRE ESPAÑA is the holding company for Non-Life operations and is the result of the merger of various companies [MAPFRE FAMILIAR, MAPFRE EMPRESAS, VERTI, BANKINTER SEGUROS GENERALES, and MAPFRE SEGUROS GERAIS]. The merger has produced synergies that will lead to lower internal costs.

MAPFRE VIDA is the holding company for the Life assurance operations in Spain, and includes bancassurance agreements with **Bankia**, **Bankinter and CCM**.

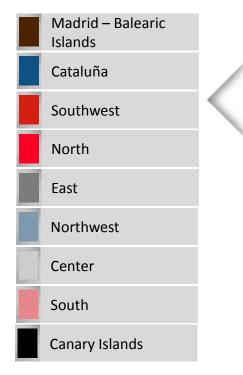
#### Leveraging the momentum of the economic recovery

#### Business Profile Leading distribution footprint

- Tied and own branches: 2,961
- Exclusive Agents: 9,900
- Brokers: 3,775
- Providers: + 37,000
- Branches with exclusivity agreements (BANKIA, BANKINTER, CCM): 4,000
- Branches with distribution 34 agreements: 4,500

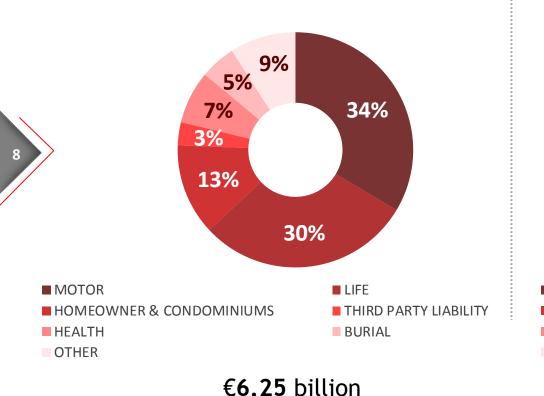


#### Regional General Management

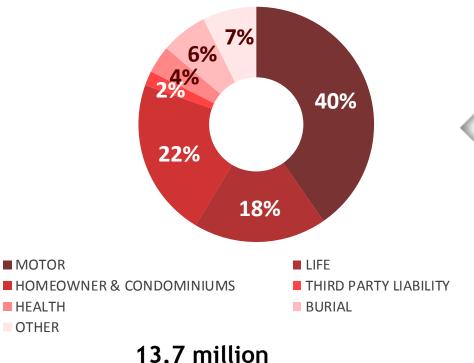


#### Leveraging the momentum of the economic recovery

#### Business Profile Product mix [2015]\*



#### Number of policyholders [2015]



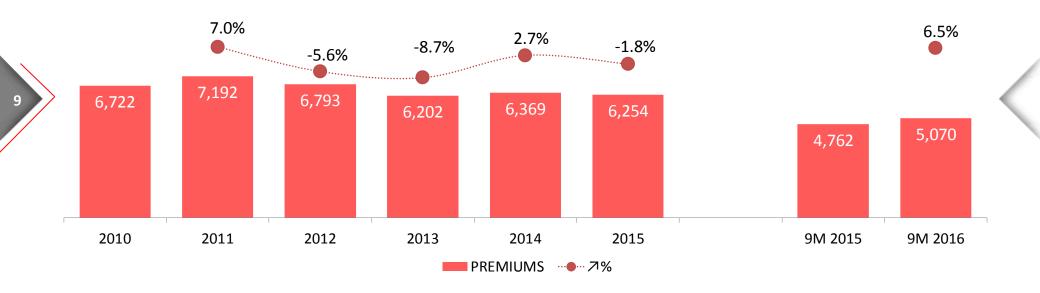
// spain > overview

MAPFRE

**01** SPAIN

Leveraging the momentum of the economic recovery

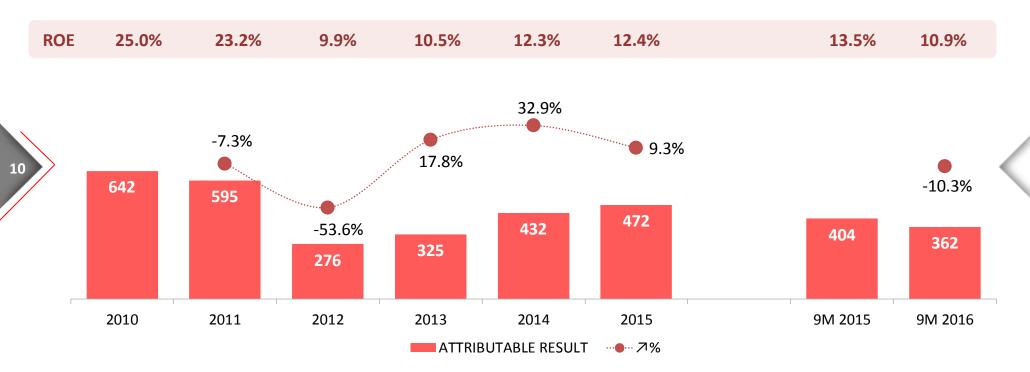
Historical Performance Premium Evolution > Life + Non-Life



- Restructuring of loss-making portfolios
- Growth in Life-Savings, retail Motor, and Health
- CatalunyaCaixa exit in 2015



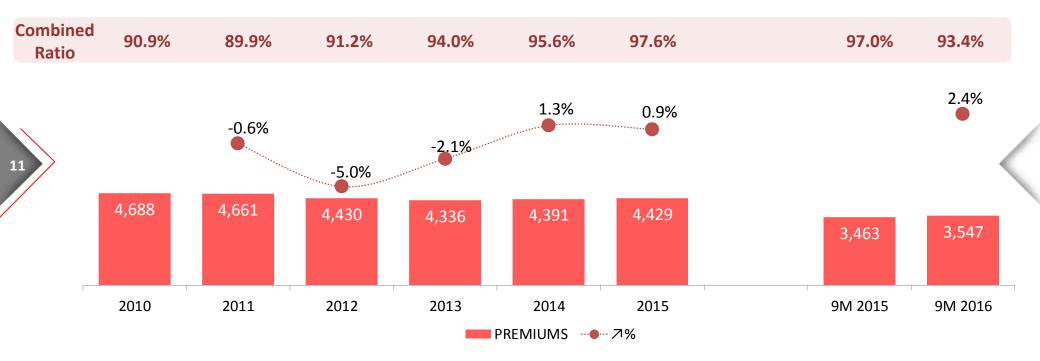
Historical Performance Attributable Results + ROE



- Premium growth
- Improved technical management
- Reduced expenses



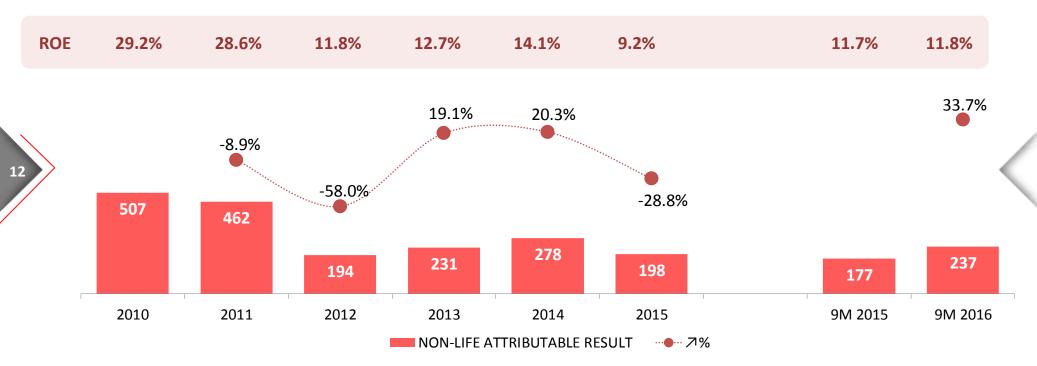
Historical Performance Non-Life > Premiums + Combined Ratio



- Premium growth, especially in Health and retail Motor
- Improved combined ratio in Motor and Homeowners
- Soft market in Motor



Historical Performance Non-Life > Attributable results + ROE

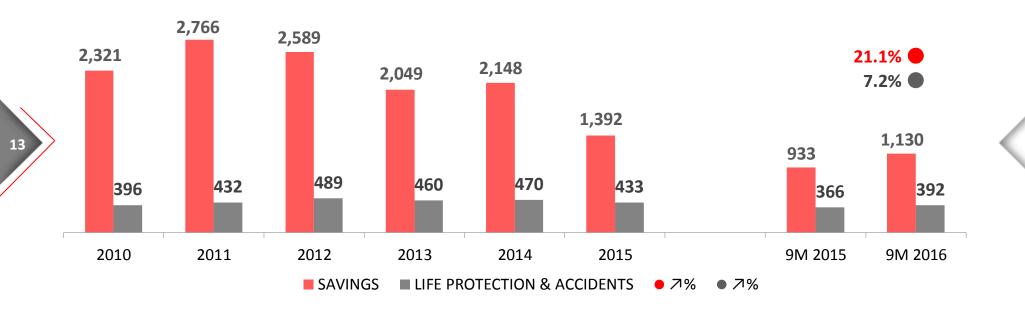


- Improved technical results
- Restructuring of loss-making businesses
- Emphasis on expense reduction and control

01 SPAIN

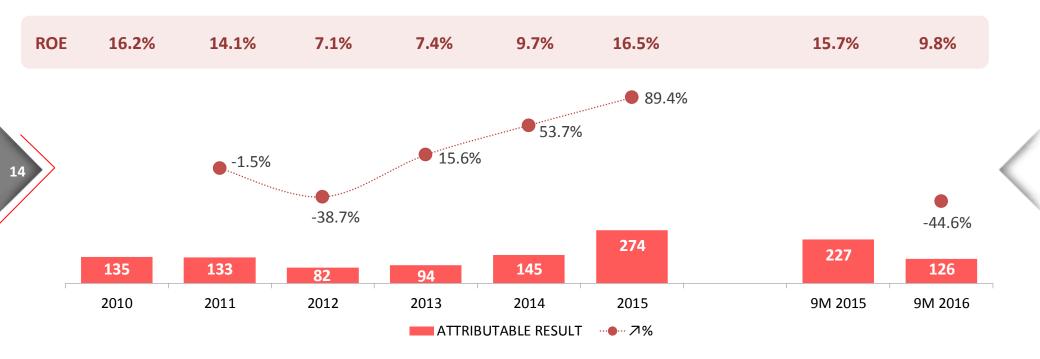
#### Leveraging the momentum of the economic recovery

#### Historical Performance Life > Premiums



- Agent channel growth (in Life Savings)
- Positive evolution of risk in bancassurance
- Beginning of Bankinter Life operations in Portugal
- CatalunyaCaixa exit

Historical Performance Life > Attributable results + ROE

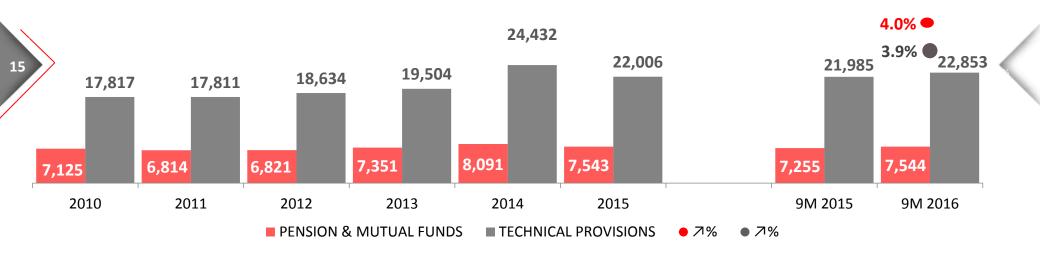


- Improved financial technical margin
- Restructuring of Protection products
- Gains from the sale of CatalunyaCaixa businesses (€ 133.9 mn)
- Difficulties selling Life Savings in current rate environment

**01** SPAIN

Leveraging the momentum of the economic recovery

Historical Performance Life > Managed Savings



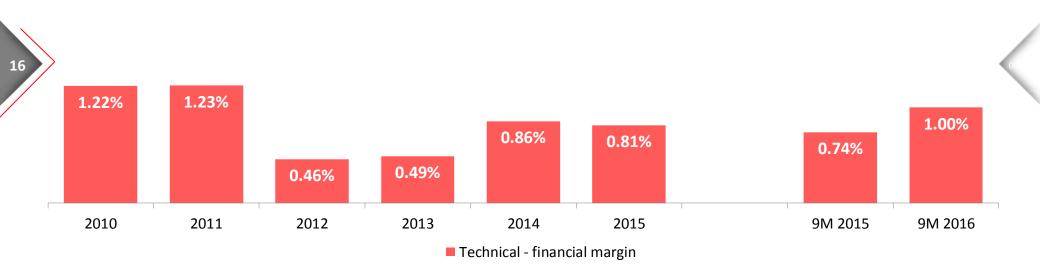
- Bankinter Portugal contributed over €1 billion in managed savings as at September 2016
- Sale of CatalunyaCaixa businesses in 2015



01 SPAIN

Leveraging the momentum of the economic recovery

Historical Performance Life > Technical and Financial Margin\*



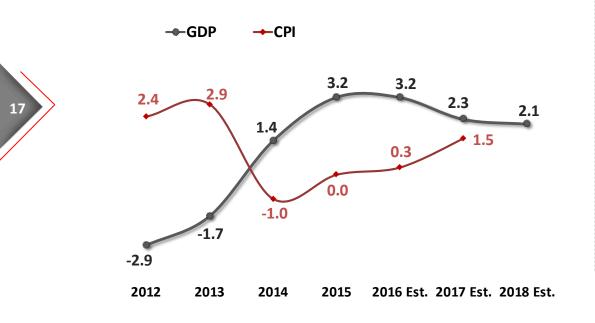
- Restructuring of loss-making businesses
- Emphasis on expense reduction and control

(\*) Technical and financial results / Average technical provisions

// SPAIN > OVERVIEW

**01** SPAIN

Market Context Highly competitive market



- Improved economic indicators
- Increase in car registrations and motor pool
- Price evolution in Non-Life,
   related to increase in frequency
   in Motor
- Low-interest rate environment damages the profitability of Savings products

Leveraging the momentum of the economic recovery

#### **1A** OVERVIEW

#### BUSINESS PROFILE + HISTORICAL PERFORMANCE + MARKET CONTEXT

#### **1B** TOPICS FOR DISCUSSION

Profitable Growth Strategy

Digital Business and Digital Transformation

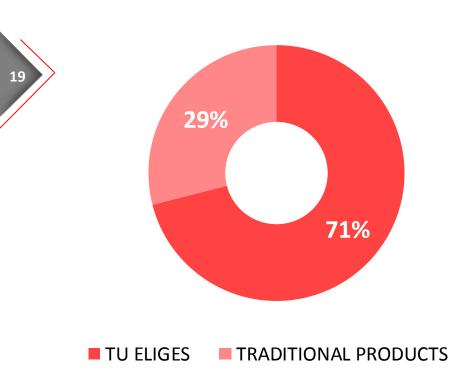
The Future of the Bancassurance Model

Competing in the Current Low-interest rate Environment

Leveraging the momentum of the economic recovery

Profitable growth strategy: Reaching our goal of an average CoR <96% for 2016 - 2018

Above market growth, without losing the focus on profitability . . .



PAIN > TOPICS FOR DISCUSSION

#### New Production MOTOR policies

"TU ELIGES"

- Successful launch of "Tu Eliges", a tailor-made Motor product
- Sustainable pricing and technical foundation
- Profitability in line with traditional products
- To be launched in Homeowners in 2017

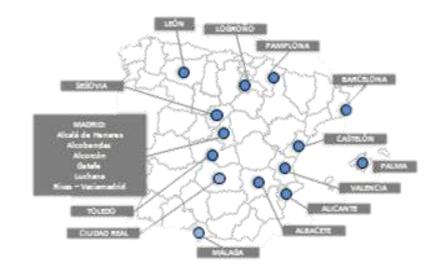
20

Leveraging the momentum of the economic recovery

Profitable growth strategy: Reaching our goal of an average CoR <96% for 2016 - 2018

... while fostering client loyalty ...

Development of service centers



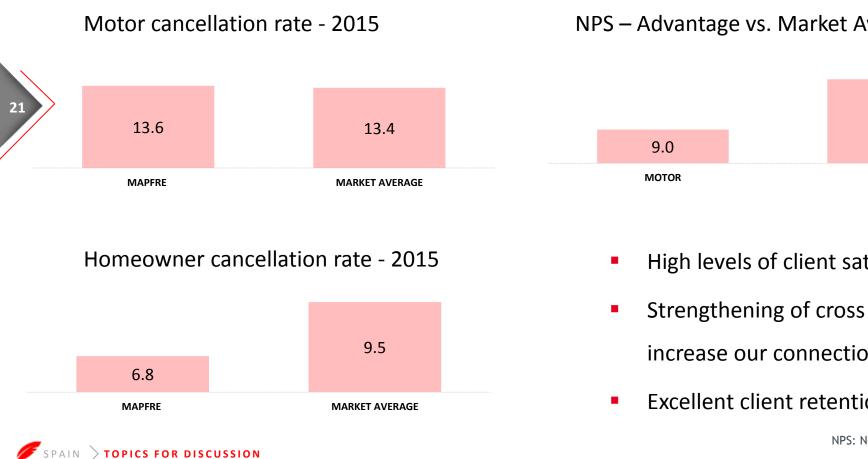
- Nº service centers: 20
- Nº services (Sept. 2016): 25,014 (+46.7%)
- Average cost: 12.4% lower than the cost of the same repairs in other centers in the same area
- Policy cancellation: 8.9 p.p. lower than global rate

F SPAIN > TOPICS FOR DISCUSSION

Leveraging the momentum of the economic recovery

Profitable growth strategy: Reaching our goal of an average CoR < 96% for 2016 - 2018

... which can be seen in our excellent client retention levels and our NPS advantage vs. peers



NPS – Advantage vs. Market Average

- High levels of client satisfaction
- Strengthening of cross sales to increase our connection with clients
- Excellent client retention levels

15.0

HEALTH

Leveraging the momentum of the economic recovery

Profitable growth strategy: Reaching our goal of an average CoR <96% for 2016 - 2018

- Improved Technical Management
  - Motor: Cost reduction for property damage

6.5% reduction in average claims cost

- Homeowner: Restructuring lossmaking coverages and channels
- Health: Better provider relationships



Leveraging the momentum of the economic recovery

Profitable growth strategy: Reaching our goal of an average CoR <96% for 2016 - 2018

- Project 80/20\*:
  - Strict monitoring and control of less profitable business segments
  - Restructuring loss-making policies (Fleets, Professional Third Party Liability and Group Accident)

170 million € cancelled ≈1 p.p. improvement in Combined Ratio

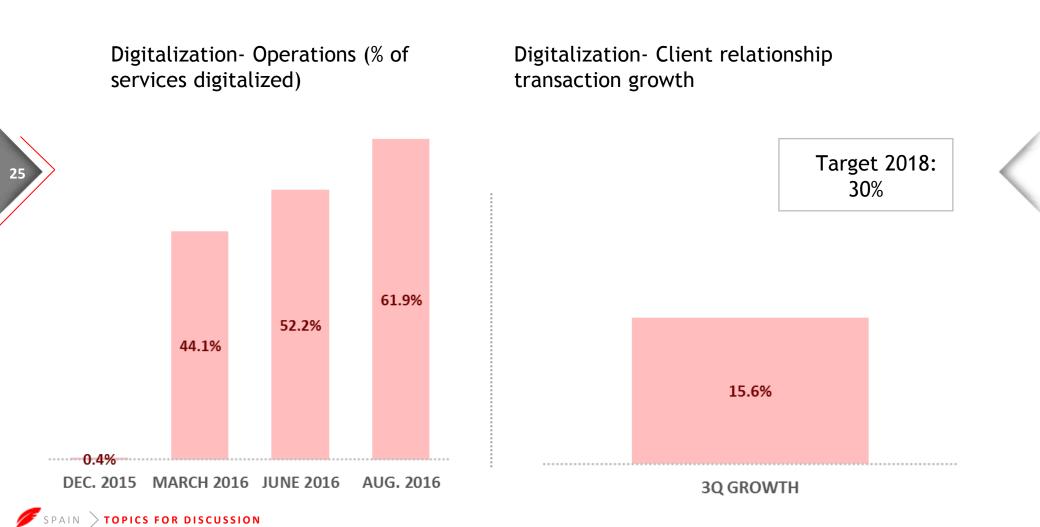
Leveraging the momentum of the economic recovery

Profitable growth strategy: Reaching our goal of an average CoR <96% for 2016 - 2018

- Baremo
  - Impact in line with initial forecasts and tariff increases
  - Conservative approach due to its recent implementation (1<sup>st</sup> January 2016) and settlements of the long tail claims
  - Revaluate this impact at year end and reassess current reserving levels, in line with prudent standards
  - Further tariff increases subject to development of costs
  - Helpful tool, greater predictability of claims costs and fairer treatment of accident victims

24

Digital Business and Digital Transformation



Digital Business and Digital Transformation

#### VERTI

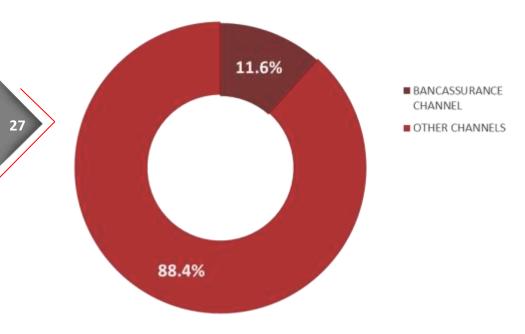
- Improved technical results, thanks to:
  - Cost reduction
  - Improvements in the underwriting process
  - Increased synergies with MAPFRE
- Laboratory of ideas for MAPFRE to test and develop its digital model and to externalize the brand to other countries



#### 01 SPAIN

#### Leveraging the momentum of the economic recovery

#### The Future of the Bancassurance Model - Spain



- Bancassurance business weight in MAPFRE reach 11.6%
- Banking entities need to push the insurance business in their networks, to complement the reduced margins in traditional banking products
- No competition but complementarity in Protection and Savings Life products

Data as at September 30<sup>th</sup>, 2016

#### 01 SPAIN

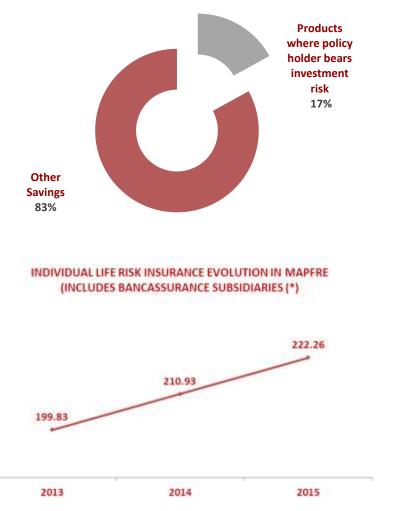
#### Leveraging the momentum of the economic recovery

Competing in the Current Low-interest rate Environment

- New product offering focused on:
  - Unit Linked/ Investment & Mutual funds
  - Lower capital charges
  - Life Protection with higher margins
- Increase our commercial network's specialization and financial advisory capabilities
- Always high standards of Asset & Liability Management
  - ✓ In-force

SPAIN > TOPICS FOR DISCUSSION

New business production



28

#### 01 SPAIN

#### Leveraging the momentum of the economic recovery

#### SPAIN: Conclusions

- Economic recovery feeding through into the Spanish domestic operations; MAPFRE should continue to benefit
- Our increasing profitability has been achieved, despite the challenges of regulatory changes (new Baremo) and declining interest rates
- Restructuring of the operations and improved technical management are bearing fruits and should continue to do so going forward
- Our approach to disciplined underwriting is a fundamental core competence which will continue to differentiate us
- The digital business and transformation is driving our business strategy with good progress achieved so far

Spanish operations are a key core unit of the Group and will continue to generate relevant dividends for MAPFRE



30

## **O2** LATAM+ BRASIL Aristóbulo Bausela Wilson Toneto

**Profitable growth** in a difficult market environment

#### **2A** LATAM - OVERVIEW

Market Context + Business Profile + Historical Performance

#### **2B** TOPICS FOR DISCUSSION

BRAZIL – Overview + Market Outlook + MAPFRE BRASIL performance and outlook

Countries with outstanding performance

Countries with improving performance

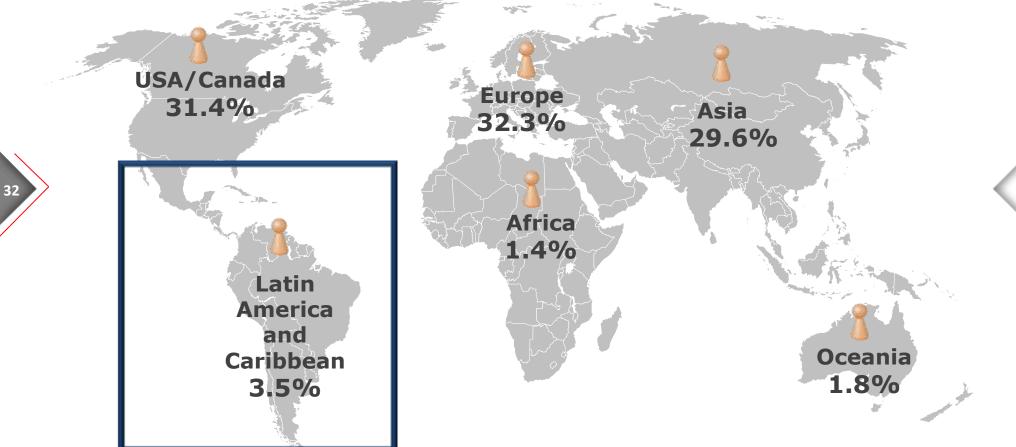
#### Strategic Plan 2016-2018

#### **02** LATAM + BRAZIL

#### Profitable growth in a difficult market environment

#### Market context





Latin America and Caribbean = \$158.15 billion = €140.05 billion

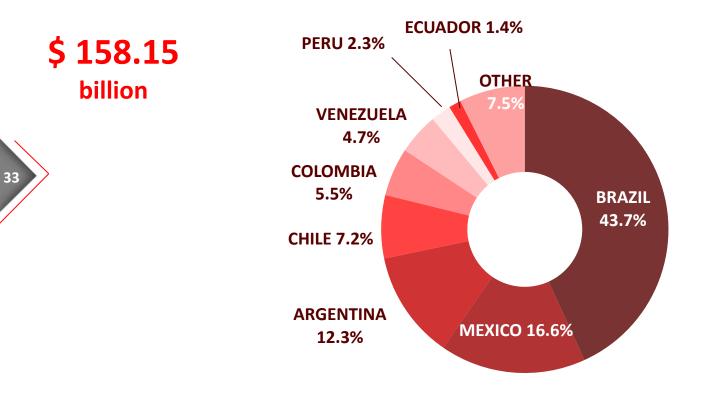
Source: SIGMA report. World Insurance 2015

FLATAM + BRAZIL > OVERVIEW

#### 02 LATAM + BRAZIL

#### Profitable growth in a difficult market environment

Market distribution by country - premiums



- 94% of business is concentrated in 8 countries
- Brazil, Mexico, Argentina and Chile contribute nearly 80% of premiums

Source: SIGMA report. World Insurance 2015

#### LATIN AMERICA

#### Insurance Group Ranking 2015

#### NON-LIFE

OVERALL

34	Ranking	Groups	Country	Market share 2015	Ranking	Groups	Country	Market share 2015	_
	1	MAPFRE	Spain	8.2	1		Brazil	7.1	
	-		opani	U.L	2		Brazil	6.8	
	2		Brazil	3.9					
	3		USA	3.5	3	MAPFRE	Spain	6.4	
	4		Colombia	3.2	4		Brazil	4.0	
	5		Switzerland	3.1	5		Switzerland	3.8	
	6		Puerto Rico	3.1	6		USA	3.3	
	7		USA	2.5	7		Colombia	3.0	
_									

SOURCE: MAPFRE Economic Research (with information from regional supervisory bodies )

#### MAPFRE

#### **02** LATAM + BRAZIL

#### **Profitable growth** in a difficult market environment

MAPFRE IN LATAM MILESTONES




1984	COLOMBIA	
1986	ARGENTINA, PARAGUAY AND CHILE	
1989	MEXICO	
1992	BRAZIL	
1994	URUGUAY	
1997	VENEZUELA AND PERU	
1999	EL SALVADOR	
2005	Leader in LATAM NON-LIFE	
2007	DOMINICAN REPUBLIC	
2008	ECUADOR	
2009	JV with GRUPO MUNDIAL	
2010	JV with BANCO DO BRASIL	
2012	Leader in CENTRAL AMERICA	
2013	LATAM Regional Area	

35

// LATAM + BRAZIL > OVERVIEW

# Profitable growth in a difficult market environment



# THREATS

- Falling oil prices and other commodities
- Currency devaluations
- Inflationary environments
- Drop in foreign investment
- State intervention

## **OPPORTUNITIES**

- Key region for the present and future of the world
- Economic development potential in the whole region
- Growth of middle class
- Private sector growth
- Controllable risk with knowledge of the markets
- MAPFRE has a solid strategic position in the whole region



37

02 LATAM + BRAZIL

Profitable growth in a difficult market environment

The potential for insurance growth is particularly clear in Latin America

	Premiums as a % of GDP	Growth forecast 2016-2018
ARGENTINA	3.45%	<b>37.1% - 37.4%</b> <sup>(1)</sup>
CENTRAL AMERICA	1.76%	7.6% - 8.8%
CHILE	4.71%	6.3% - 7.9%
COLOMBIA	2.66%	9% - 10%
MEXICO	2.14%	7.1% - 7.8%
PERU	1.95%	10.9% - 12.3%
BRAZIL	3.90%	6.3%-7.3%

Information to December 31, 2015. SOURCE: MAPFRE Economic Research

1) Affected by the country's high inflation

// LATAM + BRAZIL > OVERVIEW

# Profitable growth in a difficult market environment

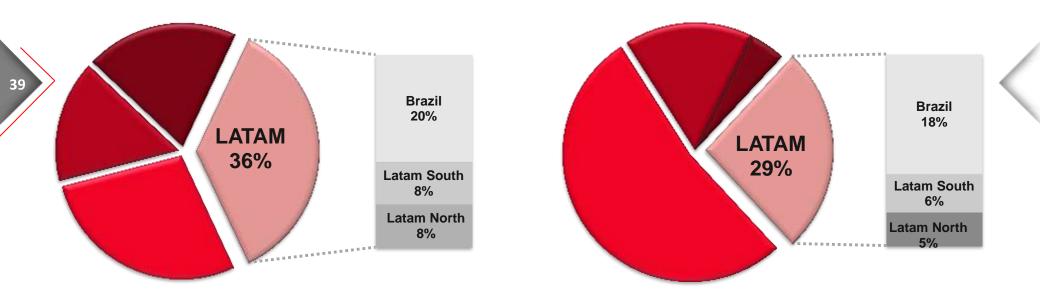
# LATAM TERRITORIAL AREA 2015



Profitable growth in a difficult market environment

# Premiums by Regional Area

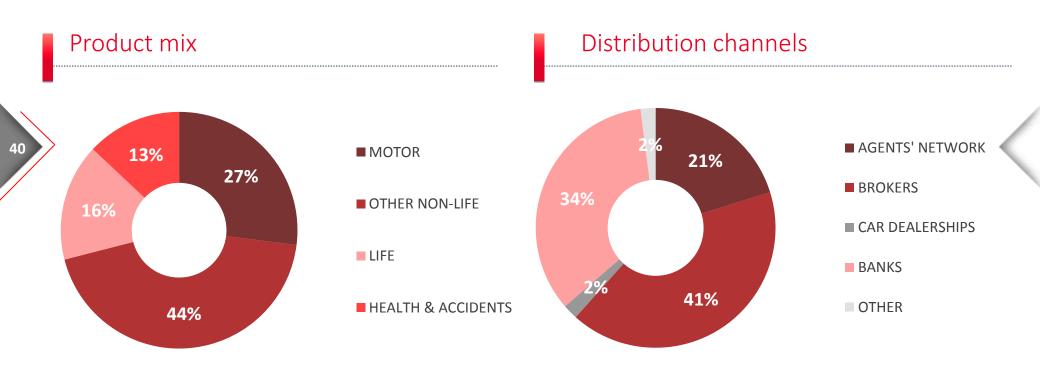
# Attributable result



Data as of December 31, 2015.

Profitable growth in a difficult market environment

Highly diversified business, underpinned by a solid distribution strategy

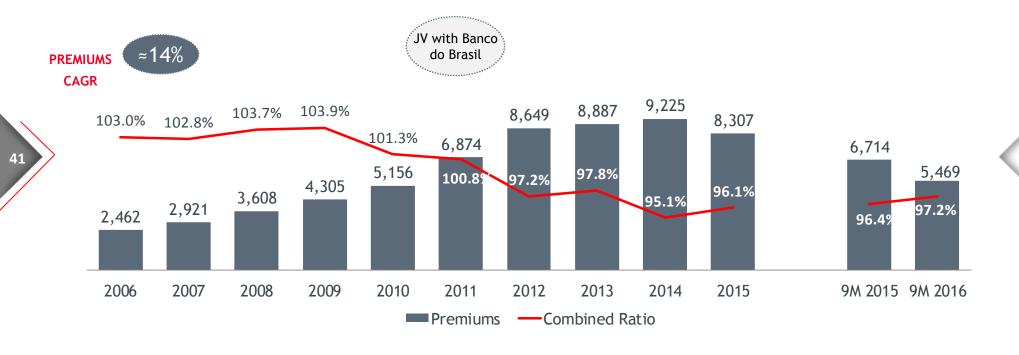


Data as of December 31, 2015.

// LATAM + BRAZIL > OVERVIEW

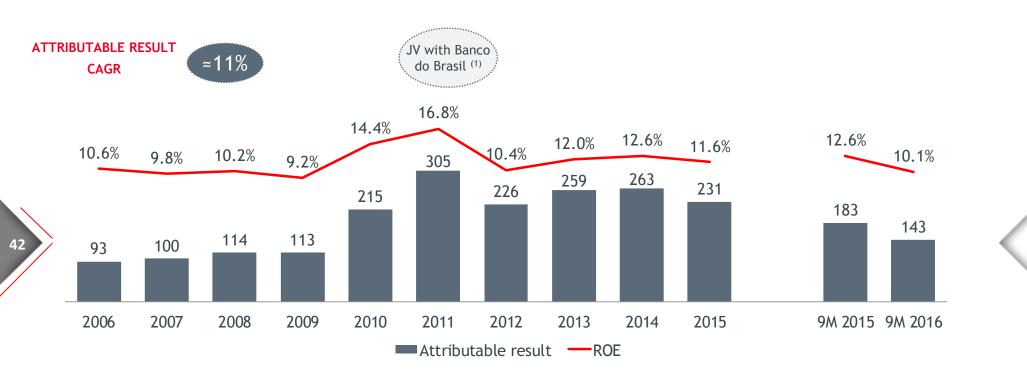
## **Profitable growth** in a difficult market environment

Premium growth and positive evolution of combined ratio, which was reduced below 100% in 2012



 Impact of currency volatility, especially the Brazilian real, the Venezuelan bolivar, the Argentinean peso and the Colombian peso

# Profitable growth in a difficult market environment



- JV with Banco do Brasil: positive effect on attributable result and ROE
- Impact of currency volatility, especially the Brazilian real, the Venezuelan bolivar, the Argentinean peso and the Colombian peso
- Greater contribution of financial investments

1) Includes extraordinary earnings from Nossa Caixa's contribution

# **2A** LATAM - OVERVIEW

Market Context + Business Profile + Historical Performance

# **2B** TOPICS FOR DISCUSSION

BRAZIL – Overview + Market Outlook + MAPFRE BRASIL performance and outlook

Countries with outstanding performance

Countries with improving performance

# Strategic Plan 2016-2018

# Profitable growth in a difficult market environment

The contribution from Brazil has played a decisive role in MAPFRE becoming the top multinational insurance group in Latin America today

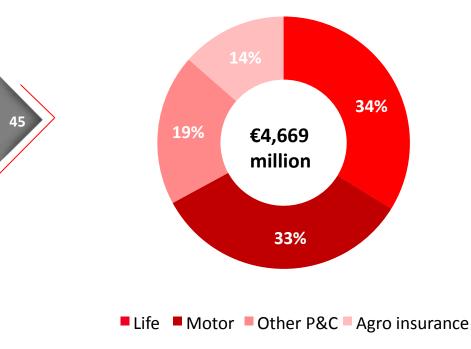
- Business in Brazil represents 20 per cent of the Group's world premiums and 45 per cent of the Gross Result, as well as over half of MAPFRE's insurance business in Latin America
- The Joint Venture with Banco do Brasil, which is now in its fifth year, plays a critical role in MAPFRE's business development strategy in the region
- A significant proportion of the population has joined the ranks of the middle class in the past 15 years, increasingly demanding more insurance products, thereby ensuring a growth margin that exceeds that of the economy itself
- MAPFRE and Banco do Brasil have a position of market leader in Brazil: 1<sup>st</sup> in Total Insurance (excluding Savings), 2<sup>nd</sup> in Motor, 2<sup>nd</sup> in Life-Protection, 1<sup>st</sup> in Agricultural and 1<sup>st</sup> in Other P&C

// LATAM + BRAZIL > TOPICS FOR DISCUSSION

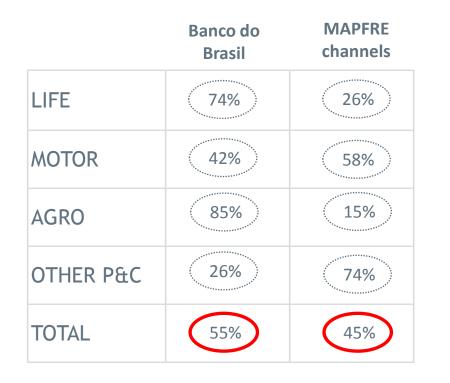
# Profitable growth in a difficult market environment

#### Business profile - Brazil

#### Product mix



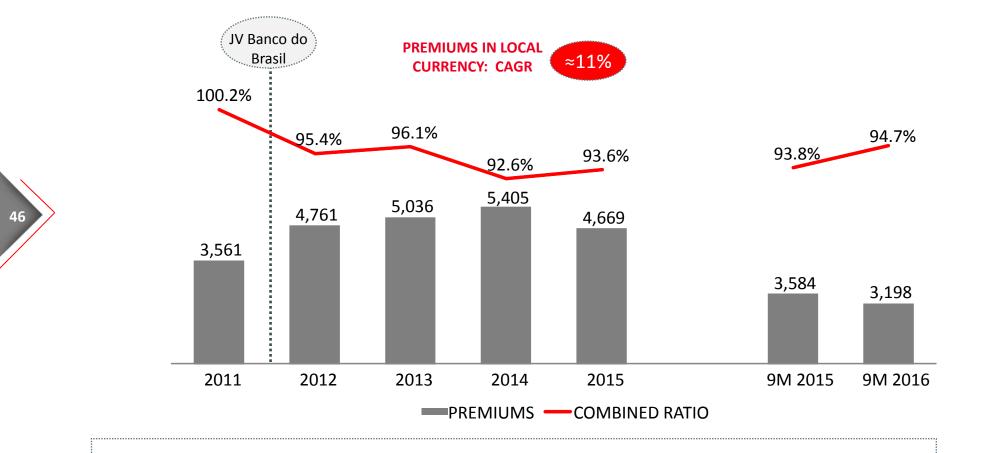
#### **Distribution channels**



Gross written premiums. Data as of December 31, 2015.

## **Profitable growth** in a difficult market environment

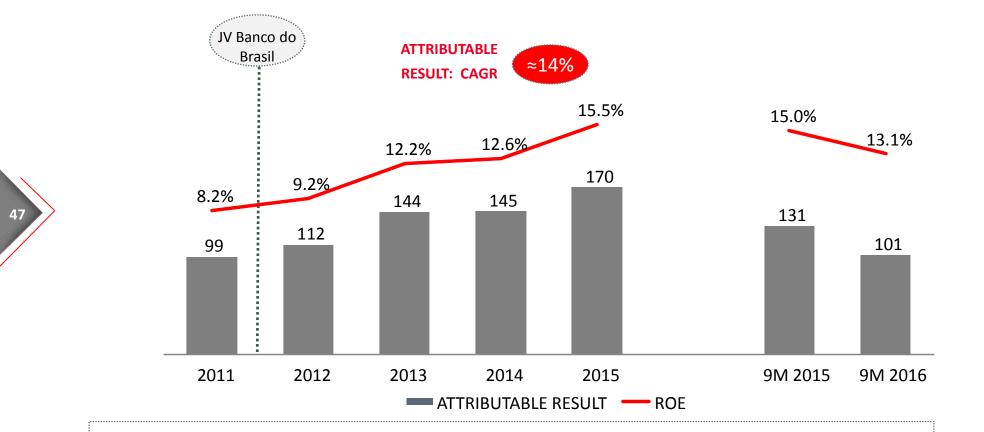
## Brazil: growth of premiums in local currency and excellent level of combined ratio



- JV with Banco do Brasil: positive effect on Premiums and Combined Ratio
- Impact of currency volatility
- Effect of higher claims in Motor in 2016

# Profitable growth in a difficult market environment

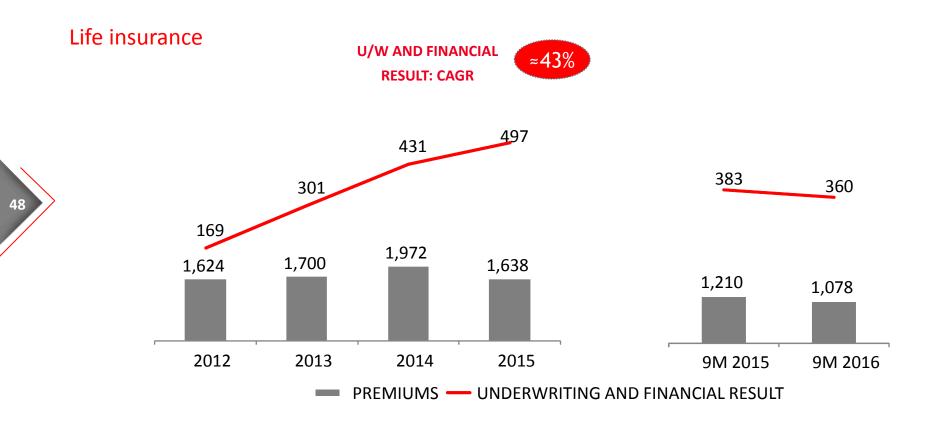
#### Brazil: solid track record of profitability



- JV with Banco do Brasil: positive effect on Attributable result and level of ROE
- Impact of currency volatility
- Increasing contribution from financial income
- Increase in tax rate from 40% to 45%

# Profitable growth in a difficult market environment

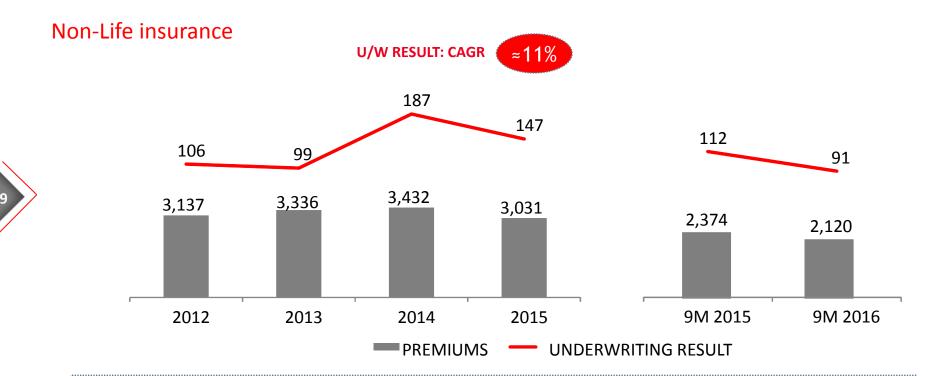
## Brazil: breakdown of underwriting result



- New products linked to credit with high profitability
- Reduction of volume of credit and exchange rate didn't affect results

# Profitable growth in a difficult market environment

## Brazil: breakdown of technical result



- Positive evolution of the underwriting result, with the Non-Life combined ratio around 2 p.p. better than the main competitors, according to SUSEP information <sup>(1)</sup>
- Impact from Agricultural insurance in 2015, due to the delay in Government subsidies
- Higher claims ratio in Motor (theft) and Agricultural (weather conditions) in 2016

1) Peer group MAPFRE BB SH2. SUSEP August 2016

# Profitable growth in a difficult market environment

#### Market context - Brazil

- Weakness of Brazil's GDP was confirmed in 2015 with a fall of 3.8%. IMF expects a GDP decrease of 3.3% in 2016 and 0.5% growth for 2017
- Low levels of insurance penetration and the rising middle class will allow insurance premiums to grow above nominal growth rates. Forecasts from Brazilian insurance industry body (CNseg) indicate that market premium growth could reach 10% in 2017
- In 2015 BB Seguridade reaffirmed its position as the leading insurance group in Brazil It has potential to continue outperforming the market thanks to:
  - lower penetration of insurance in banking client base vs. competitors
  - lower exposure to unemployment due to a large share of public employees within its client base

50

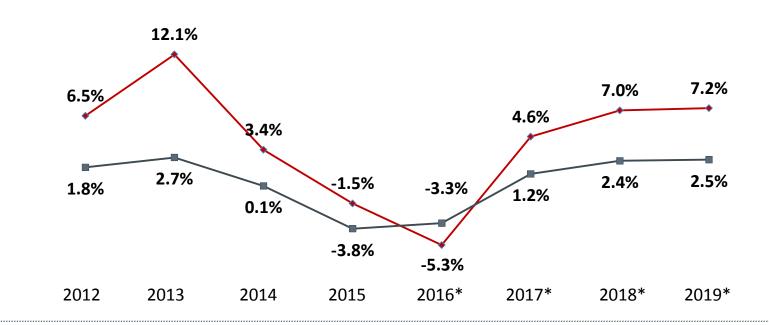
F LATAM + BRAZIL ightarrow TOPICS FOR DISCUSSION

51

#### **02** LATAM + BRAZIL

# Profitable growth in a difficult market environment

Brazil: performance of insurance market in an improving environment



---Insurance market ---GDP

- Historically, Brazilian insurance market growth is higher than GDP growth
- Historic correlation shows a gradual and steady recovery in the next years

Source: SUSEP and FOCUS

\* Estimates

#### **INVESTOR**DAY

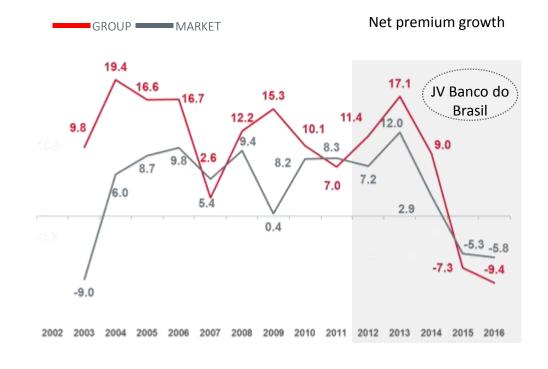
52

## 02 LATAM + BRAZIL

# Profitable growth in a difficult market environment

#### Brazil: expected evolution of premiums

- Strength of Banco do Brasil channel in creditrelated business for at least 15 years
- Multi-distribution and multi-product approach with presence in all the country
- Cross-selling potential
- Development of Health insurance with good organic growth prospects



Source: SUSEP / August 2016

# Profitable growth in a difficult market environment

#### Brazil: wrap up and prospects

- After 4 years of economic and political crisis, there are positive signs for the next 3 years, together with volatility
- Insurance market will keep higher levels of growth than GDP and will gain greater weight in the economy
- Positive and consistent performance and strategy of MAPFRE in Brazil
- JV with Banco do Brasil keeps offering good prospects in commercial and operational synergies (cross selling, credit recovery, Agricultural insurance strength, etc.)





 $m{ ilde{}}$  LATAM + BRAZIL > TOPICS FOR DISCUSSION

Countries with outstanding performance: PERU, CHILE, PARAGUAY, URUGUAY, DOMINICAN REPUBLIC AND CENTRAL AMERICA

- Sustainability of current levels of growth in premiums and results
- Initiatives to achieve premium growth higher than the market
- Improvements in technical management to reduce combined ratio
- Process simplification and automatization to improve efficiency and lower operational costs
- Financial income: allocation of investments in an environment of decreasing interest rates

 ${\ensuremath{arsigma}}$  latam + brazil > topics for discussion

## ARGENTINA, MEXICO, COLOMBIA AND ECUADOR

- Impact of regulatory changes: Provisions (Mexico), Life-Savings (Colombia), Health (Ecuador), Workers' Compensation (Argentina)
- Portfolio review, 80/20 analysis, leaving certain business lines, and rate increases to reduce combined ratio
- Operating structure unification and simplification to reduce management costs
- Measures to offset currency volatility
- Results recovery

55

IATAM + BRAZIL > TOPICS FOR DISCUSSION

# Profitable growth in a difficult market environment

## Strategic actions 2016-2018



🐵 MAPFRE

# **03** INTERNATIONAL + USA Jaime Tamayo Alfredo Castelo

Profitable growth with a focus on strong currencies

🕖 INTERNATIONAL+USA

Profitable growth in an international environment

#### **3A** OVERVIEW

## BUSINESS PROFILE + HISTORICAL PERFORMANCE

## **3B** TOPICS FOR DISCUSSION

## United States

Italy & Germany

#### Turkey

. . . . . . . . . . . . . . . .

#### **INVESTOR**DAY

#### 03 INTERNATIONAL + USA

# Profitable growth in an international environment

# **Business Profile**

MAPFRE INTERNACIONAL is the company which encompasses all of the Group's insurance operations outside of Latin America & Iberia:

-MAPFRE NORTH America Region: USA, PR & Canada

-Asia Pacific Region: China, Philippines & Indonesia

-EMEA Region: Germany, Italy, Turkey, Malta, and rest of Europe excl. Iberia

2007: MAPFRE acquired Genel Sigorta (Turkey) a leading motor insurance company in a dynamic economy with strong growth potential

2008: Acquisition of The Commerce Group (USA) producing a material diversification of MAPFRE's operations into a strong currency economy (USD)

2011: MAPFRE takes control of Middlesea Insurance (Malta), the largest insurer in the country with a well-established bancassurance distribution model in a Eurozone country

2015: Acquisition of **Direct Line's operations in Italy and Germany**, providing a **leading market presence in two major direct motor markets**, with strong knowhow and sophistication in this segment

2016 - 2017: Acquisition of controlling stake in ABDA (Indonesia) will allow MAPFRE the entry into a fast growing auto industry in a 250 million population market



## **03** INTERNATIONAL + USA

# Profitable growth in an international environment

#### **Business Profile**

#### Presence

USA

RTH	~ ~ ~	<b>_ A</b>

. . .

Canada • • Puerto Rico • •

		Dec. The Second
2015	Market share	Ranking
USA - MASS (AUTO Private) - MASS (Homeowner) - MASS (AUTO Comm)	25.6% 13.4% 13.6%	#1 #1 #1
Puerto Rico (non-life)	15.1%	#3
Turkey (non-life)	7%	#4
Italy (online motor)	24%	#2
Germany (online motor)	14%	#3
Malta (total)	52%	#1
Philippines (net premiums)	4%	#7
Indonesia (motor)	10%	#5

Algeria	•	Jordan	•
Bahrain	•	Luxembourg	•
Belgium	• •	Malta	••
Egypt	•	Russia	•
France	• • •	Sweden	•
Germany	• • • •	Tunisia	•
Greece	•	Turkey	••
Hungary	•	United Arab Emirates	•
Ireland	•	United Kingdom	• • •

. . . .

\_

#### APAC

Australia	-	Japan	•
China	• •	Malaysia	
Hong Kong	•	Philippines	•••
India	•	Singapore	•
Indonesia	•	Taiwan	•

Italy

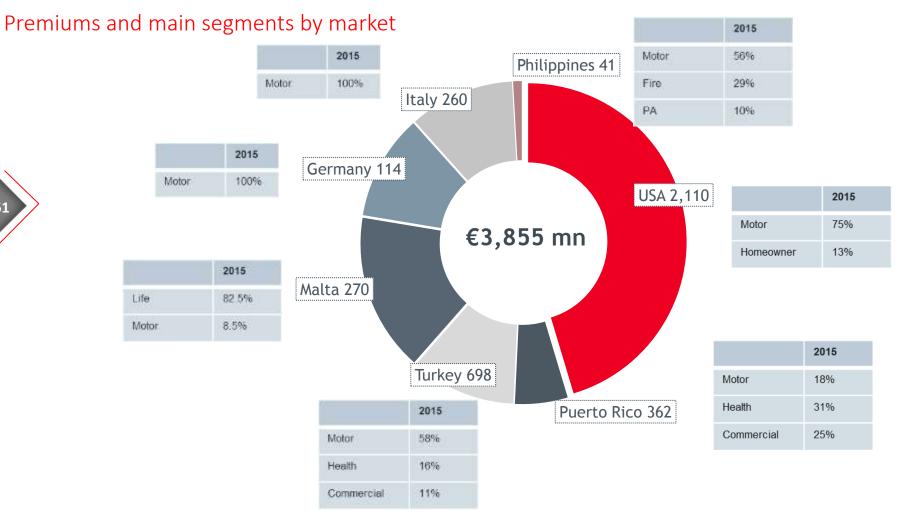
ASSISTANCE
 O REINSURANCE

61

#### **03** INTERNATIONAL + USA

## **Profitable growth** in an international environment

**Business** Profile



PA: personal accidents

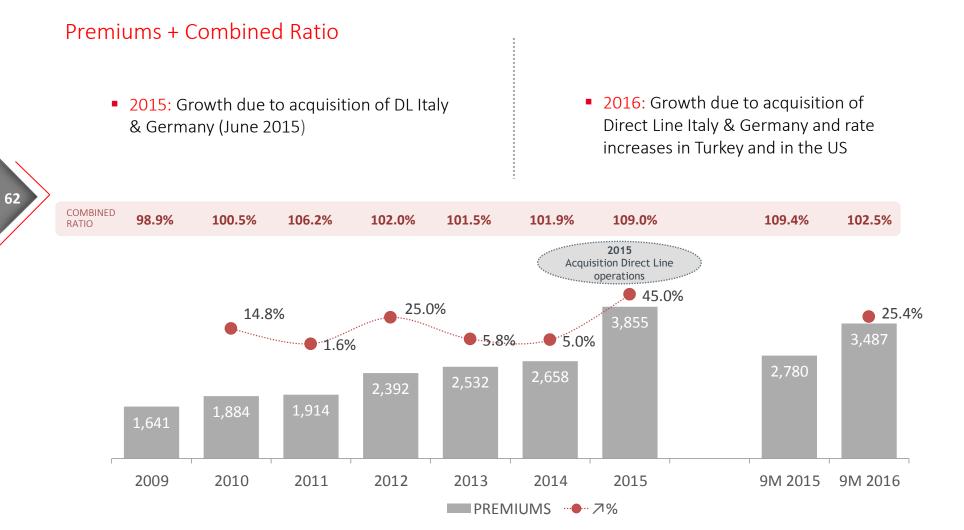
// INTERNATIONAL + USA > OVERVIEW

Gross written and accepted premiums. Data as at December 31<sup>st</sup> 2015.



## Profitable growth in an international environment

Historical Performance



Million euros

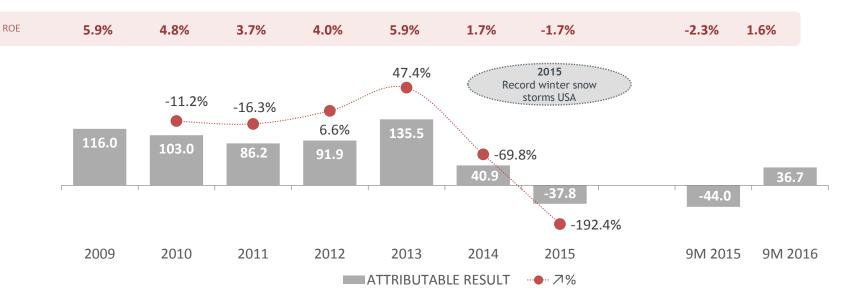
63

Historical Performance

#### Attributable results + ROE

- 2011: Winter storm in the US: €103 mn
- 2012: Hurricane Sandy: €50 mn
- 2014: Write down Cattolica shares: €64.5 mn

- 2015: Snow storms in the US: €318 gross loss. New reinsurance protection program in place. Lower profit in Turkey due to soft market & regulatory changes: €20 mn
- 2016: Price reduction in Italian online motor continued with increase in cost of average bodily injury claims and restructuring costs



Profitable growth in an international environment

#### **3A** OVERVIEW

## BUSINESS PROFILE + HISTORICAL PERFORMANCE

## **3B** TOPICS FOR DISCUSSION

## United States

Italy & Germany

#### Turkey

. . . . . . . . . . . . . . . .

## **03** INTERNATIONAL + USA

Profitable growth in an international environment

Key Strategic Markets



## MAPFRE USA

#### Alfredo Castelo

// INTERNATIONAL + USA > TOPICS FOR DISCUSSION

#### MAPFRE USA – Overview

- 1. MAPFRE USA is the leading insurance company in Massachusetts in Non-Life with important market shares: Motor 25.6% (#1), Homeowners 13.4% (#1), and Commercial auto 13.6% (#1)
- 2. MAPFRE USA is an "A" rated holding company with 13 subsidiaries (9 insurance companies) and operations in an additional 18 states outside of Massachusetts
- 3. Four regional areas have been created (Western, Central, Atlantic and Massachusetts-Northeast) in order to focus management attention on each region's differences
  - Strong market position in Northeastern states: Connecticut 3.0% (#13 personal lines), Rhode Island 4% (#9 personal lines)

4. The company's distribution model is based primarily on agreements with independent agents and AAA clubs in various states (client base of ca 5m with low penetration rate, long term agreement with AAA WA, AAA NJ and AAA NE just executed)

- In addition, MAPFRE USA has expanded into other delivery channels including captive agents, direct online sales, retailers (grocery) and car dealerships
- In 2017, in addition to MAPFRE USA activities, the digital channel will see the launch of VERTI USA in Pennsylvania

 $m{arsigma}$  international + usa  $\,\,>\,\,$  topics for discussion

## MAPFRE USA: the leading player in Massachusetts

Massachusetts is a mature and profitable state which operates in traditional channels (IAs and AAA)

MAPFRE USA is the state leader in private passenger auto, commercial auto and homeowners markets

Since 2010, premiums grew by €420 mn or 40%

**Outstanding performance in 2016** due to underwriting actions and favorable weather:

- Combined Ratio of less than 95% as of Sept 2016
- 2015 performance affected significantly by winter CAT activity in the Northeast
- Renewed profitable growth in 2016: volume growth of 4.8% (of policies 1.3%), decrease in loss ratio (exweather) of 0.6 p.p.



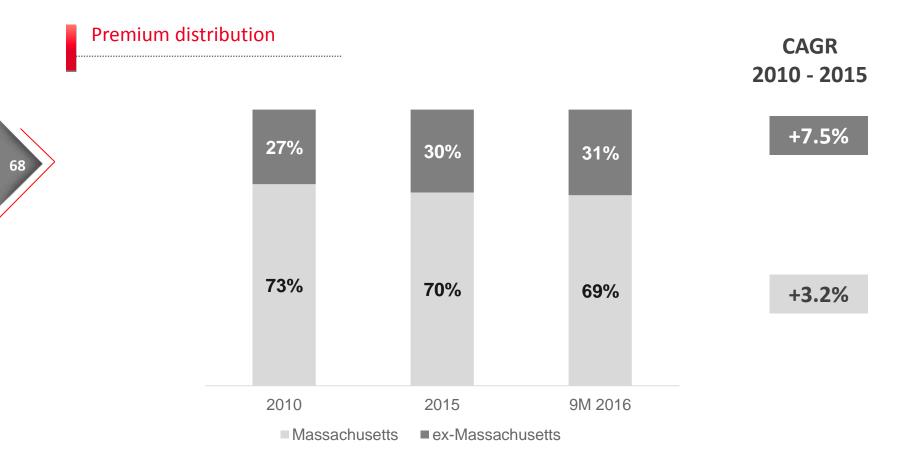




#### **03** INTERNATIONAL + USA

Profitable growth in an international environment

#### MAPFRE USA: the diversification effort outside Massachusetts is working



#### MAPFRE USA: Underwriting actions are bearing fruits

- Severe weather events have had significant impacts on MAPFRE USA: more than €435 mn in 7 years
  - 2015 was particularly affected by the severe winter weather in the Northeast of the US
- Despite catastrophic events, MAPFRE USA has rigorously endeavored to improve its technical ratios and continue aiming at profitable growth
  - Further actions are needed outside of Massachusetts to improve profitability
- The 70% QS reinsurance structure in place to mitigate volatility in homeowner book of business

Direct Loss Ratio Total Including Weather	2014	2015	2016
Massachusetts	59.9%	73.0%	57.5%
Var		13.0%	-15.4%
Ex Massachusetts	70.9%	78.0%	69.8%
Var		7.1%	-8.2%

Direct Loss Ratio Excluding Weather	2014	2015	2016
Massachusetts	58.9%	58.1%	57.5%
Var		-0.8%	-0.6%
Ex Massachusetts	70.3%	73.0%	69.8%
Var		2.7%	-3.2%

FINTERNATIONAL + USA > TOPICS FOR DISCUSSION

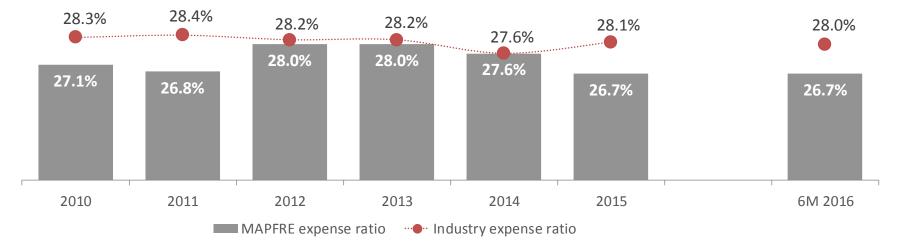
70

#### **03** INTERNATIONAL + USA

Strong expense management control

- Efforts to expand the operation outside MA increased expenses from 2012 to 2014
  - Close to 1 pp lower ratio than industry average
  - US Expense ratio includes Premium tax (ca 2.3 pp)

Expense ratio (%) MAPFRE USA vs US Industry\*

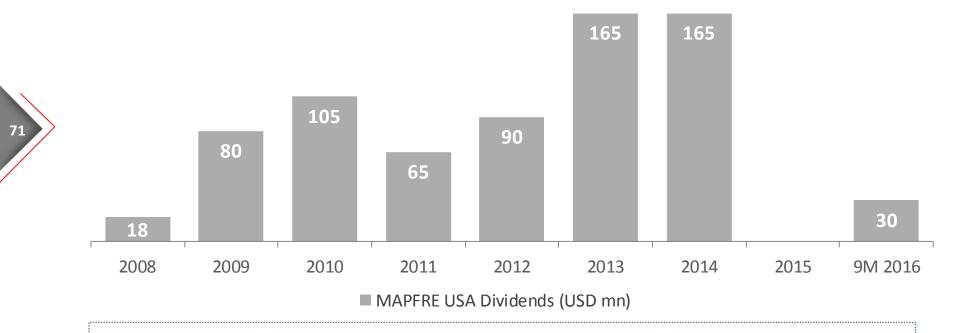


<sup>\*</sup>Sources: SNL data (Statutory basis)

#### **03** INTERNATIONAL + USA

# Profitable growth in an international environment

#### MAPFRE USA: USD 718 mn dividends paid since 2008

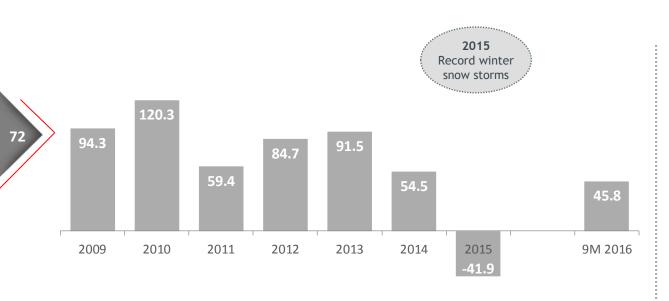


- No dividend paid in 2015 due to winter CAT in Massachusetts
- Renewed dividend policy applied in 2016
- USD 300 mn of senior notes have been fully repaid
- Revaluation of USD (1.4350 30<sup>th</sup> May 2008 vs 1.1235 as at 30<sup>th</sup> Sept 2016)

#### **03** INTERNATIONAL + USA

## Profitable growth in an international environment

Attributable result



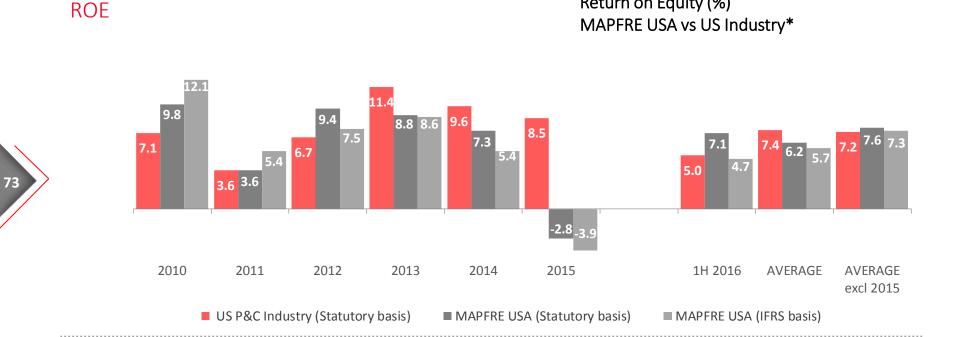
- More than €500 mn in attributable results despite much lower net financial income
  - 2015 net financial income is ca.
     €32 mn less than 2010
  - Lower invested assets
  - Declining yields

Million euros

#### **03** INTERNATIONAL + USA

## Profitable growth in an international environment

Return on Equity (%)



- Excluding 2015 MAPFRE's ROE in last 7 years is better than industry average
- June 2016, 2 pp better than industry

Note: Main reasons of differences between Statutory and IFRS are:

- Intangible assets
- Unrealized gains/losses
- Deferred acquisition cost

#### MAPFRE USA: Conclusions

- Despite a challenging environment, MAPFRE
   USA has a significant and profitable operation in the United States
  - MAPFRE USA has been successful in its geographic diversification effort

- Increasing profitability especially in growth states outside Massachusetts is a key objective
- The US is strategic to the MAPFRE Group as it provides growth opportunities as well as exposure in a strong currency market
- MAPFRE USA is launching a fully digital insurance company aligned with two strategic initiatives of the GROUP: the Digital Transformation; and being one of the leaders in the direct digital market

#### **03** INTERNATIONAL + USA

Profitable growth in an international environment

Key Strategic Markets



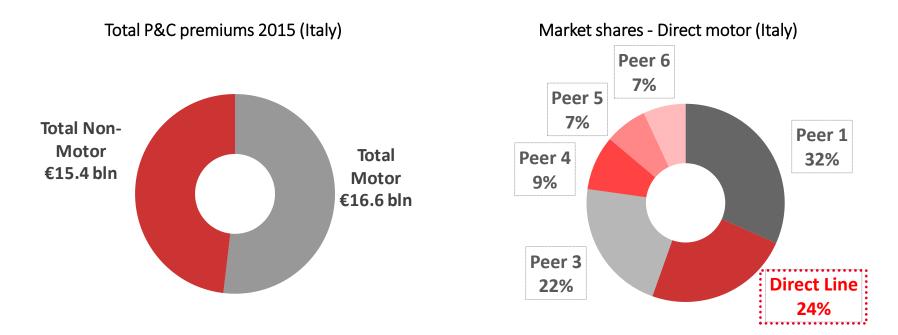
#### **DIRECT LINE ITALY**

// INTERNATIONAL + USA > TOPICS FOR DISCUSSION

76

#### ITALY Overview: Market context

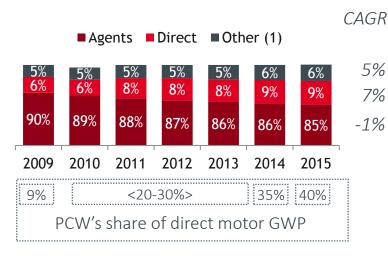
- 2nd largest motor market in the EU with 36 million vehicles and € 16.6 bln
- Motor market profitable at 93% COR in 2015 concentrated in TPL coverage (2% casco)
- 78% of Motor market concentrated in 3 players
- Increasing importance of Price Comparison sites on the direct business
- Importance of telematics geared mainly towards cost control and fraud prevention
- Non-traditional distributors increasingly active



## Profitable growth in an international environment

#### **Direct Line ITALY**

- MAPFREs acquisition of Direct Line accelerated expansion plans in the 2º largest motor market in the EU gaining a 24% market share within the pure direct carriers
- Direct channel continuous growth at 7% CAGR fuelled by new generational preferences
- Strong business development platform with a multi channel capabilities
- Current results should not be taken as the medium-term underlying result: we are strengthening the
  operational platform through major efficiency plans under implementation including MAPFRE's claims and
  operational management models.
- Top NPS score of 42 vs direct competitors
- Rebranding process towards MAPFREs digital brand: VERTI



€ million	9M 2015*	9M 2016	Δ 15/16
Gross Written Premiums	331.3	345.3	4.2%
Net result	-1.8	-39.8	
Net loss ratio	61.8%	68.5%	
Net expense ratio	43.0%	60.1%	
NET COMBINED RATIO	104.8%	128.6%	

\* Full 9M. MAPFRE started consolidating results in June

#### **03** INTERNATIONAL + USA

Profitable growth in an international environment

Key Strategic Markets



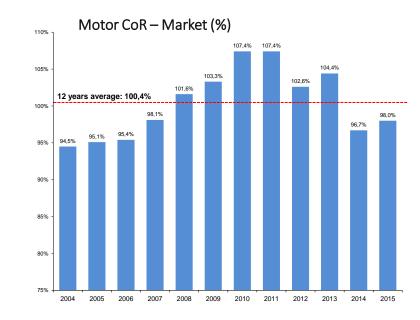
#### **DIRECT LINE GERMANY**

// INTERNATIONAL + USA > TOPICS FOR DISCUSSION

#### **GERMANY** Overview: Market context

- Largest economy within the EU with 82 million people
- € 25 bln Auto market with 54 million vehicles
- € 2 bln Auto Direct market: (8% of total auto market): MAPFRE Direct Line with a 14% direct insurance motor market share and a 3<sup>rd</sup> position in the overall direct auto insurers ranking in 2015
- Profitable performance in 2014 and 2015 with CoRs of 96.7% and 98%
- Market reasonably concentrated with 28% in the hands of the two principal carriers
- Importance of Aggregators: leading role of Check24, though newcomers are exerting increasing pressure
- Telematics has so far not become a relevant topic





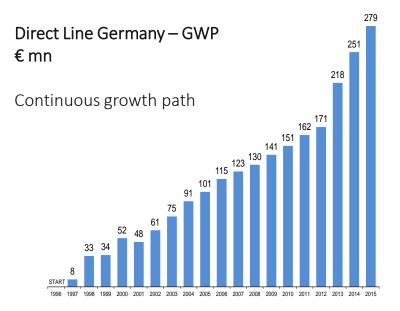


79

80

#### **Overview: Direct Line Germany**

- 10 years of continuous profitability in the German market
- Seasoned management team with strong knowledge of the German Auto market
- Focus on a digital direct customer oriented strategy
- Focus on underwriting and pricing discipline with a sound and efficient acquisition strategy
- Implementation of MAPFREs Claims and Operational management models



NTERNATIONAL + USA > TOPICS FOR DISCUSSION

€ million	9M 2015*	9M 2016	△ 15/16
Gross Written premiums	234.0	240.5	2.8%
Net result	0.9	2.9	214.4%
Net loss ratio	79.5%	78.7%	
Net expense ratio	20.3%	20.3%	
NET COMBINED RATIO	<b>99.9</b> %	99.0%	

\* Full 9M. MAPFRE started consolidating results in June

#### **03** INTERNATIONAL + USA

Profitable growth in an international environment

Key Strategic Markets



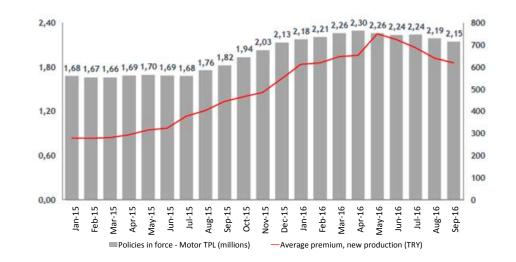
#### **MAPFRE TURKEY**

// INTERNATIONAL + USA > TOPICS FOR DISCUSSION

82

#### TURKEY Overview: Market context

- Total population 78.7 million. Average age 30, 25.7%<14 years old
- Non-life premiums 1.35% of GDP
- 20.0 million registered vehicles = 255 / thousand inhabitants. 21.8% uninsured
- Premium (real) growth 2011-2015 :+9.8%. 2016 Q3 : 22.9%
- Strong interest from foreign companies: 74.6% of capital owned by foreign investors who control 15 out of the top 20 companies
- Room for concentration: 36 players, of which 17 have below 1% market share

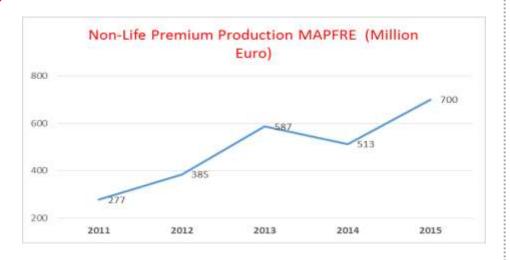




## Profitable growth in an international environment

#### MAPFRE TURKEY

- Excellent 9M 2016 results with a COR of 97.8% and 30.8% GWP increase
- Development over 10 year period, from ranking #10 to #4
- Leader in commercial and industrial segments (#1 Engineering). High Technical skills. Motor (#5) and Health (#3) strong position
- Distribution network of 2,823 agents supervised by 17 Regional Offices. Leader in distribution through brokers. New channels under development



€ million	9M 2015	9M 2016	△ 15/16
Gross Written premiums	471.7	617.2	30.8%
Net result	8.6	22.1	158.5%
Net loss ratio	81.3%	78.1%	
Net expense ratio	23.5%	19.7%	
NET COMBINED RATIO	104.8%	97.8%	

#### **03** INTERNATIONAL + USA

## Profitable growth in an international environment

#### CONCLUSIONS

Solid and growing presence in strategic markets for MAPFRE producing a strong diversification both from risk and currency exposures.



Leadership position in a major developing insurance market with already material positive results and profitable performance.



24% market share amongst the pure direct companies in the  $2^{nd}$  largest auto market in the EU

Profitable foothold in the EU's largest economy operating in the fastest growing auto distribution channel: Digital Direct



GOING FORWARD: Total Focus on Profitable Growth



85

# **04 MAPFRE RE** Eduardo Pérez de Lema

Weathering the storm in a highly competitive market

#### **4A** OVERVIEW

Business Profile + Historical Performance + Market Context

## **4B** TOPICS FOR DISCUSSION

Profitability in a soft market

MAPFRE RE's competitive advantage

#### MAPFRE RE's synergies with MAPFRE GROUP

Market opportunities

Business Profile

## MAPFRE RE is a leading player in the global reinsurance market

- Professional reinsurer of MAPFRE Group, which set up its Reinsurance unit in 1982
- MAPFRE RE offers services and reinsurance capacity, through all kind of treaty and facultative reinsurance solutions and for all lines of business, both Life and Non-Life
- Global reinsurer with 19 offices throughout the world
- Business in more than 107 countries and 1,440 clients
- One of the 16 largest reinsurers in the world
- Excellent solvency levels, supported by a diversified business and geographical mix, as well as prudent technical and investment management
- Currently rated A by Standard & Poor's and AM Best with stable outlook, two notches above the Spanish sovereign





#### **INVESTOR** DAY

88

## 04 MAPFRE RE

## Weathering the storm in a highly competitive market

## **Business Profile**

- London, UK
- Bogota, Colombia
  - Brussels, Belgium
  - Buenos Aires, Argentina
  - Caracas, Venezuela
  - Labuan, Malaysia
  - Lisbon, Portugal
  - Madrid, Spain
  - Manila, Philippines
- Mexico D.F., Mexico

- Milan, Italy
- Munich, Germany
- New Jersey, USA
- Paris, France
- Beijing, China
- Santiago de Chile, Chile
- São Paulo, Brazil
- Singapore
- Toronto, Canada



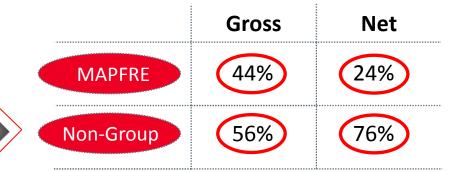
89

#### 04 MAPFRE RE

## Weathering the storm in a highly competitive market

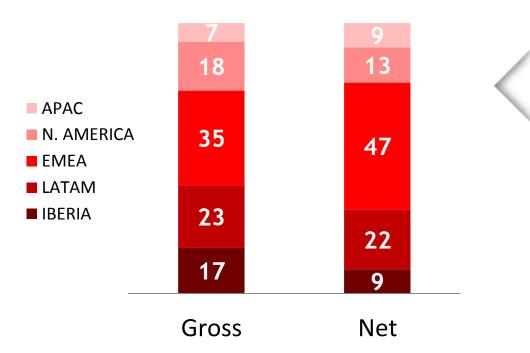
#### Business Profile

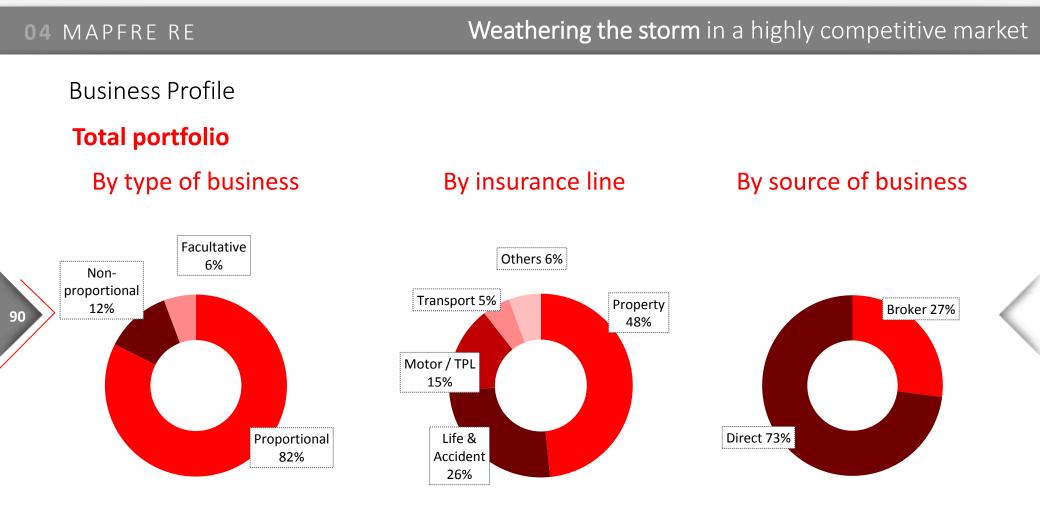
## Premiums by ceding company (%)



- Non-Group Business: Fully retained and protected for CAT events (90% retention)
- MAPFRE Business: Retroceded after substantial transformation and additional retention (38% retention)

## Premiums by region (%)





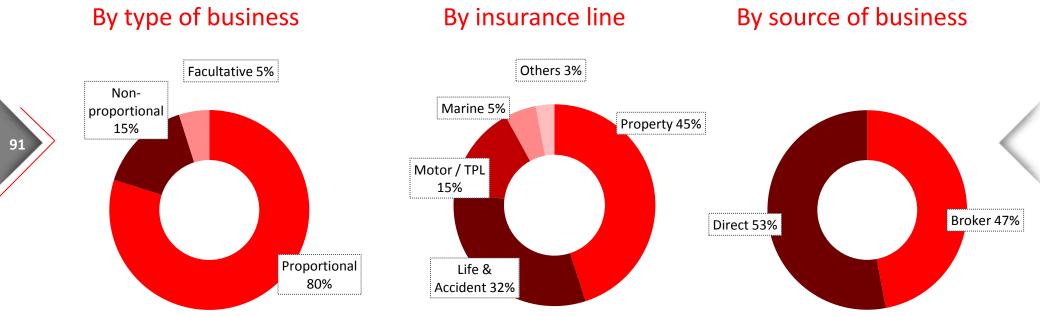
Breakdown of net premiums (except by source of business which are gross). Data as of December 31st 2015



## Weathering the storm in a highly competitive market

Historical Performance

## **Non-Group portfolio**



- Strongly diversified portfolio in terms of geography, line and source of business
- Big proportional portfolio leads to improved market access, reduced volatility and better client relationship

Breakdown of net premiums (except by source of business which are gross). Data as of December 31st 2015

#### 🗲 MAPFRE RE > OVERVIEW

#### **INVESTOR** DAY

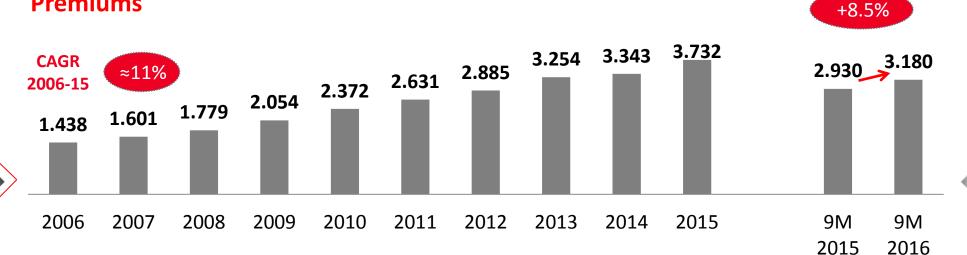
92

#### 04 MAPFRE RE

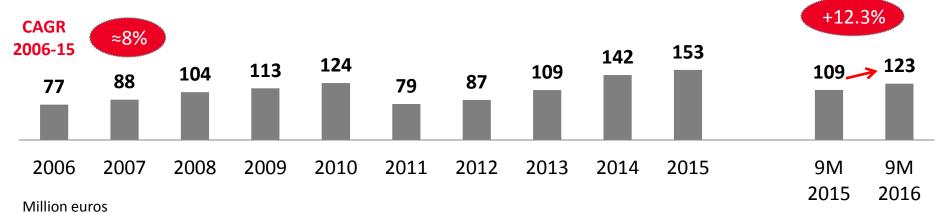
## Weathering the storm in a highly competitive market

## **Historical Performance**

**Premiums** 



#### **Attributable results**

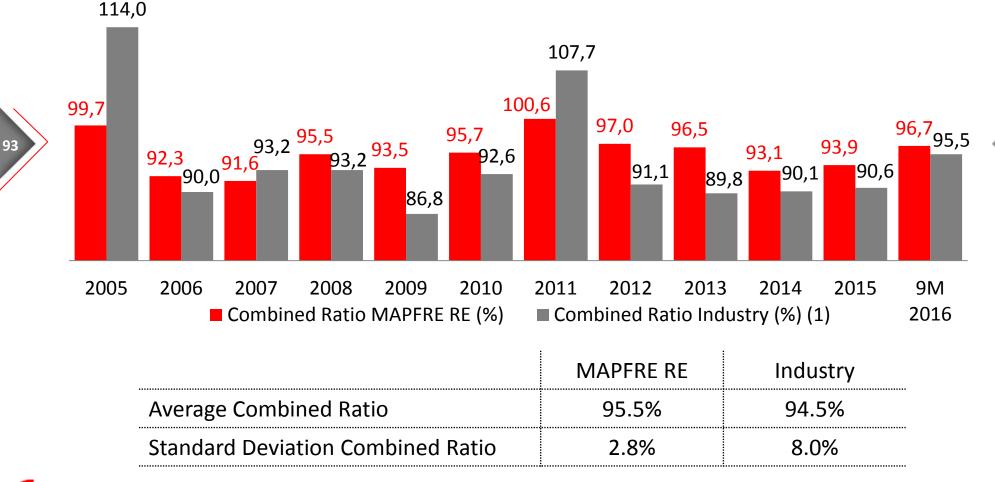


MAPFRE RE > OVERVIEW

Weathering the storm in a highly competitive market

## Historical Performance

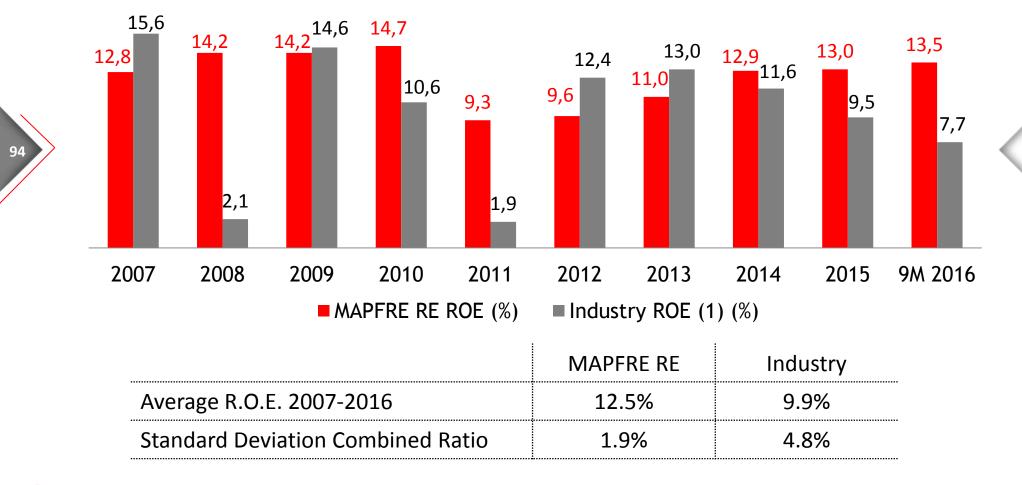
## MAPFRE RE has obtained high technical margins, with reduced volatility . . .



MAPFRE RE > OVERVIEW (1) Source: AM Best. Figures for 2016 as at June

## **Historical Performance**

## ... generating attractive returns, above the industry average ...



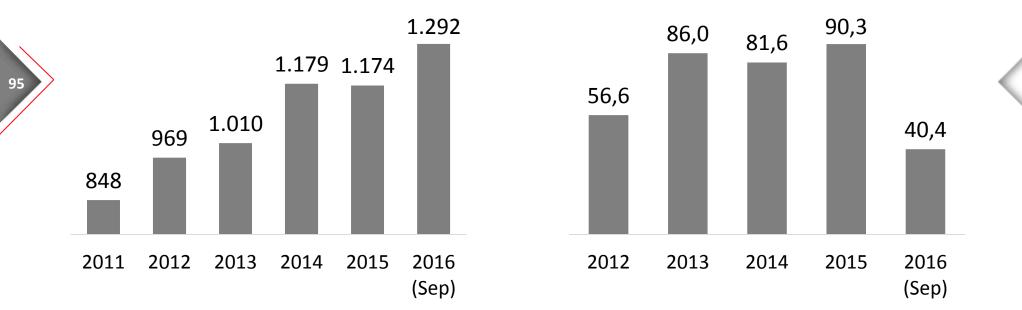
Weathering the storm in a highly competitive market

Historical Performance

## **Evolution of Shareholders' Equity**

## Dividends paid





MAPFRE RE is a strong cash flow generator for MAPFRE and has been able to finance its growth



Million euros

# The absence of large catastrophic losses and excess capacity in the market puts pressure on rates

- Overall market results still positive, but "normalized" margins hardly cover cost of capital industry-wide
- Still highly competitive environment. Strong pricing pressures in Latin America, APAC and the Middle East
- First signs of stabilization during June / July renewals, particularly in the USA
- Declining financial income increases the need for technical return
- Increase in opportunistic purchases and structures (facilities, line slips, "program business") and diversification of reinsurers into insurance business
- Continue M&A activity in order to obtain diversification and cost savings
- Increasing regulatory difficulties, trade barriers and market access difficulties



#### **4A** OVERVIEW

Business Profile + Historical Performance + Market Context

## **4B** TOPICS FOR DISCUSSION

Profitability in a soft market

MAPFRE RE's competitive advantage

#### MAPFRE RE's synergies with MAPFRE GROUP

Market opportunities

## How is MAPFRE RE maintaining high levels of profitability in a soft market?

- Portfolio based on less volatile and stable business, with substantial profit and loss sharing mechanisms
- High portfolio diversification geographically and by line of business
- Maintain high underwriting standard and discipline. Non-renewal of unprofitable transactions
- Enhanced retrocession protections and correlation between inward price reduction and retrocession pricing. Significant protection in place, both for intensity and frequency of CAT losses
- Focus on bespoke deals and tailor-made solutions
- Market is currently bottoming out. Major deterioration of prices and conditions not foreseen
- Very competitive cost structure

## Weathering the storm in a highly competitive market

## MAPFRE RE maintains underwriting discipline in a challenging environment . . .

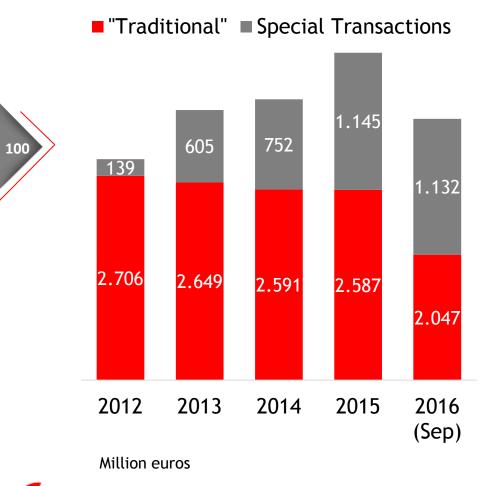
Origin	Renewal Period	Real	Constant Exchange Rates
Non-Group	January	0.7%	-1.0%
	April	-1.5%	2.3%
	July	3.1%	5.6%
	Total	0.9%	0.2%
	January	41.5%	42.2%
MAPFRE	April	5.7%	16.8%
	July	4.3%	4.3%
	Total	19.8%	20.1%
Total	January	12.4%	11.4%
	April	-1.4%	2.5%
	July	4.0%	4.6%
	Total	9.0%	8.7%

- Significant growth from Group business, mainly due to the acquisition of DL Italy and Germany
- Continued discipline on Non-Group Business:
  - Focus on core client relationship and don't support opportunistic purchases
  - Significant portfolio reduction in LATAM (-14% at constant exchange rates), due to discontinuation of unprofitable business
  - Very sharp reduction of the portfolio in the Middle East
  - Selective growth in the USA (+7%) due to some proportional opportunities and Europe (6%), mainly on "special transactions"
  - Prudent expansion in APAC through the new Singapore Branch
  - Overall stable CAT exposures

99

Weathering the storm in a highly competitive market

#### ... and recent growth has been based on the search for alternative sources



- MAPFRE RE has been able to grow, without reducing underwriting standards
- Growth emanates from Special

Transactions:

- Most on a proportional and structured basis
- Reduced volatility and capital charge
- Not open market deals and less competition. Offered to preferred business partners, with strong structuring capabilities
- Enhanced client and broker relationship

# How does MAPFRE compete with large players in this challenging environment?

- MAPFRE RE has a very lean, flexible and effective organization that is able to work with the lowest possible expense ratio, without jeopardizing technical excellence
- Proven capability of structuring and underwriting tailor-made solutions for clients
- Very strong market presence and client relationship, based on substantial local presence, consistent technical underwriting, long-term approach and capabilities to offer global services to clients
- Only reinsurer part of a global insurance group
- Leading positions in Latin America and Europe



## Weathering the storm in a highly competitive market



## What synergies does MAPFRE RE bring to MAPFRE GROUP?

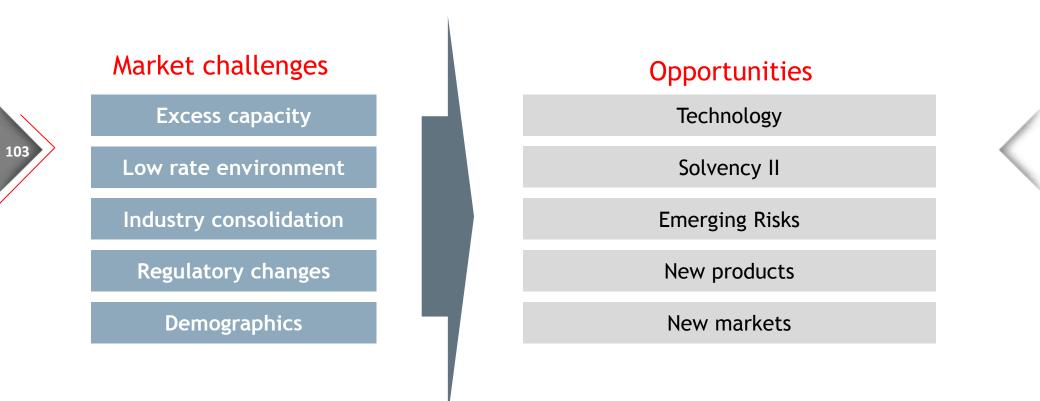
- MAPFRE RE writes a reinsurance book that is highly complementary to MAPFRE's risk profile, adds diversification benefits and is highly profitable
- MAPFRE RE generates substantial additional retentions of profitable Group business that would otherwise be transferred to the reinsurance market
- Pooling of reinsurance purchases brings substantial savings, optimizes effectiveness
  of the reinsurance purchase and increases the level of coverage for extreme events
- Use of internal reinsurance solutions enhances capital management capabilities and efficiencies for MAPFRE
- MAPFRE RE manages and controls CAT exposures across the group and monitors reinsurers credit risk

102

Weathering the storm in a highly competitive market



# What opportunities does MAPFRE RE see in the current market?



 $m{ ilde{ illed{ ilde{ ilde{ ille{ illet{ ille{ ille{ ille{ ille{ ille{ ille{ ille{ ille{ ille$ 

#### **Key Takeaways**

- MAPFRE RE is a mature company with a very strong competitive position and a solid, stable and diversified portfolio of business
- MAPFRE RE is a core part of ERM policy at MAPFRE, through the management of global CAT exposures, reinsurance credit risk and placement of the group reinsurance coverage
- MAPFRE RE provides a strong and stable flow of profits, with substantially lower volatility than peers
- MAPFRE RE will maintain underwriting discipline and the competitive advantage of reduced cost ratio
- MAPFRE RE has strong foundations to continue growing, especially if the market turns

104

# **05** INVESTMENT MANAGEMENT JOSE LUIS JIMÉNEZ

Profitable growth optimizing returns in a low yield environment

105

## **05** INVESTMENT MANAGEMENT

## Optimizing returns in a low yield environment

#### **5A** OVERVIEW

## Market Context

#### Investment Portfolio

### **5B** TOPICS FOR DISCUSSION

#### View on Interest Rates

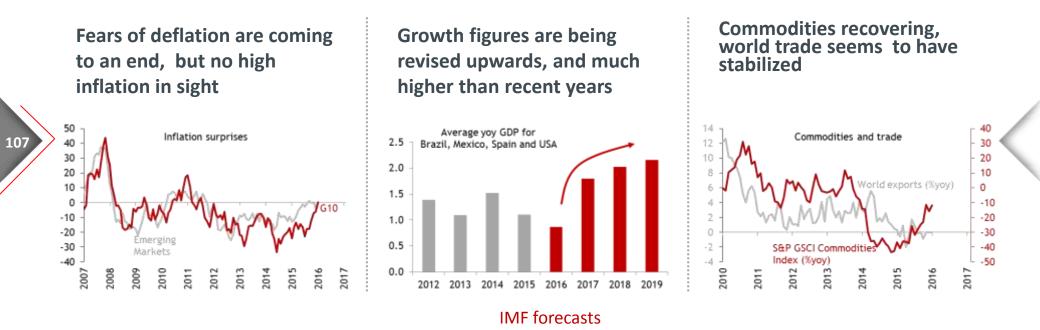
#### MAPFRE AM: Room for Profitable Growth

#### **05** INVESTMENT MANAGEMENT

## **Optimizing returns** in a low yield environment

Market Context

## A more positive scenario ahead?



Growth revised upwards, low rates for a long time, fading deflation fear and stabilization of trade and commodities . . .

All point to positive developments for the year ahead

Source: Thomson Datastream, own calculations

108

#### Market Context

## Brazil and Spain, two of the countries with the best recent evolution and near term outlook



Brazil has recovered

During 2014-2015, Brazil was in the middle of a vicious cycle with trade, commodities and investment plummeting

This trend has been coming to an end in 2016 and even reversing

Brazil should be one of the countries to benefit most in the near future

Source: Thomson Datastream, own calculations

17800 110000 Spain - car sales and workers 17600 100000 17400 90000 17200 onthly car 80000 17000 sales (SA) 16800 70000 16600 60000 16400 Workers affiliated to the 50000 16200 Soc. Sec system (SA) 16000 40000 2010 2015 2016 2017 2011 2012 2013 2014

Spain keeps ahead of forecasts

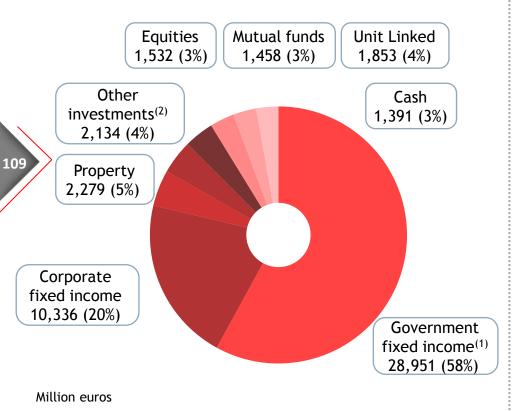
Spain has consistently outperformed economic forecasts during 2015 and 2016

High frequency indicators point to this trend continuing, despite severe headwinds (political uncertainty, doubts on banking sector and growing public debt)

With the uncertainty stabilizing, the outlook should stay positive

## Optimizing returns in a low yield environment

## Investment portfolio

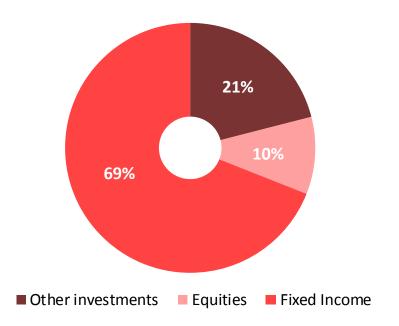


## **Asset allocation - MAPFRE GROUP**

Investment portfolio at September 30th 2016

- 1) Includes multilateral bodies
- 2) Includes interest rate swaps, investments in associates, accepted reinsurance deposits and others

## **Asset allocation - main European insurers**



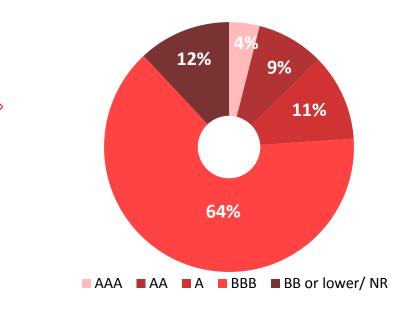
110

#### **05** INVESTMENT MANAGEMENT

## **Optimizing returns** in a low yield environment

## Investment portfolio

## Fixed Income portfolio – breakdown by rating

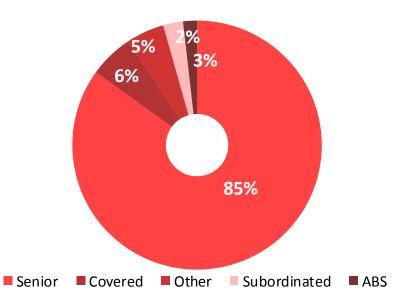


\* Using foreign currency ratings

Million euros

Investment portfolio at September 30th 2016

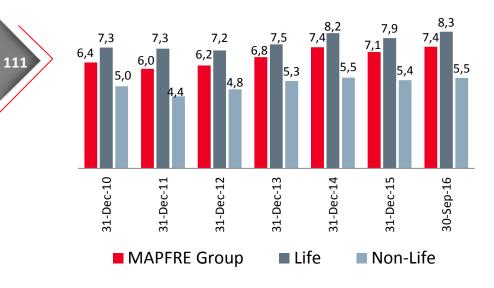
## Fixed Income portfolio – breakdown by seniority



## Optimizing returns in a low yield environment

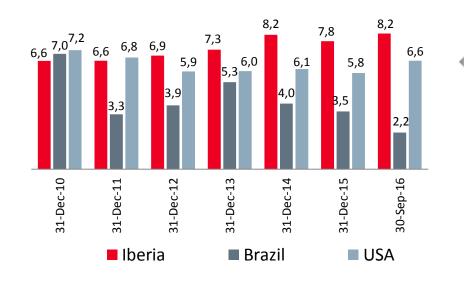
## Investment portfolio

## Modified duration is well adapted to the local business needs



#### Modified duration by segment

#### Modified duration by region



#### In IBERIA:

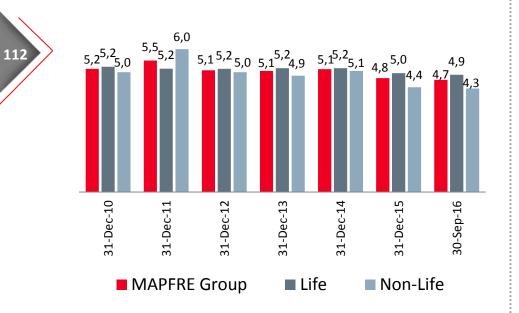
Duration in Life portfolios is driven by liabilities Actively managed Non-Life portfolio duration is around 5 years

 $\checkmark$  investment management > overview

## **Optimizing returns** in a low yield environment

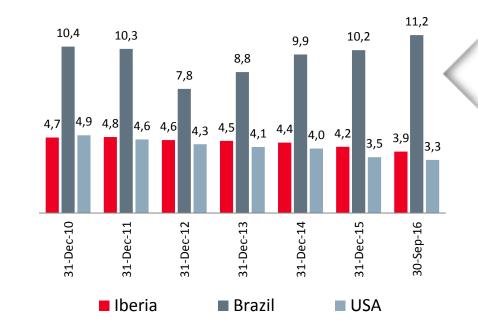
Investment portfolio

## Accounting yields have remained stable



#### Accounting yield by segment

Accounting yield by region



 $\sim$  investment management > overview

# Optimizing returns in a low yield environment

## **5A** OVERVIEW

## Market Context

#### Investment Portfolio

## **5B** TOPICS FOR DISCUSSION

#### View on Interest Rates

#### MAPFRE AM: Room for Profitable Growth

114

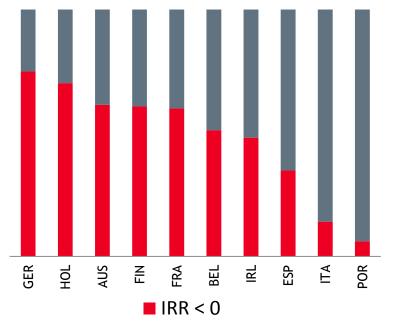
#### **05** INVESTMENT MANAGEMENT

## **Optimizing returns** in a low yield environment

#### **Our view on interest rates**

- Base Scenario:
  - weak growth (but improving)
  - Iow interest rates for a while
  - slowly fading negative interest rates . . .
  - . . .and low expectations of a sharp increase
- Alternative Scenarios:
  - Stagflation
  - Stronger growth
  - Japanese scenario

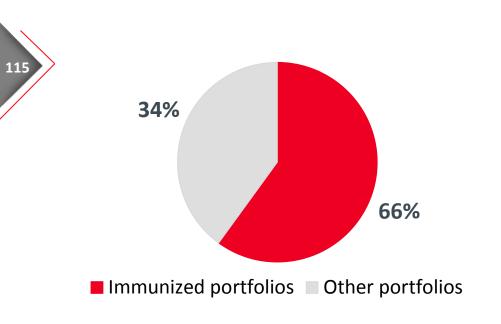
# Outstanding public debt in the Eurozone with negative interest rates

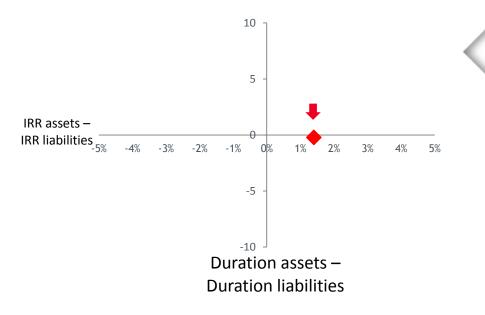


## Optimizing returns in a low yield environment

#### MAPFRE's Spanish Life business is less sensitive to interest rates compared to peers

High portion of immunized portfolios in Spanish Life business in Spain due to local regulation . . . ...has led MAPFRE to show an absence of mismatch in both duration and yield





Data as at December 31<sup>st</sup> 2015

## Optimizing returns in a low yield environment

#### Managing a low yield environment



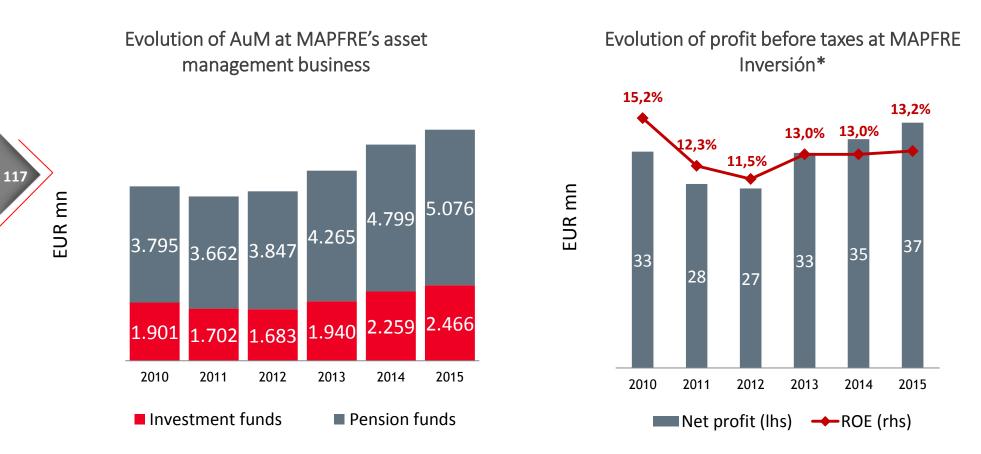
Existing room for further diversification in our balance sheet compared to our peers, combined with our strong Solvency II position, gives us capacity for increasing the weight of equities and alternative investments, always maintaining a long-term and prudent approach

Increase our **fee-based revenue** by leveraging on our asset management capabilities:

- Launching new differentiated investment products
- Setting up an international investment platform (Luxembourg Sicav)
- Developing an open architecture platform for clients (MAPFRE Gestión Patrimonial)

## **Optimizing returns** in a low yield environment

Positive evolution of MAPFRE AM in the recent years . . .



\* MAPFRE Inversión includes MAPFRE Inversión Sociedad de Valores S.A., MAPFRE Asset Management, S.G.I.I.C., S.A. and MAPFRE Vida Pensiones, Entidad Gestora de Fondos de Pensiones S.A. but not MAPFRE Investimentos e Participaçoes, S.A..

## Optimizing returns in a low yield environment

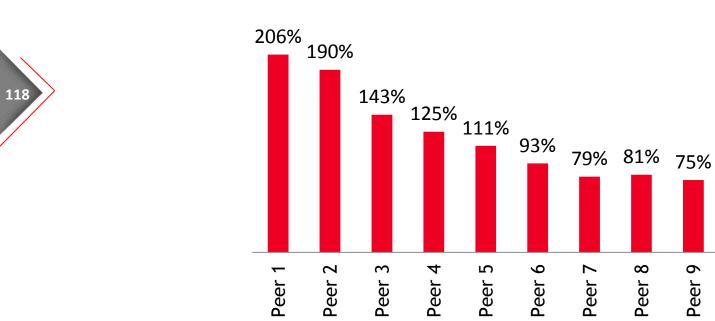
12%

MAPFRE

Peer 9

... with significant room for profitable growth

AuM in the asset management business over total insurance company assets



Data as of June 30<sup>th</sup> 2016

## Action plan for a potential rise in interest rates

119

- Although under our base scenario (low for long) it is probably too early to hedge interest rate risk . . .
- ...and despite the fact that 66% of the portfolios in the Life business are immunized . . .
- ...we are constantly analyzing different alternatives to protect our discretionary managed portfolios in a potential scenario of significantly higher interest rates

## Optimizing returns in a low yield environment

#### Key takeaways



- 1. More positive macro scenario ahead in our main regions
- 2. Continue with our prudent investment approach with ample margin for diversification
- 3. Life business not affected by swings in interest rates
- 4. Increase fee-based revenue by expanding asset management activities

 $\checkmark$  investment management > topics for discussion

121

# 06 SOLVENCY+ CAPITAL MANAGEMENT + STRATEGY Fernando Mata

**Creating** shareholder value

## Creating shareholder value

#### **6A** SOLVENCY + CAPITAL MANAGEMENT

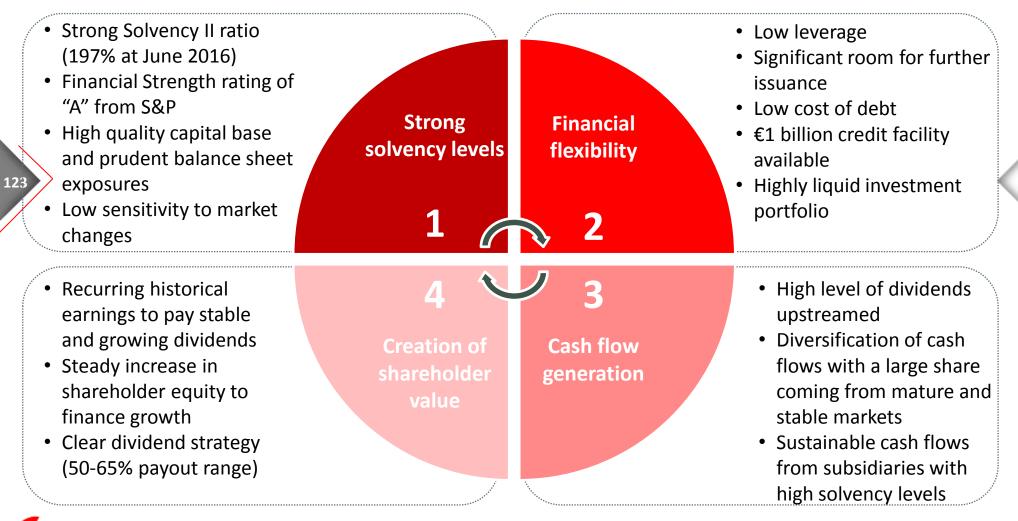
#### **6B** STRATEGY



## **INVESTOR** DAY

## 06 CAPITAL MANAGEMENT + STRATEGY

# MAPFRE's strong capital management is focused on capital stability and maintaining dividend momentum...



124

## **06** CAPITAL MANAGEMENT + STRATEGY

## Creating shareholder value

🐵 MAPFRE

## **SOLVENCY II Technical specifications**

#### Scope of calculation

- Standard formula calculation (internal models used exclusively for internal management purposes for underwriting risk at Spanish entities)
- Excludes 14 smaller entities, due to nonrelevance, as approved by local regulator (DGS)

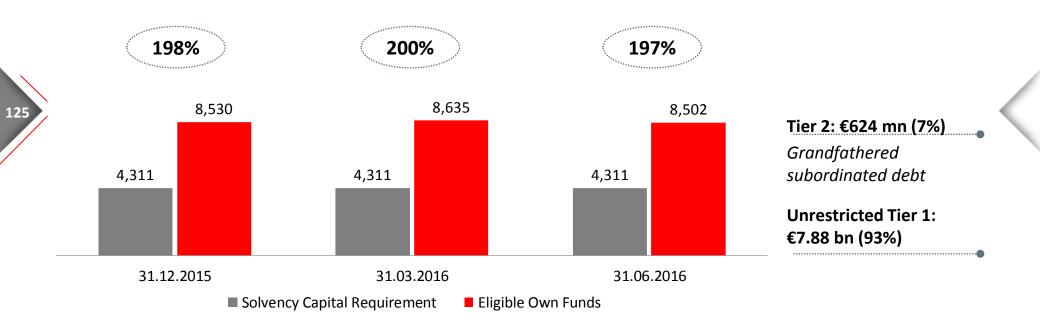
- Applied for:
  - Brazil: Solvency II, pending final calibration (178% local solvency)
  - Mexico: Solvency II, pending final calibration (112% local solvency)
  - USA: RBC 300% (240% local solvency in excess of the 300% base capital requirement)

#### Transitional measures and matching & volatility adjustments

Ratio as at 30/06/2016	197%		
Without transitionals for technical provisions	179%	- 18 pts	BEL adjustment & risk margin, phase out in 16 years
Without equity transitionals	173%	- 6 pts	Equity risk charge from 22% to 39%, phase out in 7 years
Without transitionals for assets in non- euro currencies	173%	0 pts	Not relevant
Without Matching Adjustment	174%	+1 pts	
Without Volatility Adjustment	172%	- 2 pts	Impact is not relevant in low spread scenario

CAPITAL MANAGEMENT + STRATEGY

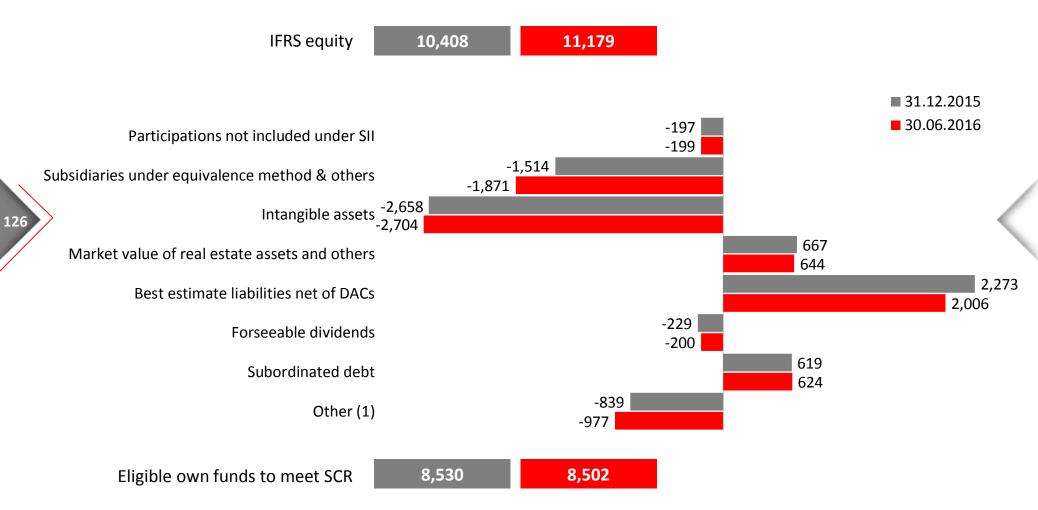
## Strong Solvency II ratio with limited volatility





## Creating shareholder value

## Clear and stable Solvency II adjustments . . .

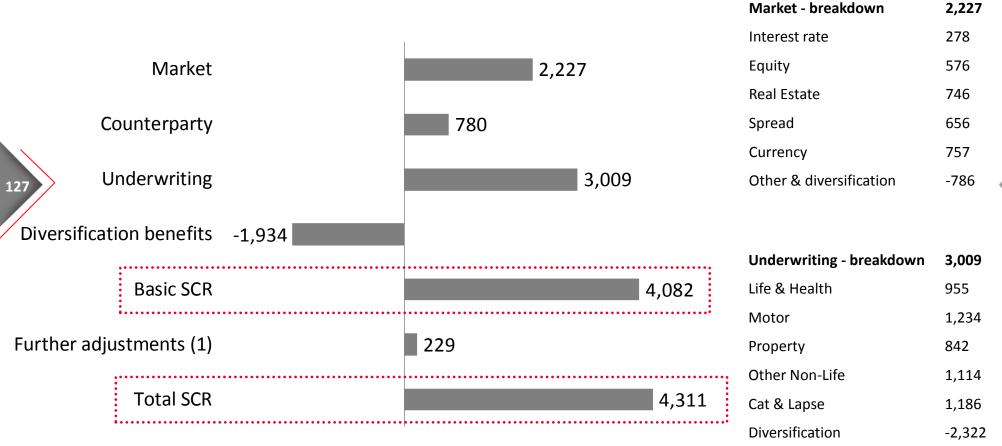


#### Million euros

(1) Mainly includes non-available own funds from minorities and revaluation of deferred taxes and other liabilities

## Creating shareholder value

... and a proper composition of well balanced risks that optimize diversification benefits ...



Million euros. Data as at December 31<sup>st</sup>, 2015. Same figures for first two quarters of 2016.

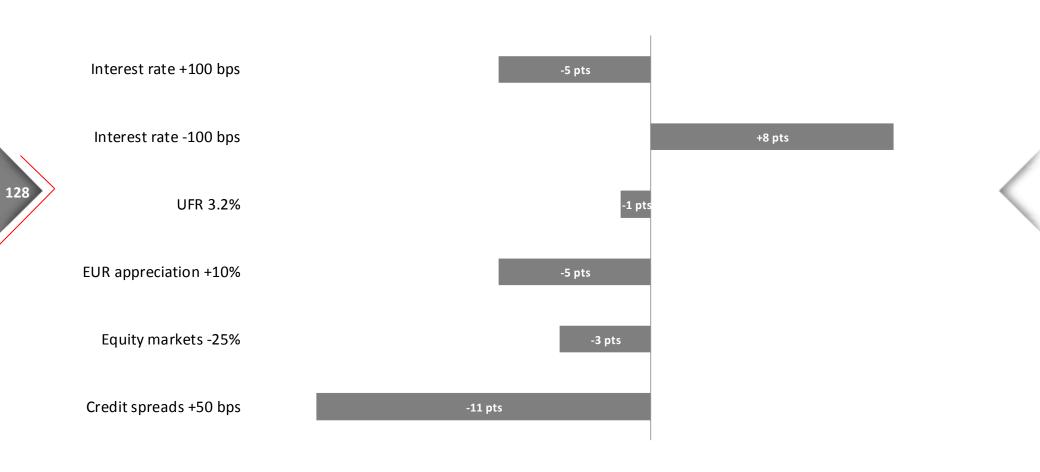
1) Further adjustments include: Operational risk; loss absorbing capacity of technical provisions and deferred taxes; capital requirement from other financial sectors and third party equivalent countries (USA, Brazil and Mexico)

SCR: Solvency Capital Requirement

CAPITAL MANAGEMENT + STRATEGY

# Creating shareholder value

## ... leading to reduced sensitivity to market shocks



Sensitivities calculated on Solvency II ratio as at December 31st 2015

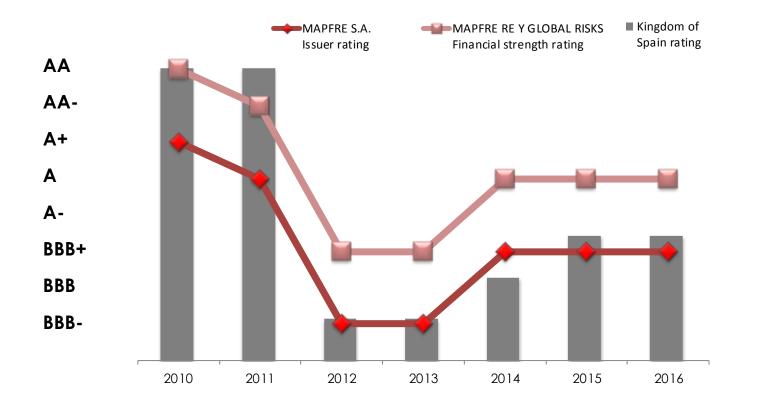
#### **INVESTOR** DAY

## 06 CAPITAL MANAGEMENT + STRATEGY

## Creating shareholder value

## Ratings are highly correlated with the Kingdom of Spain . . .





#### Standard & Poor's ratings at December year-end




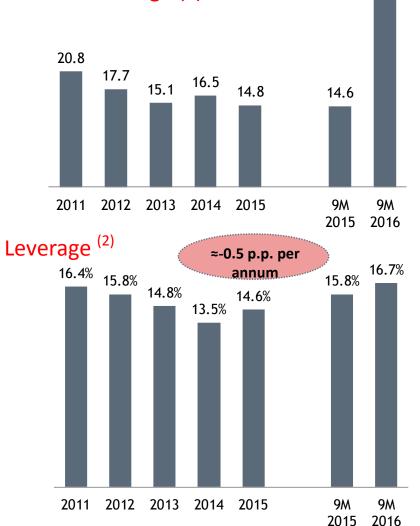
#### **INVESTOR** DAY

## **06** CAPITAL MANAGEMENT + STRATEGY

Creating shareholder value

MAPFRE has a solid and diversified capital structure with low leverage and best in class interest coverage . . . 34.5 Interest coverage (x) <sup>(1)</sup>



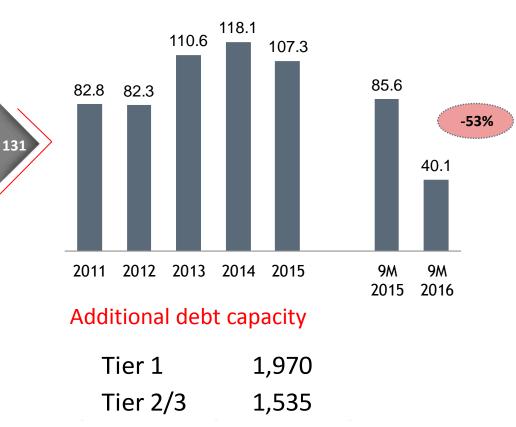


APITAL MANAGEMENT + STRATEGY

Creating shareholder value

## 06 CAPITAL MANAGEMENT + STRATEGY

... and our debt capacity and the reduced interest cost shows a very positive outlook



## Cost of debt

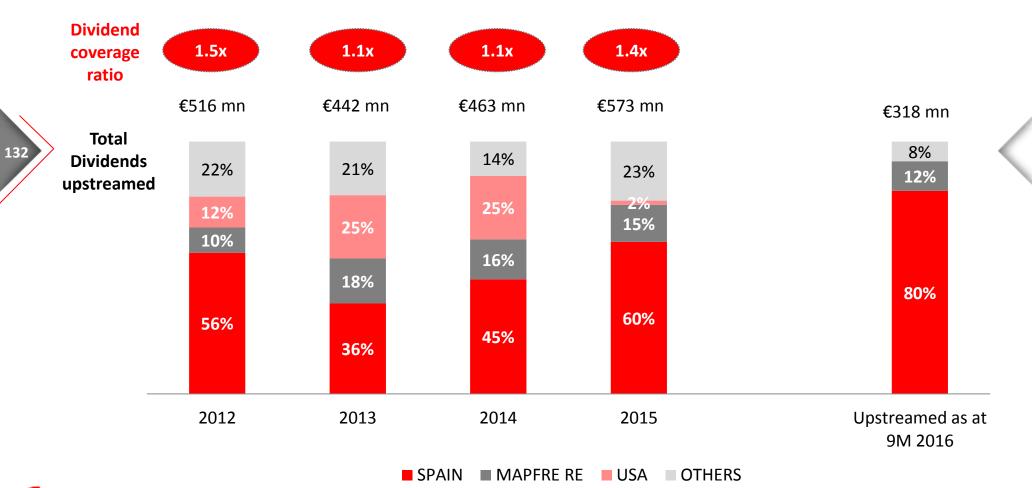
#### Million euros

Financing outlook

- Subordinated debt faces its first call option in July 2017.
- MAPFRE intends to honor next call date and refinancing the bond with a similar financial instrument to maintain current ratings and Solvency II margin.
- Exercise of call option, as well as size, timing and instrument of refinancing are subject to market conditions

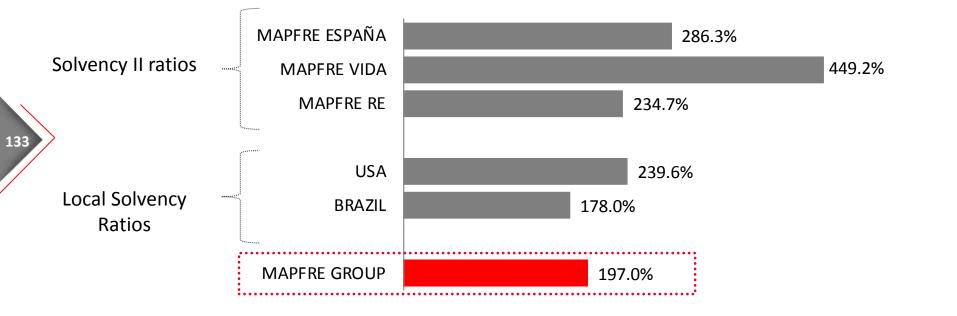
🗲 CAPITAL MANAGEMENT + STRATEGY

## Recurrent dividend upstream with major contributors in stable businesses and markets . . .



## Creating shareholder value

## ... with excellent capital positions



Data as at June 30<sup>th</sup> 2016

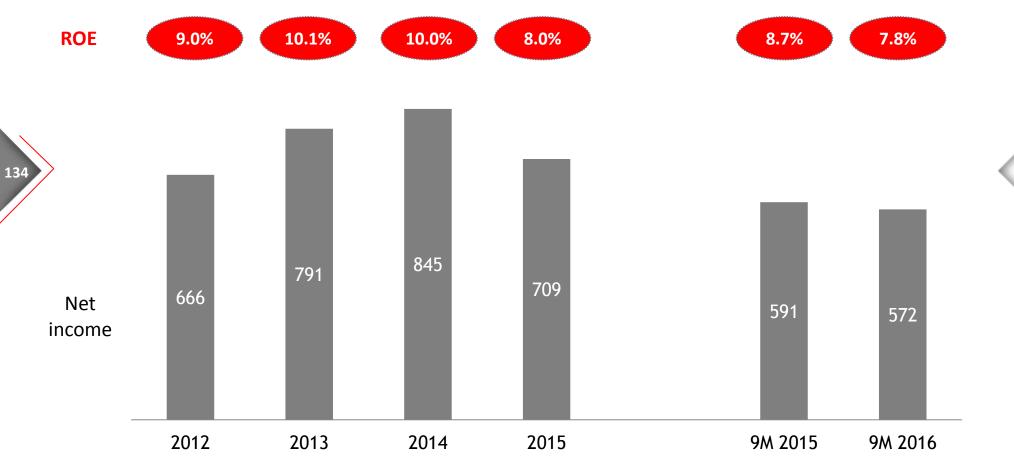
🗲 CAPITAL MANAGEMENT + STRATEGY

### **INVESTOR** DAY

## 06 CAPITAL MANAGEMENT + STRATEGY

## Creating shareholder value

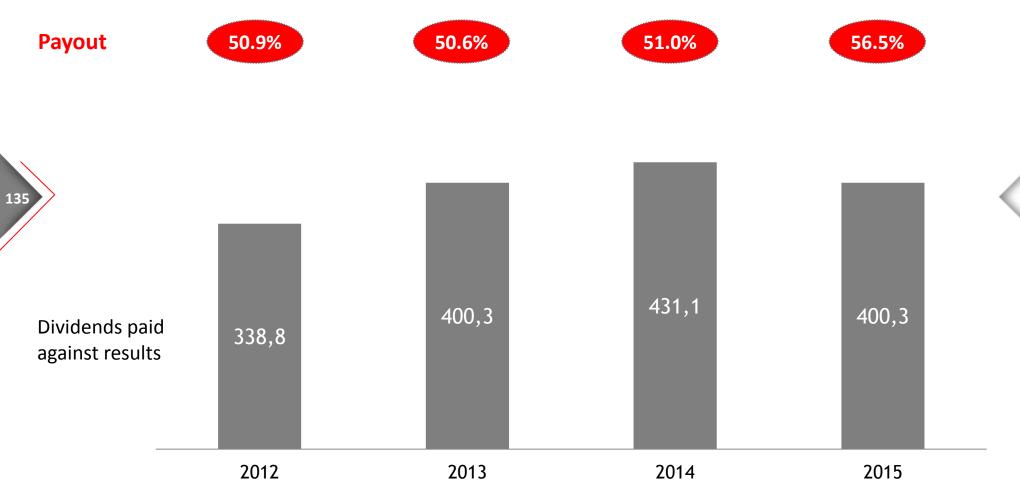
## Resilient profitability, despite adverse market conditions . . .



#### Million euros

# Creating shareholder value

## ... has allowed dividends to grow during the period



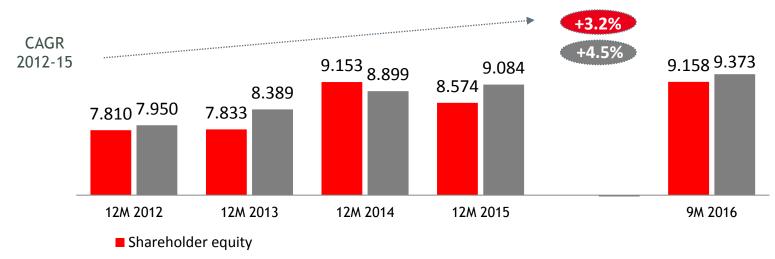
#### Million euros

#### **INVESTOR** DAY

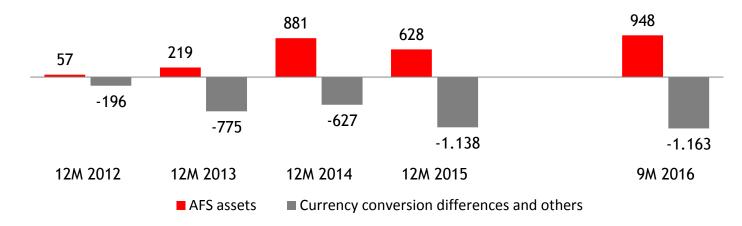
## 06 CAPITAL MANAGEMENT + STRATEGY

## Creating shareholder value

At the same time, MAPFRE has steadily grown its equity base, thanks to resilient earnings growth and the way it has managed market volatility . . .



Shareholder equity (excluding movements of AFS assets and currency conversion differences)



Million euros

136



137

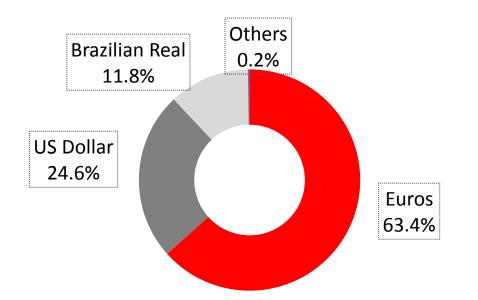
## 06 CAPITAL MANAGEMENT + STRATEGY

Creating shareholder value

MAPERE

... with a balance sheet diversification strategy which has proven successful with over 88% of net asset and liabilities denominated in strong currencies

Net assets & liabilities – breakdown by currency



Historically the low correlation between MAPFRE's main currencies and asset exposures has acted as a natural hedge

## Key takeaways

1

2

- MAFPRE is fully committed to creating value for the shareholders, by delivering growing and recurring profits, which are the main driver of sustainable dividends
- Capital levels will depends on our risk exposures
- 2.1
- Solvency II ratio of approximately 200%, including transitionals , could be adopted as a target, setting upper and lower limits for tolerance, to be determined after a full-year's experience



The Group's risk management is aimed at maintaining our current rating or higher



MAFPRE feels quite comfortable with the current leverage ratio, capital structure and cost of debt which give us stability for the next ten years

## Creating shareholder value

#### **6A** SOLVENCY + CAPITAL MANAGEMENT

#### **6B** STRATEGY

.....

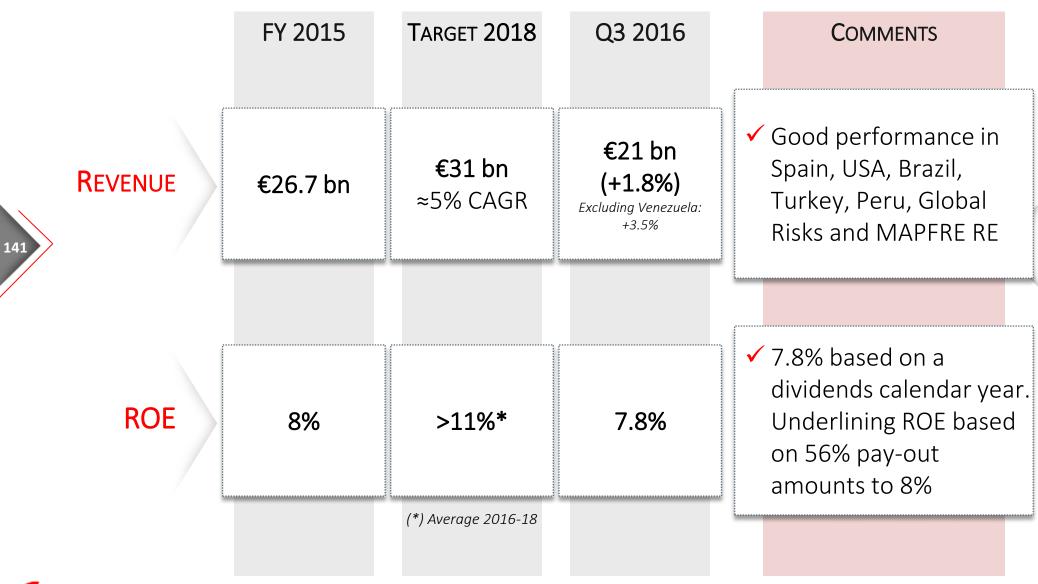


Creating shareholder value





## Creating shareholder value

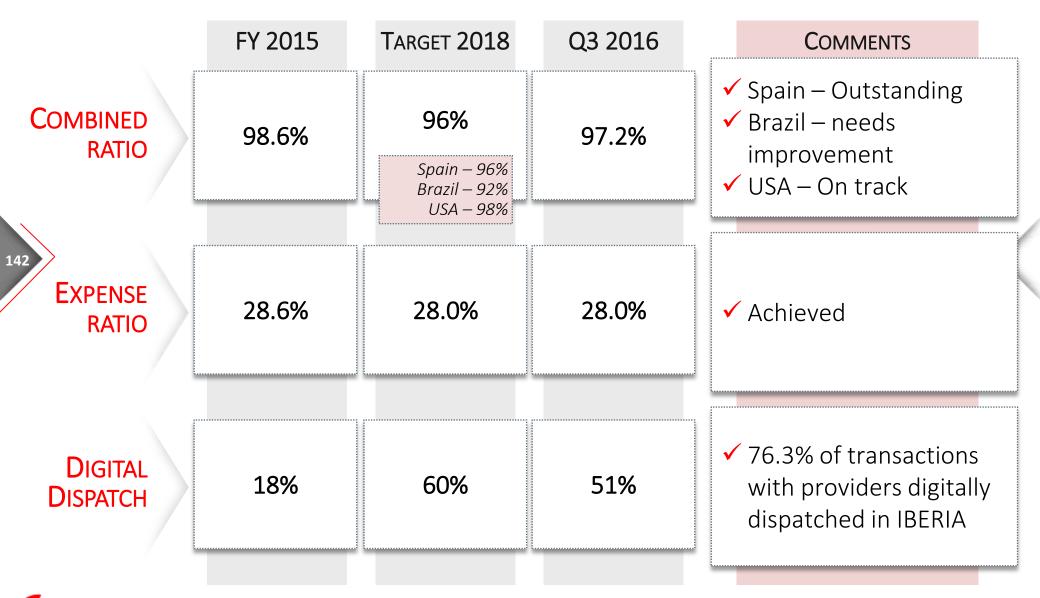


## **INVESTOR** DAY

## 06 CAPITAL MANAGEMENT + STRATEGY

Creating shareholder value

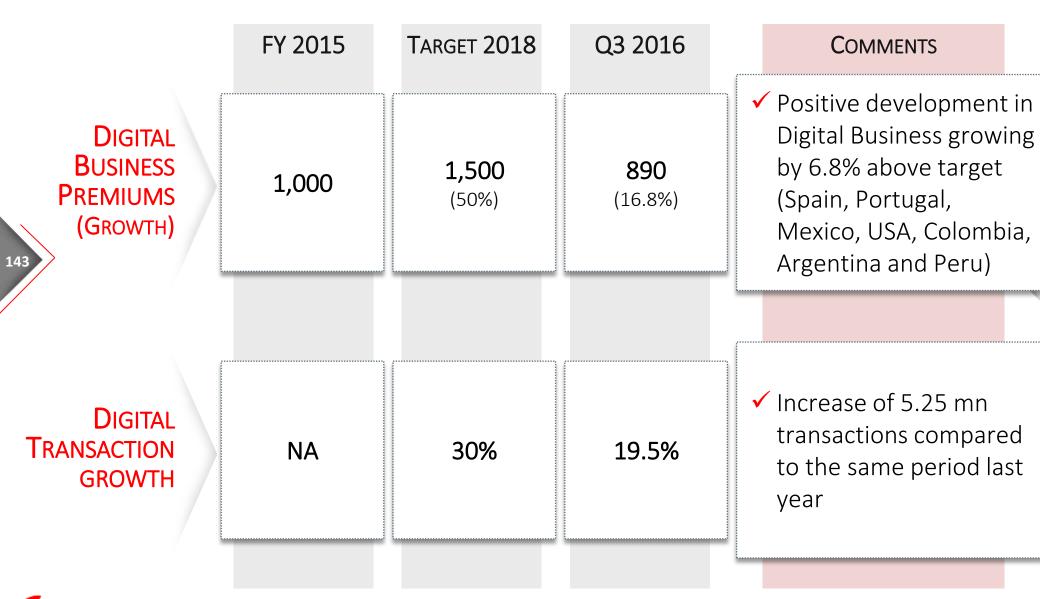
MAPFRE



### **INVESTOR** DAY

## 06 CAPITAL MANAGEMENT + STRATEGY

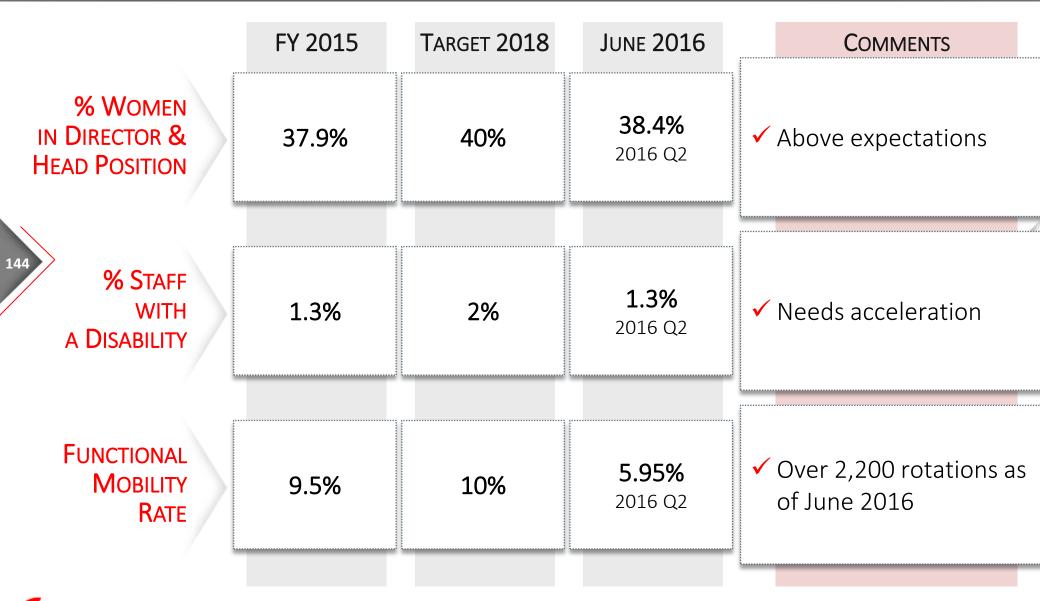
MAPFRE



📕 CAPITAL MANAGEMENT + STRATEGY

#### 06 CAPITAL MANAGEMENT + STRATEGY

#### Creating shareholder value



#### **06** CAPITAL MANAGEMENT + STRATEGY

Creating shareholder value

# IN CONCLUSION



We maintain our commitment to the set of objectives for the three-year plan, to finish in December 2018.

We are pretty sure that achieving these targets will contribute to enhancing the value for our shareholders and building a more social and sustainable organization for the future.

CAPITAL MANAGEMENT + STRATEGY

🐵 MAPFRE

# **O7** CLOSING REMARKS ANTONIO HUERTAS

**Profitable growth** on the path to delivery

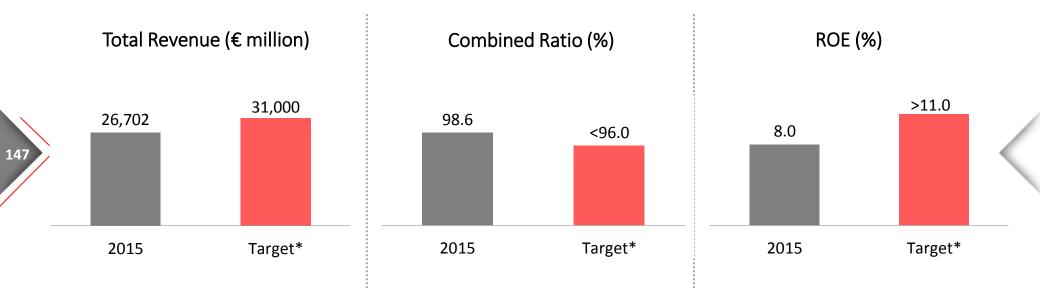


146

#### Profitable growth: on the path to delivery

Strategic Plan 2016 - 2018

#### Financial and operating targets



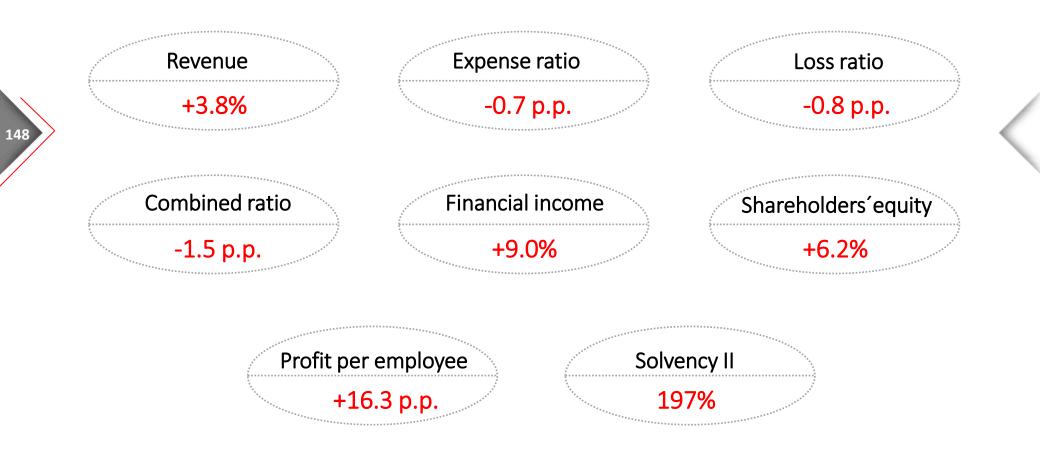
- Financial targets on track
- Project 80/20
- Excellent combined ratio performance in Spain, Brazil and the USA
- Cost containment and efficiency measures ahead of schedule
- Dividend payout target reaffirmed at 50-65%
- Commitment to employee satisfaction, mobility and diversity



### Profitable growth: on the path to delivery

# Strategic Plan 2016 - 2018

#### 2016 in figures





#### 07 CLOSING REMARKS

## Profitable growth: on the path to delivery

Current situation

Positive trends in main markets

## **SPAIN**

- Economic recovery: GDP growth >3%
- Low interest rates
- Compensation system (Baremo)

## BRAZIL

- Political stabilization
- Return to growth
- Recovery of the real
- Strength of Banco do Brasil agreement

## USA

- Winter-related losses
  - Geographic expansion
- Focus on profitable states
- Improvements in technical management



#### Profitable growth: on the path to delivery

Current situation

Positive trends in main markets



## MEXICO

- Solid presence in a market with high growth potential
- Improvements in technical management
- Strengthening of sales network
- Efficiency improvements

#### TURKEY

- Complicated political situation
- Motor tariff increases to offset higher claims
- Strong market position



Role of Fundación MAPFRE

- Private global non-profit institution
- Fundación MAPFRE is governed by its Board of Trustees
- MAPFRE's main shareholder, with a 65% stake, guaranteeing the Group's independence and shareholder stability
- Strict separation between MAPFRE and Fundación MAPFRE's business activities



Corporate governance

Significant progress in the implementation of corporate governance measures

## Institutional Business and Organizational Principles

- Rigorous separation between MAPFRE and Fundación MAPFRE's business activities
- Independent and professional business management
- Ethical, transparent and socially committed action
- Professional development based on effort and personal merit

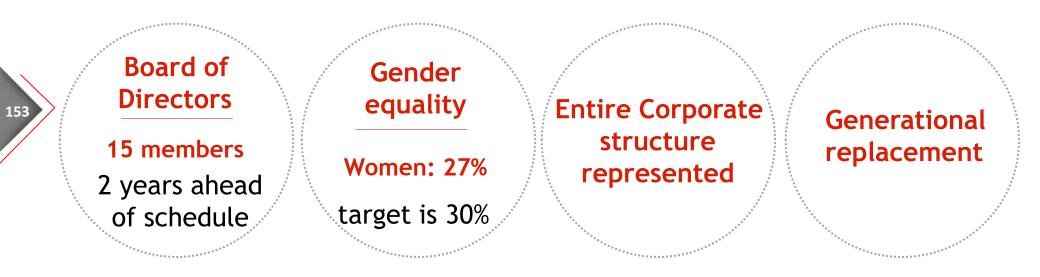




#### Profitable growth: on the path to delivery

Corporate governance

Recent changes to the Board of Directors





#### **07** CLOSING REMARKS

### Profitable growth: on the path to delivery

#### Shareholder trust



Enhance data quantity and quality Develop a relations plan for our shareholders



**07** CLOSING REMARKS

Profitable growth: on the path to delivery

MAPFRE's social commitment



# A socially responsible Company committed to our environment, our clients, and our entire organization



#### Profitable growth: on the path to delivery

#### MAPFRE's social commitment



# 650 activities in 30 countries 17 million beneficiaries in 2015



Profitable growth: on the path to delivery

MAPFRE's social commitment

# Commitment to Active Transparency Plan





Transparency is the best way to develop TRUST

Commitment against climate change



Included in the Global Climate A-List Carbon Disclosure Project / COP21 Pact



#### 07 CLOSING REMARKS

Profitable growth: on the path to delivery

MAPFRE's social commitment

# Commitment to being a better employer



Great Place to Work Equal opportunity employer

# Commitment to volunteering



# 765 activities in 23 countries 4,400 employees

