

## **Key Business Figures in 9M-2022**



- Health & Safety and ESG as a key elements in the pursuit of business excellence. Talgo installing photovoltaics systems for self-consumption in all facilities.
- Successfully reshaping Talgo's operational strategy to address current macro and geopolitical landscape and its impact in raw materials, inflation and supply chain disruptions.
- Gaining commercial momentum ahead of 2023.



- Quarterly revenues reflecting increasing manufacturing activity.
- High quality backlog reflected in stable margins.

	9M-2022
Revenues	€352.2 m
aEBITDA	€38.5 m
aEBITDA Mg.	10.9%
Net income	€9.1 m



5) Times LTM Adjusted ERITDA

- Outlook for 2022 confirmed.
- Guidance is subject to the stabilisation of still highly volatile **exogenous factors** (macroeconomic and geopolitical).

9M-2022

Accident freq.1 Severity<sup>2</sup>

8.99 0.22

Backlog

€2,771 m

Order intake

€291 m<sup>3</sup>

net income

FY-2022

Revenues

32%4

aEBITDA mg.

c. 11.0%

NFD

2.5x<sup>5</sup>

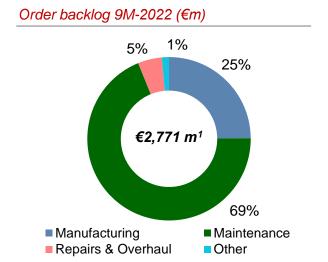
<sup>1)</sup> Accident frequency rate: Includes Talgo FTEs in Spain. Industrial accidents per million man-hours worked. FTEs (Full Time Equivalent Employees).

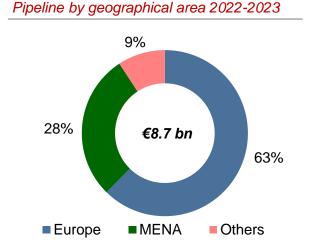
<sup>2)</sup> Severity rate: Number of working days lost per 1,000 hours worked. Talgo FTEs in Spain. 3) Includes mainly order from ENR in Egypt amounting 280 €m (not in backlog as of 9M 2022) already awarded and signed although still subject to precedent condition related to the projects financing.

<sup>4)</sup> Backlog execution in the period 2021-2022 based on FY2020 backlog figures.

## **Key Operating Figures**

- Manufacturing and overhaul projects:
  - Spanish VHS at c. 100% completed with deliveries expected in the short term subject to test phases.
  - o DB (Germany) and ENR (Egypt) projects as the main activity growth drivers for the following quarters.
  - DSB project (Denmark) and RENFE locomotives in initial phases with prospects for increased activity in 2023.
- Maintenance services in line with expectations in all geographies and providing stable and inflation indexed revenues.
- Commercial activity gaining momentum:
  - Global transport decarbonisation process with governments and clients looking towards environmental friendly and efficient transport modes.
  - Transitional pricing model with indexed rates and/or hedging strategies being imlpemented in all tenders aiming to pass on price changes to the customer and mitigate projects risks.





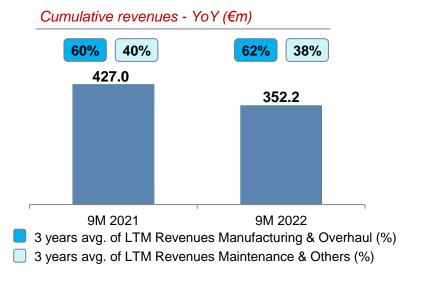
# **Key Operating Figures – New paradigm action plan**

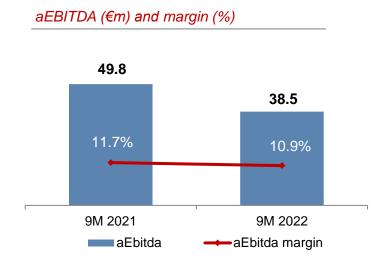
#### **Business main operating challenges Action plan** Increasing labor costs. Salary base updated for period 2021-22 (9.2%). Mitigate risks in new offers related to c. 70% of company backlog with indexation inflation and exogenous impacts. clauses (maintenance services mainly). Inflation / High volatility of raw materials prices. Negotiating inflation caps with clients to pass on raw extraordinary variations, while including passmaterials though clauses and inflation indexed prices in new tenders. Cost hedging strategies while diversifying and negotiating with suppliers seeking long-term agreements. Delays in deliveries of materials and Rescheduling manufacturing projects components. Supply adapting resources, while setting new delivery Chain Higher costs in transport due to dates with clients (Force majeure claimed in geopolitical factors and energy costs. contracts). No activities being provided in the country Activity in Russia. since all services were stopped in march 2022. Other Legal actions implemented against the client Contract termination LACMTA (USA). relevant with the corresponding suits already in place. challenges RENFE penalties (Spain) RENFE requirements already answered with disagreements and alleging force majeure, among others.



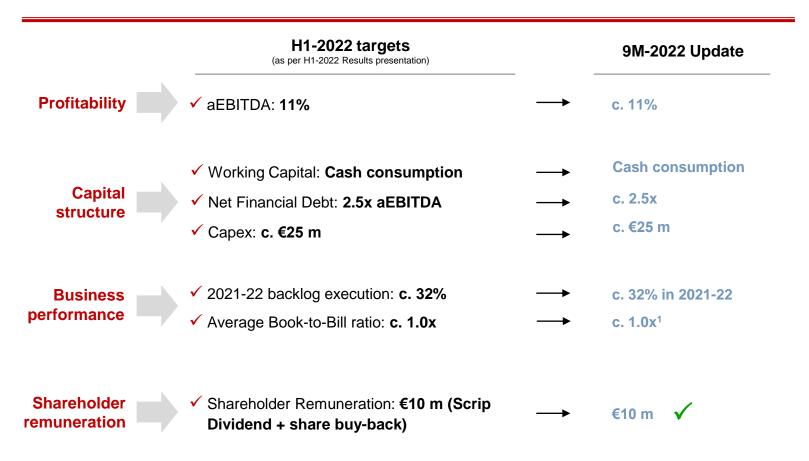
## **Key Financial Figures**

- Revenues reached €352.2 m in 9M-2022 on the back of a growing manufacturing activity and fully recovered maintenance revenues
  - Increasing manufacturing revenues driven mainly by DB (Germany), ENR (Egypt) and DSB (Denmark).
  - o International projects contributing above 70% of total company revenues.
  - Supply chain disruptions still impacting manufacturing activity by slowing down the pace of projects.
     However, improvements are already visible backed by mitigation actions implemented.
- aEBITDA amounted to €38.5 m in 9M-2022 (10.9% margin):
  - Stabilizing projects margins as a result of strong set of measures and actions to adapt the business to current challenging background ...
  - ... although risks related to inflation and delays still represents major concerns in the projects under execution.





#### **Update on FY-2022 Outlook**



Guidance for FY 2022 confirmed and subject to high macroeconomic and geopolitical risks

#### Annex - Alternative Performance Measures: definitions

- **EBITDA:** Earnings Before Interest Taxes Amortization and Depreciation ("EBITDA"). It corresponds to Net Operating Income plus amortization and depreciation. This indicator are aligned with market practice.
- EBIT: Earning Before Interest and Taxes ("EBIT"). It corresponds to Net Operating Income. This indicator are aligned with market practice.
- Adjusted EBITDA and EBIT: Adjusted EBITDA ("aEBITDA") and EBIT ("aEBIT") are Key Performance Indicator to present the level of
  recurring operational performance. Adjustments to EBITDA include non-recurring costs, primarily guarantees, redundancies and
  obsolescence. These indicators are aligned with market practice and comparable to direct competitors.
- Capex: Capital Expenditures or investments in fixed assets dedicated for the business operations. Includes capitalised development costs.
   Does not include proceeds from disposals of fixed assets.
- **Net Financial Debt:** The net cash/(debt) is defined as cash and cash equivalents less short and long-term financial liabilities, including financial leasing. Net Financial Debt excludes repayable advances with entities belonging to the Spanish Public Administration relating to R&D, which are not considered financial debt due to their recurrence and zero interest rates.
- Order backlog: The backlog represents the total amount revenues expected to be accounted in the future business based on already awarded and signed contracts. It is measured based on the value signed by contract in case of manufacturing and overhaul contracts, while maintenance contracts are based on estimates considering time and unit price. It does not consider inflation adjustments.
- **Pipeline:** the Pipeline represent the theoretical value of opportunities in which the company is working on from a commercial perspective. The represented value is an estimate, and it might vary throughout the time. It does not represent any probability nor the exact value or guidance of offers submitted by the company.
- Last Twelve Months: Last Twelve Months ("LTM") is a measurement used to calculate certain ratios based on Key Performance Indicators.



#### **Disclaimer**

This presentation has been prepared and issued by Talgo, S.A. (the "Company") for the sole purpose expressed therein. Therefore, neither this presentation nor any of the information contained herein constitutes an offer sale or exchange of securities, invitation to purchase or sale shares of the Company or its subsidiaries or any advice or recommendation with respect to such securities.

The content of this presentation is purely for information purposes and the statements it contains may reflect certain forward-looking statements, expectations and forecasts about the Company and/or its subsidiaries at the time of its elaboration. These expectations and forecasts are not in themselves guarantees of future performance as they are subject to risks, uncertainties and other important factors beyond the control of the Company and/or its subsidiaries that could result in final results materially differing from those contained in these statements.

This document contains information that has not been audited. In this sense, this information is subject to, and must be read in conjunction with, all other publicly available information.

In addition to the financial information prepared under IFRS, this presentation includes certain alternative performance measures ("APMs") for the purposes of Commission Delegated Regulation (EU) 2019/979, of March 14, 2019 and as defined in the Guidelines on Alternative Performance Measures issued by the European Securities and Markets Authority on 5 October 2015 (ESMA/2015/1415es). The APMs are performance measures that have been calculated using the financial information from Talgo, S.A. and the companies within its group, but that are not defined or detailed in the applicable financial information framework. These APMs are being used to allow for a better understanding of the financial performance of Talgo, S.A. but should be considered only as additional information and in no case as a substitute of the financial information prepared under IFRS. Moreover, the way Talgo, S.A. defines and calculates these APMs may differ from the way these are calculated by other companies that use similar measures, and therefore they may not be comparable.

This disclaimer should be taken into consideration by all the individuals or entities to whom this document is targeted and by those who consider that they have to make decisions or issue opinions related to securities issued by the Company.

In general, neither the Company or any of its subsidiaries, nor their directors, representatives, associates, subsidiaries, managers, partners, employees or advisors accept any responsibility for this information, the accuracy of the estimations contained herein or unauthorized use of the same.

