

TO THE SPANISH SECURITIES COMMISSION

Fluidra, S.A. ("**Fluidra**" or the "**Company**"), pursuant to the provisions of section 227 of Royal Legislative Decree 4/2015, of 23 October, which passed the amended text of the Securities Market Act, hereby issues the following:

OTHER RELEVANT INFORMATION

Fluidra is launching a process for the refinancing of its syndicated debt capital structure (the "**Refinancing**"), seeking to amend and extend the terms of its Credit and Guaranty Agreement initially dated as of 2 July 2018 and already amended on 28 January 2020, in order to fund working capital and for the general corporate purposes of the Company.

The Refinancing is envisaged to extend the term loan (TLB) tenure to 2029, upsize and rebalance the currency mix by including a \leq 450 million and \$750 million senior secured term loan. In addition, the working capital instruments are adjusted as follows: the senior secured revolving credit facility (RCF) is upsized to \leq 450 million and its tenure is extended to 2027 while the asset based lending facility (ABL) due in 2023 will be canceled with the proceeds of this Refinancing.

The Presentation to Lenders will take place on 12 January 2022. Said document, that will support the debt syndication process, has been published on Fluidra's website (<u>www.fluidra.com</u>) and is attached to this communication of "Other Relevant Information".


Sant Cugat del Vallès, 10 January 2022

FLUIDRA

Presentation to Lenders

12th January 2022

1 COMPANY CONFIDENTIAL



DISCLAIMER

This document is for information purposes only and does not constitute an offer to sell, exchange or buy, or an invitation to make offers to buy, securities issued by any of the companies mentioned. This financial information has been prepared in accordance with International Financial Reporting Standards (IFRS). However, as it has not been audited, the information is not definitive and may be modified in the future.

The assumptions, information and forecasts contained herein do not guarantee future results and are exposed to risks and uncertainties; actual results may differ significantly from those used in the assumptions and forecasts for various reasons.

The information contained in this document may contain statements regarding future intentions, expectations or projections. All statements, other than those based on historical facts, are forward-looking statements, including, without limitation, those regarding our financial position, business strategy, management plans and objectives for future operations. Such forward-looking statements are affected, as such, by risks and uncertainties, which could mean that what actually happens does not correspond to them.

These risks include, amongst others, seasonal fluctuations that may change demand, industry competition, economic and legal conditions, and restrictions on free trade and/or political instability in the markets where the Fluidra Group operates or in those countries where the Group's products are manufactured or distributed. The Fluidra Group makes no commitment to issue updates or revisions concerning the forward-looking statements included in this financial information or concerning the expectations, events, conditions or circumstances on which these forward-looking statements are based.

In any event, the Fluidra Group provides information on these and other factors that may affect the Company's forward-looking statements, business and financial results in documents filed with the Spanish National Securities Market Commission. We invite all interested persons or entities to consult these documents.

In order to give a better understanding of the results, we comment on 9month (defined as year-to-date ("YTD")) and last twelve months ("LTM") pro forma financial statements. Please refer to www.fluidra.com for further details on Fluidra results including quarterly disclosures reported to market.



TODAY'S PRESENTERS



Bruce Brooks CEO

- Over 30 years of experience in global consumer and industrial products industries
- Joined Zodiac as CEO in 2011 and became CEO of Fluidra at time of merger with Zodiac



Xavier Tintoré CFO

- Over 25 years experience in corporate finance in multinationals and public companies
- Joined Fluidra as CFO in 2010



AGENDA

Overview of Proposed Transaction



Company Overview



Key Credit Highlights



Strategic & Financial Objectives



Appendix – Current Trading

1. Overview of Proposed Transaction



5 COMPANY CONFIDENTIA

EXECUTIVE SUMMARY

- With global headquarters in Barcelona, Spain, Fluidra is the global leader in pool equipment and wellness solutions
- After a solid 2020 with 9% sales growth and 190bps EBITDA margin expansion, Fluidra has continued its strong performance in 2021
 - As of 3Q'21, sales up 49.1% and EBITDA up 81.6% YTD, with full year 2021 guidance of 40-45% sales growth and 25-25.5% EBITDA margin (implying a 340-390bps margin improvement)
 - Sales and EBITDA up to €2,049m and €523m (25.5% margin) respectively, for the LTM Sep'21 period
- Fluidra has executed its 2018-2022 Strategic Plan set with transformational 2018 Zodiac merger ahead of plan with all 2022 objectives expected to be met by 2021
 - Top line growth, margin expansion and working capital management has led to significant cash generation, deleveraging from 3.5x in 2017 PF for the merger to below 2x (Net Leverage) already by 2020
- Fluidra is committed to keep delivering top line growth and EBITDA margin expansion after 2021
 - At least 6% annual growth, based on structural 4-8% growth of the industry plus incremental market share and M&A
 - At least 50bps of annual margin improvement driven by Lean and Value Initiatives, operating leverage, digitization and simplification of internal operations
- · Fluidra is refinancing their existing debt and amending & extending their RCF, simplifying the capital structure
 - USD TLB to be increased from \$421m to \$750m (€650m-equiv.) with tenor extended to 7 years
 - EUR TL B to increase from €299m to €450m with tenor extended to 7 years
 - RCF to be upsized from €130m to €450m with tenor extended to 5 years
- The proceeds will be used to refinance total of €705m existing TL B debt (taking out AUD tranche), €167m drawn ABL & RCF (cancelling \$230m ABL while upsizing the RCF by €320m) and €79m of other debt (incl. promissory notes)^{(1),} pay transaction fees & expenses and add cash to balance sheet
- 2.4x / 2.0x⁽¹⁾ Total / Net Leverage based on LTM Sep'21 Consolidated EBITDA of €523m
 - Transaction is net leverage neutral

1: Current debt balance is pro forma for Taylor acquisition (EBITDA is not).

FLUIDRA

6 COMPANY CONFIDENTIAL

TRANSACTION OVERVIEW

Sources & Uses					
Sources	in €	im	Uses	in €m	
New USD TLB		50	Repayment existing TLB debt	705	
New EUR TLB	45	50	Repayment existing ABL & RCF	167	
	Currency mix in line with EPITDA breakdown DE		Repayment other debt	79	
	Currency mix in line with EBITDA breakdown PF		OID & Other fees	11	
	for new acquisitions, providing natural FX hedge		Cash	138	
Total	1,1(00	Total	1,100	

Pro-Forma Capital Structure									
	Balance (3Q'21) (1)			PF Balance			Terms		
In €m	Amount	% of Total	x EBITDA	Adj.	Amount	% of Total	x EBITDA	Pricing	Tenor
Cash	(92)	(1.2%)	(0.2x)	(138)	(230)	(3.0%)	(0.4x)		
RCF (limit: €450m)	130	1.7%	0.2x	(130)				[•]	5 years
ABL	37	0.5%	0.1x	(37)					
EUR TLB	299	3.8%	0.6x	151	450	5.8%	0.9x	[•]	7 years
USD TLB	361	4.7%	0.7x	289	650	8.4%	1.2x	[•]	7 years
AUD TLB	45	0.6%	0.1x	(45)					
Total First Lien Debt	872	11.2%	1.7x	228	1,100	14.2%	2.1x		
Promisory notes	75	1.0%	0.1x	(75)					
Other debt	4	0.1%	0.0x	(4)					
Leasings	162	2.1%	0.3x		162	2.1%	0.3x		
Total Debt	1,113	14.3%	2.1x	149	1,262	16.2%	2.4x		
Net Total Debt	1,021	13.2%	2.0x	11	1,031	13.3%	2.0x		
Market cap (as of 30th Sept 2021)	6,739	86.8%	12.9x		6,739	86.7%	12.9x		
Total Capitalisation	7,760	100.0%	14.8x	11	7,771	100.0%	14.9x		
TM Sep-21 Consolidated EBITDA			523				523		

1: Current debt balance is pro forma for Taylor acquisition (EBITDA is not).

INDICATIVE TERM SHEET

Instrument:	Term Loan B					
Borrower:	Zodiac Pool Solutions LLC	Fluidra Finco SLU				
Amount:	\$750m	€450m				
Purpose:	Refinance existing indebtedness and pay transaction fees & expenses					
Currency:	USD	EUR				
Tenor:	7 years					
Amortisation:	0.25% per quarter					
Indicative Pricing:	[•]	[•]				
Floor (%):	0.50%	0%				
OID:	[•]					
Call Protection:	101 soft call for 6 months					
Financial Covenant:	None					
Governing Law:	New	York				

TRANSACTION TIMETABLE

	January 202	22					
	М	т	W	т	F	S	S
						1	2
	3	4		6	7	8	9
	10	11	12	13	14	15	16
	17	18	19	20	21	22	23
	24	25	26	27	28	29	30
	31						
			Process Date		UK / US /	Spain public holid	lays
Date	Key Ev	ent					
Monday, 10 th January	 Laur 	ich of Term Lo	an B Refinanci	ing			
Wednesday, 12 th January	 Lend 	ler Presentatio	n				
Friday, 21 st January	 Pricit 	ng and Allocat	ion				

2. Company Overview



10 COMPANY CONFIDENTIA

FLUIDRA AT A GLANCE

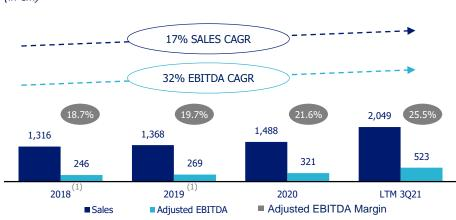
Overview

- Global leader in pool equipment and wellness solutions with strong position in all relevant markets
- Global headquarters in Barcelona (Spain), and North American headquarters in San Diego (California)
 - Fluidra today is the result of the merger in 2018 of Fluidra and Zodiac (58%/42%)
- Listed on the Spanish Stock Exchange, with a market capitalisation of €6bn+
- Present in over 45 countries with over 7,000 employees
- Owner of some of the industry's most recognized and trusted brands, including Jandy®, AstralPool®, Polaris®, Cepex®, Zodiac®, CTX Professional® and Gre®, amongst others
- Global R&D leader, with strategic investments in innovation in its core
- €2.0bn Sales and €523m EBITDA as of LTM Sep'21



Current Shareholder Structure





Global & Balanced Presence

Sales by geography 9M 2021A Rest of the World Rest of Europe – 19% 38

Southern Europe

1: IFRS-16 adjusted

FLUIDRA

North America

3. Key Credit Highlights



12 COMPANY CONFIDENTIA

GLOBAL LEADERS IN A RESILIENT GROWTH INDUSTRY

Attractive industry with sustainable growth driven by aftermarket, and low price elasticity

- · Large installed base drives annuity-like after market
 - Positive industry dynamics: new pool construction feeds ever growing installed base
 - Step change in consumer trends with increasing tendency towards outdoor living
 - · Low price elasticity with ability to pass inflation to the end customer

Global leader based on unique footprint, go-to-market and offering

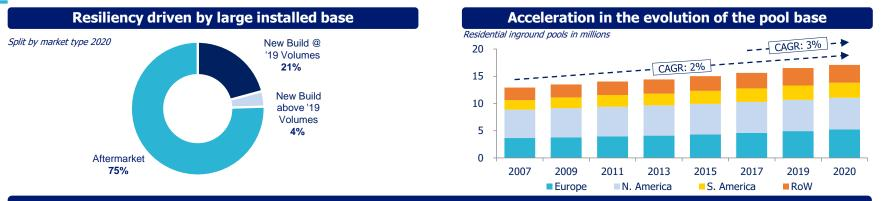
- · The largest and more diversified player globally
- · Operates across the value chain with an adapted regional model
- · Core competence in innovation and connectivity defends market position and drives future growth
- Sharp focus on ESG backed by strong culture and team committed to sustainable industry leadership
- Disciplined M&A strategy in a largely fragmented market

Strong Financial and Operating Performance with a Resilient Business Model and High Cash Conversion

- Strong sales growth with resilient business model: 6.7% top line CAGR (FY18A-FY21E)
- Enhancing margins through operating efficiencies: >650 bps EBITDA margin expansion (FY18A-FY21E)
- Very strong cash conversion and returns dynamics
- · Balanced FX exposure matching debt profile

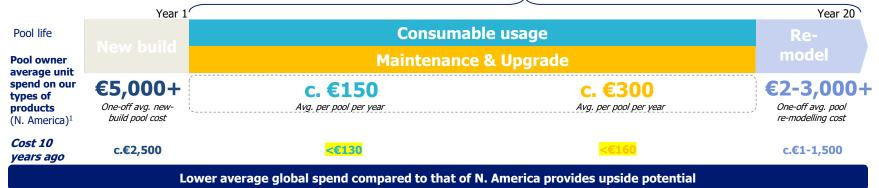
FLUIDRA

1 SUSTAINABLE LONG TERM GROWTH SUPPORTED BY INCREASING INSTALLED BASE



Life of residential pool & renewal cycle – leading to highly predictable unit economics

Aftermarket



1: Prices for inground pools at manufacturer level

1 TOTAL ADDRESSABLE MARKET WELL-DIVERSIFIED BY SEGMENT



€2.9bn

c.94% Residential / c.6% Commercial



€2.8bn

c.74% Residential /

c.26% Commercial







€4.2bn

c.89% Residential / c.11% Commercial







€1.6bn

c.91% Residential / c.9% Commercial

Increasing Fluidra's ability to gain market share in all the pool industry's verticals

€11.5bn Total Addressable Market

1 STEP CHANGE IN CONSUMER TRENDS ACCELERATING GROWTH DRIVERS

Market Dynamics & Drivers

Market



Large installed pool base with accelerating growth

Average selling price continues to grow

Innovation driving consumer demand for an upgraded pool experience

Despite step change, new construction below longterm historic average in USA, Spain & below peak globally

Pre 2011 pool



Step Change Consumer trends

Flight to suburbs globally and in the USA to the sunbelt

Increasing tendency towards outdoor living

Pool as the anchor to the backyard experience

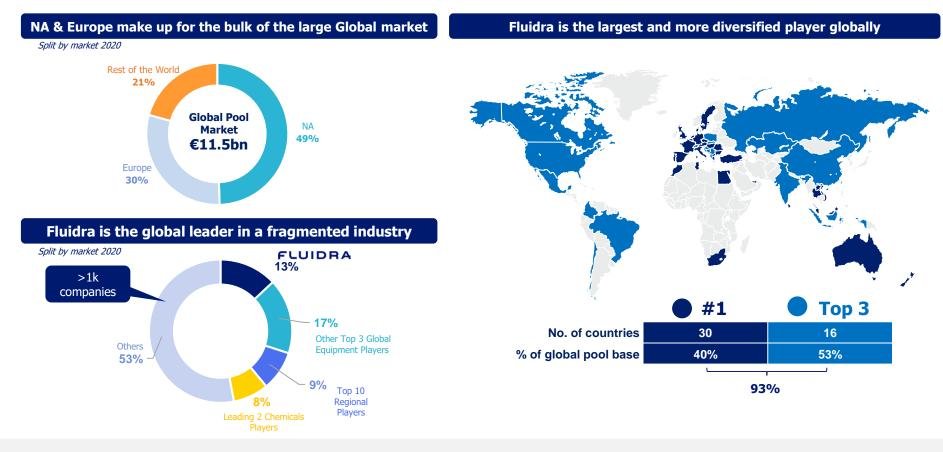
Strong equity in housing and consumer willingness to invest in their largest asset

Pool unit value has grown > 60% in recent years and Fluidra's participation more than 2x

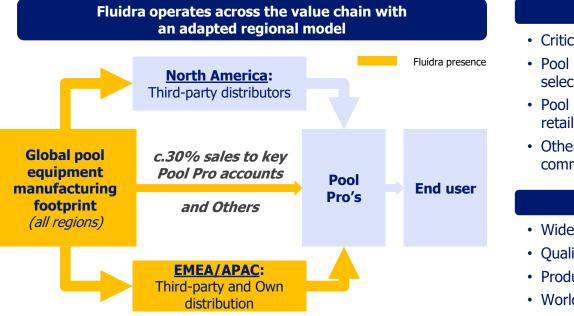


Present day pool

2 LARGE GLOBAL MARKET – HIGHLY FRAGMENTED & LED BY FLUIDRA



2 B2B MODEL WITH ADAPTED GO TO MARKET ACROSS GLOBE



Significance of Pool Pro

- Critical route to market > 70% of channel share
- Pool Pro is key decision-maker for product selection and service delivery
- Pool Pro can be a builder, maintainer, repairer, retailer or a combination of the above
- Others includes mass market and non-pool ecommerce players

Why Fluidra "owns" the Pool Pro

- Widest product offering
- Quality branded products
- Product availability
- · World class technical and aftersales service
- Leading loyalty and marketing programs

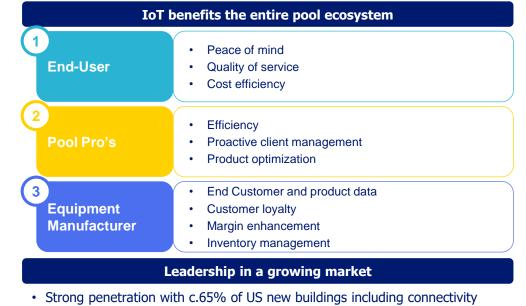
Long-lasting relationships built on trust and reliability



2 LEADERSHIP IN INNOVATION AND CONNECTIVITY

- R&D capability with >200 engineers and >1,400 patents
 - 3x more patents than the next industry player
- Robust product roadmap based on our key criteria
 - Improving quality and user experience
 - Technology focused on increasing energy efficiency and sustainability
 - Global range expansion
 - Industry leader in connected pools (IoT)

R&D / Sales¹ 1.7% CapEx / Sales¹ ~3.0%



- Accelerating demand with >35% CAGR18-20 in number of connected users
- Clear leader in connected equipment >40% over next competitor

Proven history of innovation helps us outgrow the market

1: 2020 figures pre CMP

2 SUSTAINABLE POOL SYSTEMS DRIVE REPLACEMENT CYCLE



Old vs New: Efficiency Comparison

Old		Tota	ls Compa	rison	% savings		New
2 Single-speed pumps	5000W	5.45KW avg	Power	1.6KW avg	71%	2 VS pumps	1400W
 1 Incandescent light	300W					3 LED lights	144W
Plumbing head loss	150W	3 PPM avg	Chlorine	1.5 PPM avg	50%	VersaPlumb head loss	40W
Traditional chlorine		>680 liter		38 liter loss	94%	Salt + Mineral sanitizers	
No cover		loss per week	Water	per week	3470	Automatic cover	





2021 score: 24.6/100 (medium risk) **2020 score: 31.7/100** (high risk) **2019 score: 40.3/100** (severe risk)

S&P Global

2020 score: 69/100

E-Profile (30%) → (69/100) S-Profile (30%) → (67/100) G-Profile (40%) → (70/100)

Preparedness: Adequate

CLARITY AI

2021 score: 72/100 → (vs. 62/100 in 2020)

Environmental 2021 (**77**/100) \rightarrow vs. (58/100) in 2020 Social 2021 (**70**/100) \rightarrow vs. (60/100) in 2020 Governance 2021 (68/100) \rightarrow vs. (68/100) in 2020



2020 & 2019 rating: BBB



2021 score: B- & 2020 score: C



FTSE4Good

Fluidra is part of this **index** that **requires compliance with a series of ESG criteria**, in addition to reaching certain levels of capitalization

informe **reporta**

2021 ranking: 7/116 → (vs. 14/114 in 2020)

Analyzes the quality of the information available to stakeholders of Madrid Stock Exchange listed companies, assessing the effort made by companies to communicate beyond mere legal compliance

2 A ROBUST SUSTAINABILITY STRATEGY WITH CLEAR COMMITMENTS



Mission: TO CREATE THE PERFECT POOL & WELLNESS EXPERIENCE RESPONSIBLY

Vision: To enhance lives through innovative and sustainable solutions that transform the way people enjoy water for recreation and health



Carbon neutral

Be a **carbon neutral** company in 2027 (Scope 1 & 2) and by 2050 (Scope 3)

Products

Have >80% of product sales classified as **ESG friendly**¹ in 2035

Currently >50% of product sales already qualify as ESG friendly



64.9

17 PARTNERSHIPS FOR THE GOALS

*

6 CLEAN WATER AND SANITATION

Social

Zero net wage gap

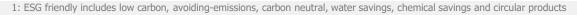
Equal pay for equal work between men and women by 2024

Employee engagement

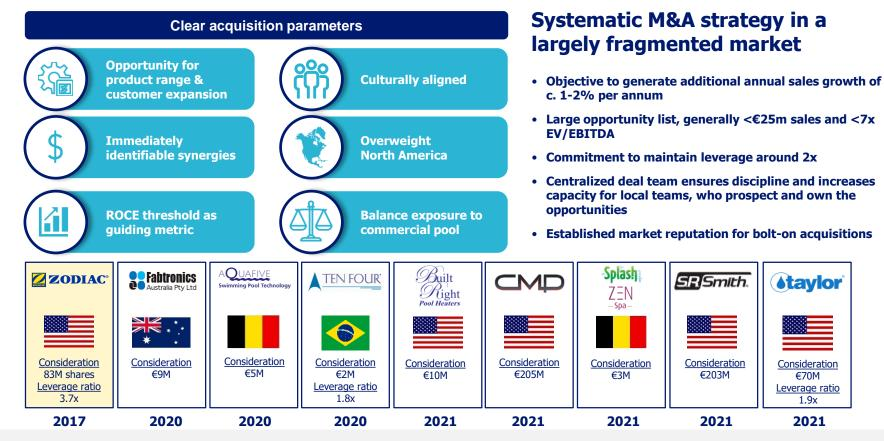
Reach an **engagement of >80%** in the employee survey by 2025

Pool social action Fluidra Foundation: Benefit to 1M people through our social action by 2030





2 M&A TRACK RECORD: DISCIPLINED AND VALUE ACCRETIVE PROCESS



FLUIDRA Leverage ratios are PF for Taylor and year-end for the rest.

WORLD CLASS AND COHESIVE TEAM OF INDUSTRY AND FUNCTIONAL EXPERTS

Over 25 years of experience in the sector Fluidra's CEO since 2006 and Executive Chairman since 2016 Managing director of Fluidra Group since its inception in 2002



Xavier Tintoré CFO

Joined legacy Fluidra in 2010

Over 25 years experience in corporate and finance in multinationals and public companies



Joined legacy

Zodiac in 2010

Over 30 years of

business, sales

and operating

experience

Troy Franzen Stephen Matysiak APAC General Manager North America General Manager

> Joined legacy Zodiac in 2002

Over 25 years of business, sales and operating experience

Carlos Franguesa EMEA General Manager

Eloi Planes

Executive Chairman

Joined legacy Fluidra in 2007

Over 30 years of business, sales and operating experience



Bruce Brooks CEO



Joe Linguadoca **Operations Global** Director

> Joined legacy Zodiac in 2012

Over 25 years of operating experience in manufacturing and consumer

durables



industrial

products industries

various general management roles Joined legacy Zodiac as CEO in 2011

Martí Giralt FMFA FMD Director

Joined legacy Fluidra in 2013

Over 30 years of operations and management experience



Over 30 years of experience in global consumer and

Previously spent over 20 years at Stanley Black & Decker in

Keith McOueen R&D Global Director

Joined legacy

Zodiac in 1995

Over 30 years of

engineering and

operations

experience

Amalia Santallusia HR & ESG Global Director

> Joined Fluidra in 2019

Over 25 years of experience in managing HR departments

An average of c.30 years of experience in the sector and c.13 years in Fluidra¹

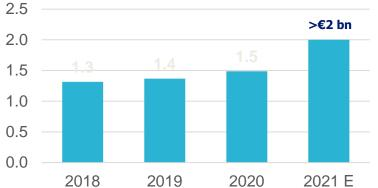
1: Includes years at Zodiac before the merger



3 PROVEN TRACK RECORD OF GROWTH AND MARGIN EXPANSION - SET TO CONTINUE

A Story of Growth, Accelerated in 2021

(€bn Sales)



Strategic focus

- Accelerate growth in North America
- Leverage platform in Europe and Southern Hemisphere
- Increase exposure to Commercial market
- Higher avg. ticket driven by innovation, IoT and sustainable products

25%

27%



Proven Margin Expansion

Incremental Levers

- Lean and Value Initiatives to reduce COGS
- Operating leverage with fixed costs representing c.60%
- M&A cost synergies
- Simplification

1: 2018 adjusted for IFRS16 implementation considering 2019 lease volume

FLUIDRA

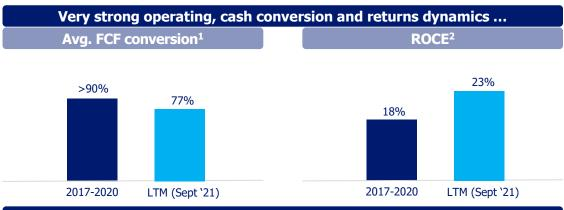
25 COMPANY CONFIDENTIAL

25.0% -

25.5%

(Adjusted EBITDA % Sales)

3 HIGH QUALITY CASH RETURNS ON INVESTMENT – SET TO IMPROVE FURTHER



... generate resources to reinvest in growth and optimise funding structure



- Delivering Growth & Quality of Returns
 - Fluidra leads a fast-growing industry
 - And generates high-quality, repeatable returns
 - Our model is a "Best-of-Breed" longterm value creator / Compounder

• We are Committed to

- Financial policy of around 2x leverage
- Further value-accretive investment
- Compounding value-creation for shareholders (systematic ROCE>WACC)
- Appropriate and attractive cash returns to shareholders

1: FCF calculated as adjusted EBITDA – Capex +/- Changes in Operating Working Capital. FCF conversion calculated as FCF/ Adj. EBITDA

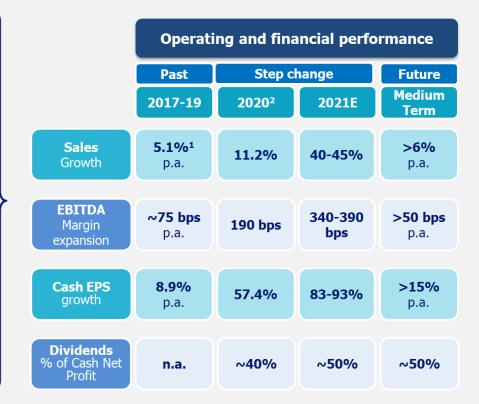
FLUIDRA 2: ROCE is defined as adjusted EBITA / Cash Equity. Cash Equity includes (€527M) adjustment to reflect delta in between 6 months average share price

pre-merger announcement (€7.37 p.s.) and share price pre closing (€13.72 p.s.) times 83 million issued shares

4. Strategic & Financial Objectives

MEDIUM-TERM STRATEGIC & FINANCIAL OBJECTIVES SUMMARY

Growth	 > Industry, leveraging global footprint Focus on North America expansion Drive by innovation, IoT, Commercial Pool
Margin Expansion	 Continued execution – Simplify / Lean / Digitalize Scale central functions of global platform Optimize brand & sales channel management
Cash Generation &	Tight focus on WC and Capex controlEnsure cash conversion remains high
Leverage	Leverage +/- 2x may vary temporarily with inorganic growth



1: As reported growth of 3.1% increases to 5.1% on constant currency and perimeter, including Aquatron's remedy implementation 2: At constant FX

28 COMPANY CONFIDENTIAL

5. Appendix - Current Trading



29 COMPANY CONFIDENTIA

CURRENT TRADING UPDATE & 2021 OUTLOOK

€M	YTD 3Q21	Evol. 21/20	Const. FX & Perimeter
Sales	1,703.8	49.1%	41.4%
EBITDA	450.5	81.6%	86.2%
EBITDA margin (%)	26.4%	470 bps	-
EBITA	399.9	97.9%	105.4%
Cash EPS	1.45	129.7%	138.8%
Operating Net Working Capital	305.2	26.4%	3.0%
Net Debt	933.2	59.9%	55.4%

	2021 Guidance	Key Assumptions
Sales growth	40% - 45%	As reported growth rates including already executed M&A,
EBITDA margin	25.0% - 25.5%	which contributes 10%+ growth
		Not assuming any COVID-19 resurgence shut-downs
		No major disruptions in the supply chain
Cash EPS growth	83% - 93%	Tax rate of c. 25%
5		Assuming current FX rates

Key Commentary

- Strong growth across all regions YTD, confirming step change in the industry after 2020 growth
- Excellent operating leverage driven by Gross Margin expansion, with read-through into EPS
- Management is confident on delivering a solid Q4 despite challenging supply chain and inflationary environment
- Momentum continues for New Builds demographics, strong Aftermarket driven by average ticket increase, Commercial Pool recovery and M&A
- Upgrading our 2021 sales growth guidance on the back of strong demand from 37% - 42% to 40% - 45%

CURRENT TRADING UPDATE

		%		%	Evol.	Const. FX &
YTD €M	2020	Sales	2021	Sales	21/20	Perimeter
Southern Europe	395	35%	519	30%	31.6%	31.4%
Rest of Europe	240	21%	326	19%	35.7%	32.5%
North America	339	30%	645	38%	90.5%	71.7%
Rest of the World	170	15%	213	13%	25.8%	19.9%
Total	1,143	100 %	1,704	100%	49.1%	41.4%

YTD €M	2020	% Sales	2021	% Sales	Evol. 21/20
Pool & Wellness	1,110	97 %	1,662	98%	49.7 %
Residential	823	72%	1,296	76%	57.4%
Commercial	68	6%	83	5%	21.9%
Pool Water Treatment	157	14%	199	12%	26.8%
Fluid Handling	62	5%	85	5%	36.6%
Irrigation, Industrial & Others	33	3%	42	2%	26.8%
Total	1,143	100%	1,704	100%	49.1%

Key Commentary

- YTD sales growth largely driven by excellent sell-through rate of c.90% in North America
- Acquisitions represent c.€98m of North American sales growth
- YTD results in Europe benefit from a low base of comparison because of the full lock down in Q2 2020; however, have recovered well to exceed pre-pandemic levels
- Rest of the World showed robust growth YTD, helped by the solid performance across the Southern Hemisphere despite Commercial still weak in Asia
- Growth in the Pool & Wellness business unit was bolstered by outperformance in Residential, which benefited from continuous, robust demand from the work-from-home trend
- Having felt the worst effects of COVID-19, Commercial pool has recovered well, supported by recent acquisitions

CURRENT TRADING UPDATE (cont'd)

€M	2020	2021	€ Evol. 21/20
Reported EBITDA	234.6	414.7	180.1
Net Interest Expense Paid	(28.4)	(24.4)	4.0
Corporate Income Tax Paid	(29.7)	(66.2)	(36.6)
Operating Working Capital	26.1	(43.5)	(69.6)
Other Operating Cash Flow	21.1	36.0	14.9
Operating Cash Flow	223.8	316.6	92.8
Capex	(25.0)	(39.2)	(14.2)
Acquisitions / Divestments	(19.0)	(426.1) ⁽¹⁾	(407.1)
Other Investment Cash Flow	(0.8)	1.1	1.8
Net Investment Cash Flow	(44.8)	(464.2)	(419.4)
Lease Liability Payments	(15.5)	(17.9)	(2.4)
Treasury Stock	(0.1)	(86.2)	(86.1)
Dividends and Others	(1.4)	(36.4)	(35.0)
Financing Cash Flow	(17.0)	(140.5)	(123.6)
Free Cash Flow	162.0	(288.2)	(450.2)
Prior Period Net Debt	756.8	581.9	(174.9)
FX & Lease Changes	(11.1)	63.2	74.3
Free Cash Flow	(162.0)	288.2	450.2
Net Debt	583.6	933.2	349.6
Net Leases	(115.1)	(161.8)	(46.7)
Net Financial Debt	468.5	771.4	302.9

Key Commentary

- Excellent Operating Cash Flow performance in Q3, mainly driven by operating performance.
- Investment Cash Flow is €419M higher than last year due to the acquisitions of S.R. Smith, CMP and BuiltRight.
- Purchase of Treasury Stock to fund our Long Term Incentive Plan.
- Lower Leverage ratio despite strong inorganic activity, from 1.9x in Q3 2020 to 1.8x in Q3 2021 (based on actual LTM EBITDA).

(1) Includes €52.8M and €5.6M of cash used to cancel CMP and S.R. Smith's pre-takeover debts, respectively.

LTM EBITDA RECONCILIATION

€M	Sept 2021 LTM
Net Profit attributed to equity holders of the parent company	240.8
Income tax expense	75.2
Finance income	(4.2)
Finance costs	42.2
Exchange gains / (losses)	3.7
Depreciation & Amortization expense & impairment	120.7
Minority interest	3.8
Reported EBITDA	482.1
Integration related and other non-recurring expense	15.8
Share based payment expense	23.7
Run rate synergies	1.9
Profit/Loss from sale of subsidiaries	(0.3)
EBITDA October 2020 – September 2021	523.2

THANK YOU FOR YOUR ATTENTION!

FLUIDRA

34 COMPANY CONFIDENTIAL