

Pursuant to article 227 of the Spanish Securities Market Act (texto refundido de la Ley del Mercado de Valores aprobado por el Real Decreto Legislativo 4/2015, de 23 de octubre), Inmobiliaria Colonial, SOCIMI, S.A. ("Colonial" or the "Company") hereby discloses the following

#### RELEVANT INFORMATION ("OTRA INFORMACIÓN RELEVANTE")

Following the Relevant Information published on the 11<sup>th</sup> of November 2024, with the registered number 31306, Colonial publishes the documentation to support the presentation to analysts and investors corresponding to the Third Quarter Results of 2024 that will be held today Thursday 14th of Novembre 2024 at 18:30 (CET) through a webcast.

The conference connection details are the following:

SPAIN (Madrid) +34 917 91 85 80

FRANCE (Paris) +33 172 00 1700

GERMANY (Munich) +49 891 436 7081

NETHERLAND (Amsterdam) +31 20 795 2680

UK (London) +44 20 3428 1388

USA (New York) + 1 917 444 9040

Conference ID: 345632

The presentation can be followed in real-time via webcast with audioconference through the following link:

#### Inmobiliaria Colonial - 3rd Quarter 2024 Results

In addition, the presentation will be available on the website of the company.

In Madrid, November 14, 2024

## Colonial

## sustainalytics #1 IBEX\*

## 2024 Third Quarter Results





### **DISCLAIMER**

By attending this presentation and receiving this document, you are agreeing to be bound by the following limitations. Any failure to comply with these restrictions may constitute a violation of applicable securities laws and/or may result in civil, administrative or criminal liabilities.

This document is strictly confidential and is being furnished to you solely for your information. It may not be reproduced, or redistributed to any other person, and it may not be published, in whole or in part, for any purpose.

The information contained in this presentation ("Presentation") has been prepared by Inmobiliaria Colonial, SOCIMI S.A. (the "Company") and has not been independently verified and will not be updated. No representation, warranty or undertaking, express or implied, is made as to, and no reliance should be placed on, the fairness, accuracy, completeness or correctness of the information or opinions contained herein and nothing in this Presentation is, or shall be relied upon as, a promise or representation. None of the Company nor any of its employees, officers, directors, advisers, representatives, agents or affiliates shall have any liability whatsoever (in negligence or otherwise, whether direct or indirect, in contract, tort or otherwise) for any loss howsoever arising from any use of this Presentation or its contents or otherwise arising in connection with this Presentation.

This Presentation is for information purposes only and is incomplete without reference to, and should be viewed solely in conjunction with, the oral briefing provided by the Company and the Company's publicly available information. The information and opinions in this presentation are provided as at the date hereof and subject to change without notice. It is not the intention to provide, and you may not rely on these materials as providing, a complete or comprehensive analysis of the Company's financial or trading position or prospects.


This Presentation does not constitute investment, legal, accounting, regulatory, taxation or other advice and does not take into account your investment objectives or legal, accounting, regulatory, taxation or financial situation or particular needs. You are solely responsible for forming your own opinions and conclusions on such matters and for making your own independent assessment of the Company. You are solely responsible for seeking independent professional advice in relation to the Company. No responsibility or liability is accepted by any person for any of the information or for any action taken by you or any of your officers, employees, agents or associates on the basis of such information.

This Presentation contains financial information regarding the businesses and assets of the Company. Such financial information may not have been audited, reviewed or verified by any independent accounting firm. The inclusion of such financial information in this Presentation or any related presentation should not be regarded as a representation or warranty by the Company, its affiliates, advisors or representatives or any other person as to the accuracy or completeness of such information's portrayal of the financial condition or results of operations by the Company and should not be relied upon when making an investment decision. Certain financial and statistical information in this document has been subject to rounding off adjustments. Accordingly, the sum of certain data may not conform to the expressed total.

Certain statements in this Presentation are forward-looking. By their nature, forward-looking statements involve a number of risks, uncertainties and assumptions which could cause actual results or events to differ materially from those expressed or implied by the forward-looking statements. These include, among other factors, changing economic, business or other market conditions, changing political conditions and the prospects for growth anticipated by the Company's management. These and other factors could adversely affect the outcome and financial effects of the plans and events described herein. Forward-looking statements contained in this Presentation and based upon past trends or activities should not be taken as a representation that such trends or activities will continue in the future. The Company does not undertake any obligation to update or revise any forward-looking statements, whether as a result of new information, future events or otherwise.

The market and industry data and forecasts included in this Presentation were obtained from internal surveys, estimates, experts and studies, where appropriate as well as external market research, publicly available information and industry publications. The Company, it affiliates, directors, officers, advisors and employees have not independently verified the accuracy of any such market and industry data and forecasts and make no representations or warranties in relation thereto. Such data and forecasts are included herein for information purposes only. Accordingly, undue reliance should not be placed on any of the industry or market data contained in this Presentation.

NEITHER THIS DOCUMENT NOR ANY OF THE INFORMATION CONTAINED HEREIN CONSTITUTES AN OFFER OF PURCHASE, SALE OR EXCHANGE, NOR A REQUEST FOR AN OFFER OF PURCHASE, SALE OR EXCHANGE OF SECURITIES, OR ANY ADVICE OR RECOMMENDATION WITH RESPECT TO SUCH SECURITIES.



## Agenda

01

3Q 2024 Highlights

02

Financial Performance

03

Portfolio Management

04

Future Growth



## High demand and tight supply drives outperformance of prime asset class



<sup>— 3</sup>Q 2024 RESULTS

## Outstanding operating results enhanced by Paris' performance

**EPRA Earnings** 

Revenues

Release Spread<sup>1</sup>

Rental Growth<sup>2</sup>

EPRA Earnings

€147m



GRI - Group **€293m** 



Group Total Portfolio



Group Total Portfolio



EPRA EPS €26Cts



GRI – Paris €192m



Paris Portfolio



Paris Total Portfolio



<sup>1)</sup> Signed rents vs. previous contracts & re-let spaces

<sup>2)</sup> ERV Growth for Colonial commercial effort .Signed rents vs 12/23 ERV (new lettings & renewals).



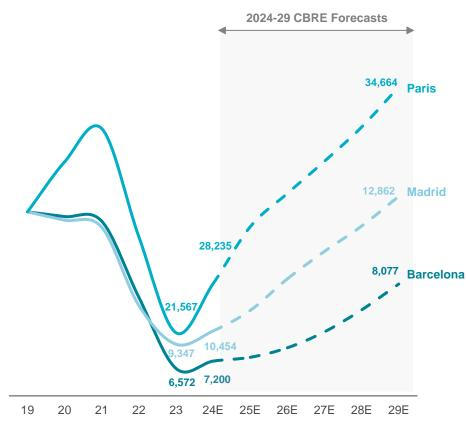
## The Best Prime Product delivers outperformance on occupancy



### Bifurcation – Prime CBD investment market with improved outlook

#### Prime Capital Values are bottoming-out

CBD Prime offices capital value (€/sqm base 100)



Source of market information: CBRE

#### Recent market Transactions<sup>1</sup> - 3Q2024









#### Prime Capital Values

CBRE Research 09/24

**17,490** *€/sqm* 

**Paris** 

28,235

€/sqm

Madrid

10,454 €/sqm <u>Barcelona</u>


7,200

€/sqm

Colonial GAV Appraisal 06/24<sup>2</sup>

<sup>1)</sup> Source: CBRE, Kepler, BNP Paribas Real Estate market updates

<sup>2)</sup> Colonial office portfolio in Operation as of 1H24



01

Highlights

02

Financial Performance

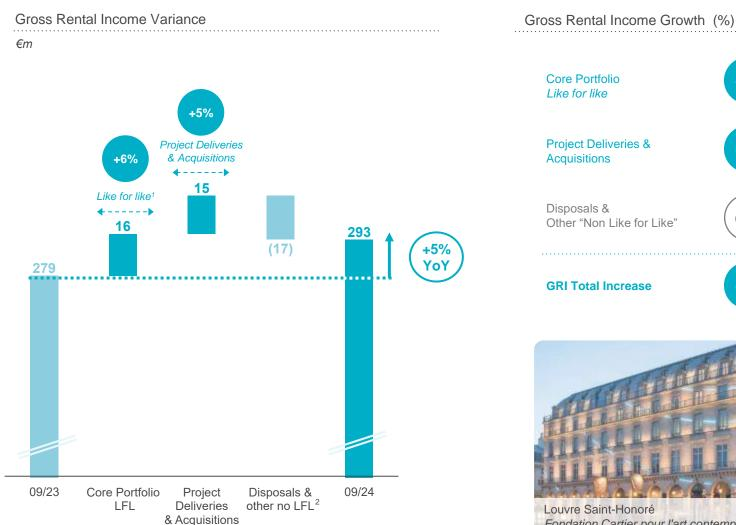
03

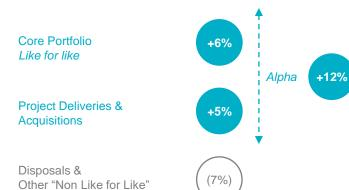
Portfolio Management

04

Future Growth

## Gross Rental Income growth on the back of core portfolio & project deliveries





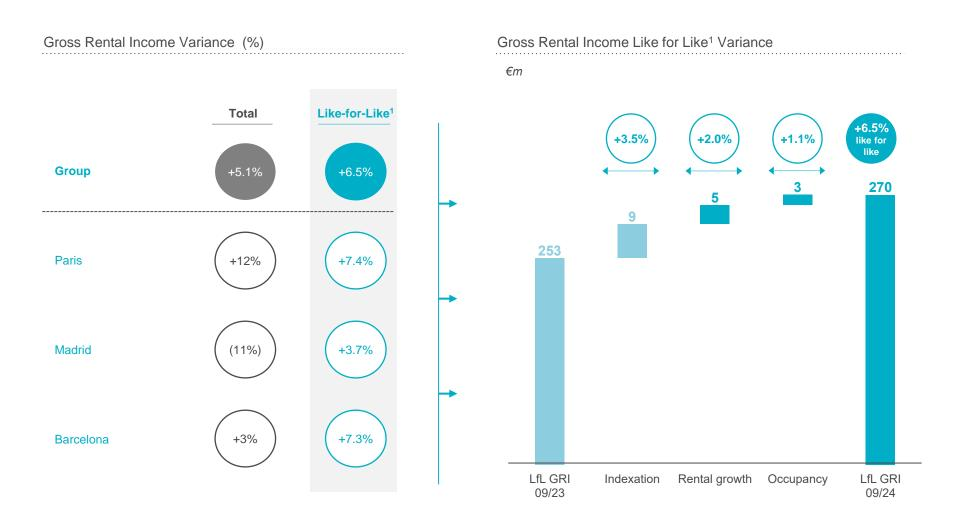


+5%

Like-for-like calculated following EPRA BPR recommendations

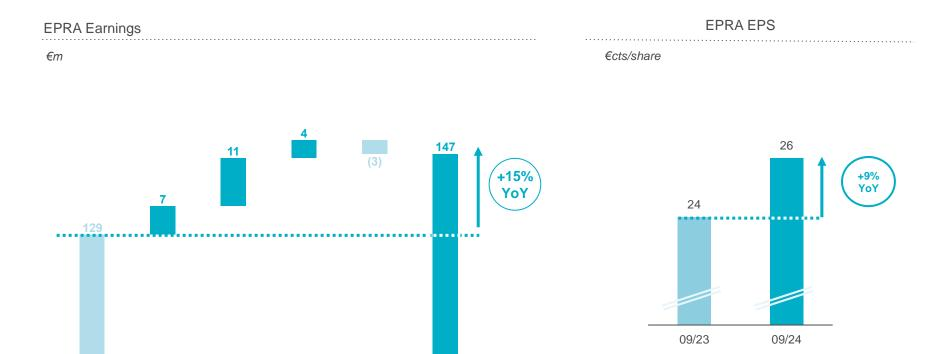
Includes mainly the refurbishment of Santa Hortensia as well as other projects in Paris, Barcelona & Divestments

## Solid Gross Rental Income like-for-like growth through superior pricing power



<sup>1)</sup> Like-for-like calculated following EPRA BPR recommendations

## Strong growth in EPRA EPS - Acceleration towards upper range of guidance



Full Year EPRA EPS above 32 €cts/share

Beating the upper end of guidance

Previous guidance: 30-32€cts/sh

Core

Portfolio &

Acquisitions

Delivered

projects

Recurring

Profit 09/23

SG&A,

Financial Cost

& Others 1

Disposals

Recurring

Profit 09/24

<sup>1)</sup> Includes the taxes, minorities of SFL & others

## Colonial was upgraded in Moody's debt rating up to Baa1

#### TOP RATING AGENCIES ENDORSE COLONIAL'S PRIME ASSET LEADERSHIP

#### 09/2024: Moody's upgrade

Rating review increased to Baa1 with stable outlook

- Scale: \$12.5 13.5B gross assets, over "A" rating threshold
- Business profile: Leading position in prime Paris, Madrid & Barcelona office markets
- ▶ Liquidity & access to capital: >99% unencumbered assets
- ➤ Leverage & coverage: Debt & Preferred stock to gross assets at 45%. Fixed charge coverage 3.0x

"The **upgrade reflects** expected improvements to credit metrics with a **sustainably lower leverage** driven by a conservative financial policy with the benefits of recent capital increase".



Long term credit rating Baa1 Stable



#### 05/2024: S&P Global update

Credit Rating Confirmation

- **Business risk:** Strong competitive position in low-risk market
- ► Financial risk: EBITDA interest coverage of 2.9x, above 2.4x threshold
- ► Capital structure: Debt to debt plus equity ratio to remain below 45% in the coming years
- Liquidity: Strong liquidity and a prudent hedging policy that limits the effects of rising interest rates
- **ESG: 100%** of portfolio by GAV is **Breeam or Leed** certified, and +90% of debt classified as green.

"The **stable outlook** reflects our view that Colonial will continue to generate **stable and predictable income** despite economic uncertainty, on the back of the **high quality of its portfolio**, and its **robust tenant base**".

**S&P Global** Ratings

Long term credit rating

BBB+ Stable

## Solid financial structure with hedged financial costs

Significant net debt reduction in 3 months

Loan To Value

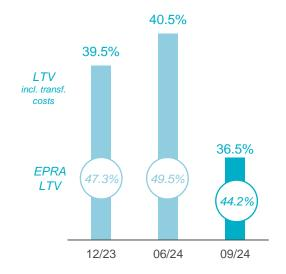
Enhanced liquidity & Low cost of debt

€bn

4.9 4.9 €0.5bn

06/24

12/23



Net debt / EBITDA1 Operating










**Net Debt** 



09/24

<sup>1</sup> Colonial's Net Debt excluding debt attributable to projects divided by Topped up Operating EBITDA



01

Highlights

02

Financial Performance

03

Portfolio Management

04

Future Growth

## Our premium assets deliver strong letting performance

Strong Letting Performance...

... with prime properties capturing the highest rents in the market

3Q 2024

TD 2024















... on the back of top tier clients

LVMH

McKinsey & Company





ĽORÉAL





**BOSS** 

BALENCIAGA

Cartier

LACOURTE RAQUIN TATAR





**BRUNSWICK** 









## High occupancy profile with attractive reversionary potential

Attractive Reversion

1.4% Alpha X & renovation program

Additional reversion

4.1%

4.1%

4.3%

4.1%

Future Reversion

Like for like



**Prime Paris** 



Prime Madrid & Barcelona<sup>1</sup>



Secondary Madrid/Barcelona & 22@

12/21

12/22

12/23

09/24

## Strong pricing power - letting performance continues at record rental levels

Release **ERV** Solid Spread<sup>1</sup> Growth<sup>2</sup> Indexation **Group** +5% **Paris** +19% Madrid +2% +1% Barcelona +3%



## Maximum rent signed

1,100 €/sqm/year

Madrid

Maximum rent signed 40 €/sqm/month





<sup>1)</sup> Signed rents vs previous contracts and re-let spaces

<sup>2)</sup> Signed rents vs 12/23 ERV (new lettings & renewals)

## Strong momentum on project delivery – MADNUM

#### **MADNUM - Mixed use approach leads to outperformance**

- ▶ 8,400 sqm signed with Gestamp, who will relocate its headquarters
- 2,300 sqm of retail, F&B & amenities spaces signed or in advanced conversations
- 6,500 sqm signed with leading companies within the telecom and railway operator, among others

Strong
Pre-letting

>17,000 sqm Signed or strongly committed in 3Q24 Strong pricing power

ERV +7%
Above
underwriting

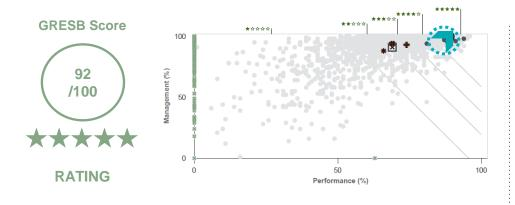






## Clear Leadership on ESG & Decarbonization

#### 2024 GRESB STANDING INVESTMENTS BENCHMARK







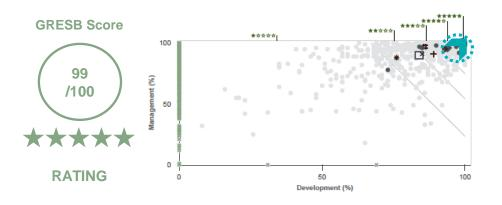
99/100 score in Development Benchmark



100%
Of portfolio

Unparalleled in Europe

#### 2024 GRESB DEVELOPMENT BENCHMARK REPORT





A CLIMATE SCORE


Top 1.5% Global Top on Ibex



**5.3** 

**Top 0.1%** (negligible risk)

1st on Ibex-35



01

Highlights

02

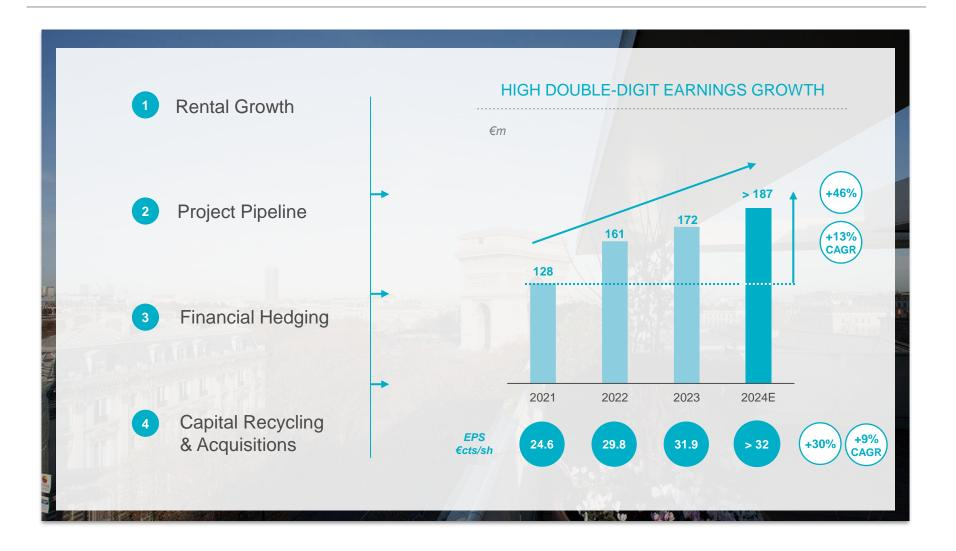
Financial Performance

03

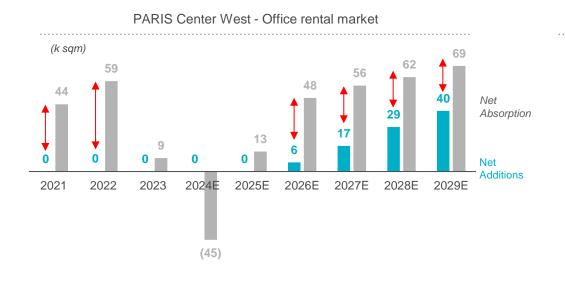
Portfolio Management

04

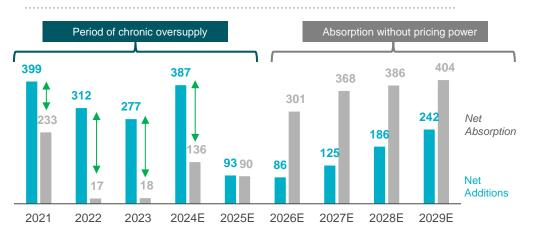
Future Growth We deliver strong earnings growth on the back of a multi-layer growth platform



## Demand for prime consistently outstrips supply driving rental growth

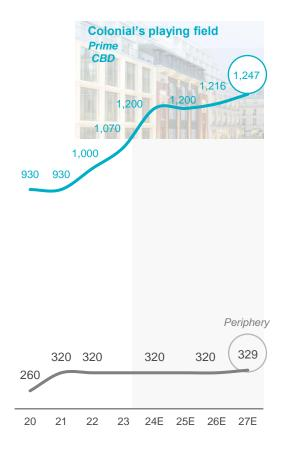


PARIS Periphery - Office rental market

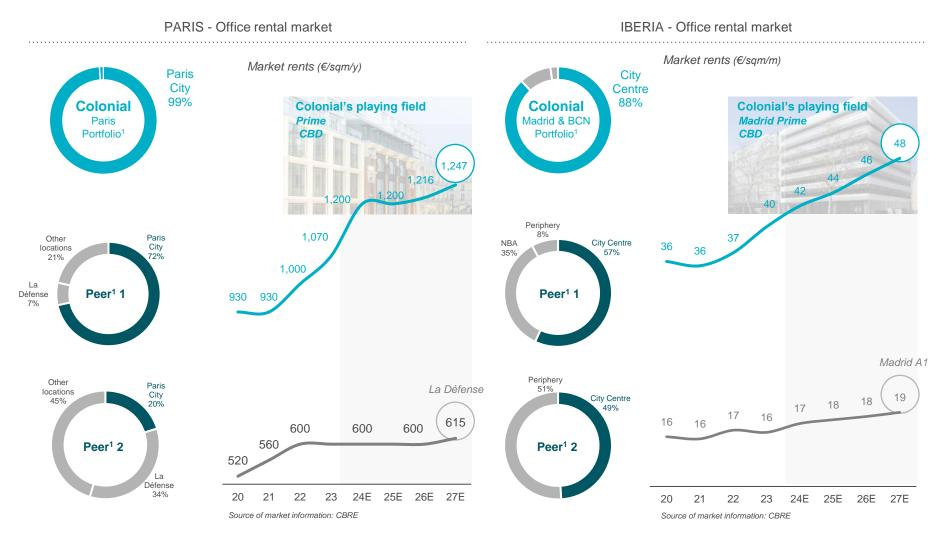


PARIS - Office rental market



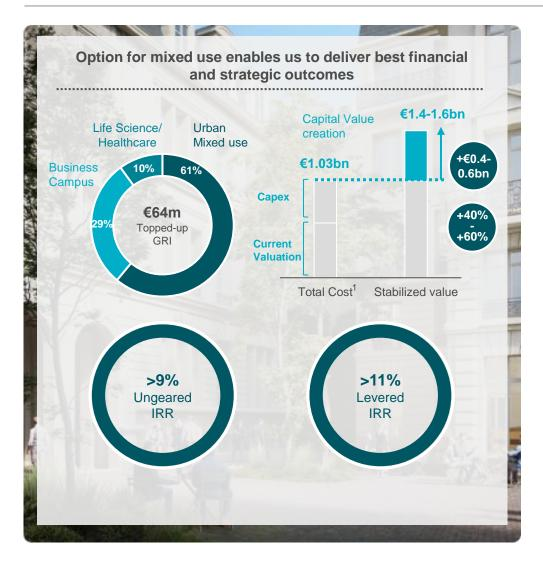


## The Prime Asset Class delivers the highest rental growth



<sup>1)</sup> Based on company data: Office exposure: GAV as of 1H24

### New projects - The start of a new cycle of Urban Transformation



Alpha X: substantial value creation from urban mixed use pipeline










<sup>1)</sup> Total Cost = Asset Value pre project + future Capex 2) Levered IRR at EPRA LTV post capital increase



### Our asset management expertise provides rental growth & value creation

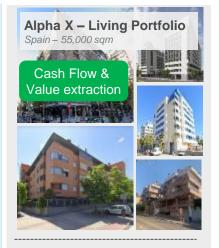


#### Ungeared IRR > 7%

- Solid cash flow growth through reversion in rents:
  - Occupancy improvement
  - Rental growth
- Value Creation potential starting from attractive capital values
- Capex fully deployed YTD
- Consolidation of Colonial's footprint in MendezAlvaro

Occupancy **72%** 

€5.400/ sqm Capital Value

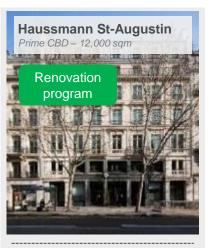


#### Ungeared IRR > 6%

- Significant Cash Flow & Value potential
  - Active management of assets
  - Rental growth/ reversion
  - Attractive Capital Values
- Complementary urban locations to current portfolio
- Highly liquid asset class allows for tactical capital recycling

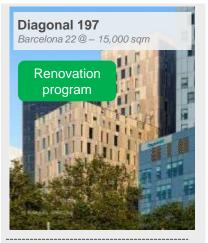
Occupancy 90%

**€2.992/ sqm** Capital Value



Significant Rental Growth & Value creation Potential

- Short term efficient renovation program
- Very limited capex (€14m)
- Top Prime property with 12.000 sqm of GLA to capture maximum rents
- One of the most soughtafter locations in Paris
- Repositioned property to be released in mid-25



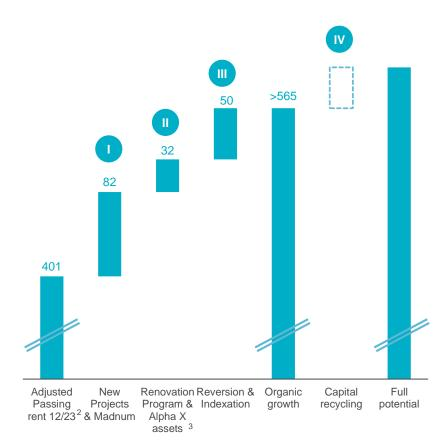
Significant Rental Growth & Value creation Potential

- Short term efficient renovation program
- Capex fully deployed YTD
- Large Business Campus of more than 15,000 sqm
- Top location in 22@ around emerging Life-Science area
- Asset to be released in 2H 2024 with more than 5€m of additional GRI

### Acceleration of Rental Growth & Value Creation



#### €m



<sup>&</sup>lt;sup>1</sup> ToppedUp Gross rental income as of 31/12/23

#### Several sources of Cash Flow Growth & Value Creation

Projects









Active Asset Management









Rental Growth/ Pricing Power









Playing the Cycle/ Asset Rotation







Disposal Program ongoing

<sup>&</sup>lt;sup>2</sup> Adjusted by Sta Hortensia, Condorcet (rents in place until 01/25) & Haussmann (rents in place until 6/24)

<sup>&</sup>lt;sup>3</sup> Includes contributed Criteria assets, Diagonal 197 & Haussmann

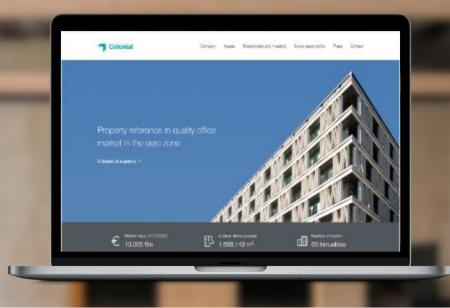
## Strategy & Outlook

Premium space in prime locations deliver profitable growth

- 1 Colonial delivers outstanding growth in EPRA Earnings
  - > Full Year EPRA EPS to beat upper-range of guidance
  - Rental Growth & Project deliveries offsetting divestment impacts
  - > EPS & rental growth again among the highest in the sector
- 2 Our Prime Asset Class portfolio outperforms the market
  - > Strong occupancy with the highest rental growth
  - Asset valuations recovering faster
  - > Rental growth prospects are strong for prime
  - > Paris the outstanding performer in Europe
- 3 Colonial relaunches the platform's growth profile
  - > Executed capital increase with new long-term shareholder
  - Alpha X Project Pipeline launched of more than 110,000 sqm in urban regeneration projects with attractive returns
  - > The Group initiated the in-depth analysis of merging its owned subsidiary, SFL (98.4%) into Inmobiliaria Colonial



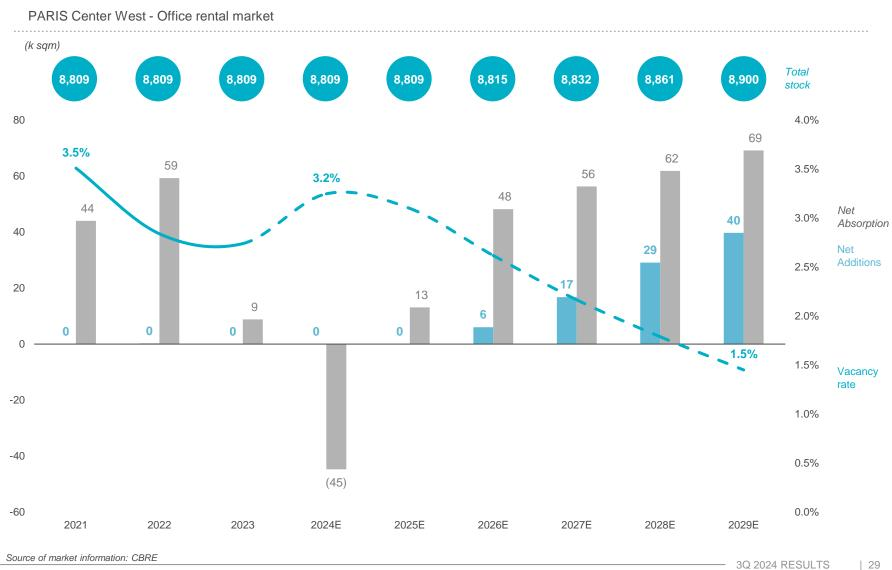
## THANK YOU'



https://www.inmocolonial.com/en/shareholders-and-investors



## Market disequilibrium to persist for Prime locations driving rent increases





## Latest Market transactions

		Asset	Area	Price	GLA	Cap. Value
PARIS		EuroAthènes (Jul 2024)	CBD	€110m	5,123 sqm	€21,472/sqm
	THE RESIDENCE AND THE PERSON OF THE PERSON O	14 Halévy (Sep 2024)	CBD	€230m	10,000 sqm	€23,000/sqm
		42 Montaigne (Sep 2024)	CBD	€250m	4,000 sqm	€62,500/sqm
		10 Bassano (Sep 2024)	CBD	€44m	1,750 sqm	€25,143sqm
		77 Rue la Boétie (Sep 2024)	CBD	€22m	2,400 sqm	€9,167/sqm
		11 Rue Berenguer (Oct 2024)	CBD	€120m	5,650 sqm	€21,239/sqm
		Office Gaîté Montparnasse (Oct 2024) Transaction not completed	BD	€173m	12,500 sqm	€13,800/sqm
		48 Notre Dame des Victoires (Nov 2024) Transaction not completed	CBD	€80m	6,724 sqm	€11,898/sqm



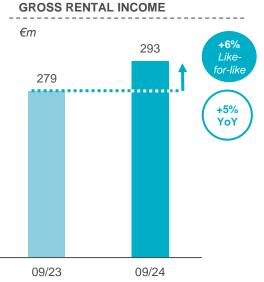
### Latest Market transactions

	Asset	Area	Price	GLA	Cap. Value
MADRID	Alcalá 44 (Jul 2024)	City centre	c.€100m	12,000 sqm	€8,333/sqm
	Zurbarán 28 (Aug 2024)	CBD	€25m	3,000 sqm	€33,333/sqm
	Ramírez de Prado 5 (Oct 2024)	City centre	€340m¹	12,000 sqm	n.a.
	Avda. Tenerife 4 (Oct 2024)	Secondary	c.€47m	n.a.	n.a.
BARCELONA	Berlin 38 (Jul 2024)	City centre	€50m	13,280 sqm	€3,765/sqm
	Tarraco Tower (Aug 2024)	City centre	€90m	20,000 sqm	€4,500/sqm
	Passeig de Gracia 110 & Diagonal 431 (Oct 2024) Mixed use asset	CBD	n.a.	11,500 sqm	n.a.

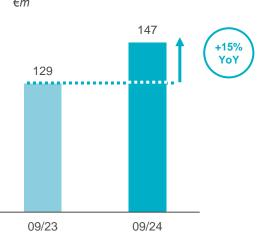
<sup>1)</sup> The transaction price includes four additional assets, with the Amazon headquarters recorded in balance sheet at approximately €274 million Source: public information, press and consultants

#### **PROFIT & LOSS ACCOUNT**

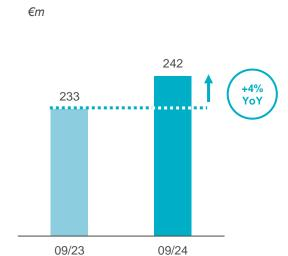
Results analysis - €m	3Q 2024	3Q 2023
Gross Rents	293	279
Net operting expenses & Overheads	(51)	(46)
Recurring EBITDA	242	233
Recurring financial result	(58)	(71)
Income tax expense & others - recurring	(7)	(8)
Minority interests - recurring	(29)	(26)
Recurring Earnings	147	129
Change in fair value of assets & provision	(13)	(525)
Non-recurring financial result & MTM	(2)	(1)
Income tax & others - non-recurring	63	10
Minority interests - non-recurring	(39)	89
Profit attributable to the Group	156	(299)
Recurring earnings - €m	147	129
Nosh (mm)	568	540
EPS recurring - Cts€/share	25.9	23.8



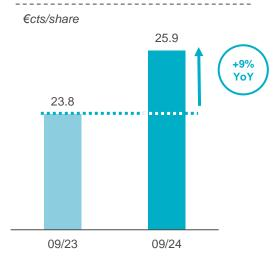




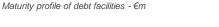
#### **RECURRING EBITDA**

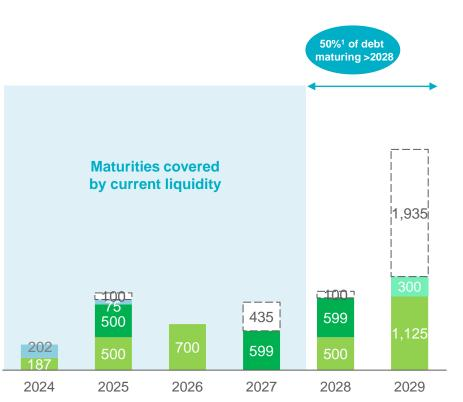


#### **EPS RECURRING**



#### **EXTENSION OF DEBT MATURITIES**





Green Bonds Col	Green Bonds SEL	■ FCPs	Green loans	Other	□Undrawn balances

#### A SOLID FINANCIAL STRUCTURE

	31/12/2023	30/09/2024
Net Debt	€4,864m	€4,414m
LTV	39.5% <sup>2</sup>	36.5% <sup>2</sup>
Total Facilities	€2,465m	€2,570m
Cash	<u>€438m</u>	<u>€873m</u>
Liquidity	€2,903m	€3,443m
Debt Maturity Group	4.2 years	4.2 years
Non-Mortgage debt	100%	100%
Cost of Debt Group	1.75%³	1.72%³

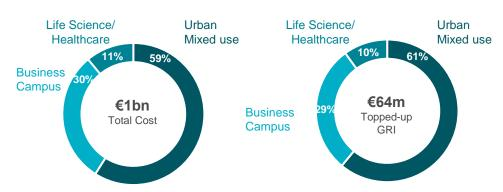
<sup>1)</sup> Excluding ECPs

<sup>2)</sup> Including sales commitments already formalized and sale commitment of Méndez Álvaro Residential + Criteria Caixa Capital increase in July 2024

<sup>3)</sup> Excluding formalization costs accrued over the life of debt.



## New Project Pipeline with an ungeared IRR of more than +9%







Project	Use	Delivery	GLA (sqm)	Total Cost €m <sup>1</sup>	Ungeared IRR
Scope Paris City Center	Business Campus	2026	22.000	309	> 9%
Sancho de Ávila Barcelona 22@	Life Science/ Healthcare	2027	17.860	114	> 7%
Condorcet Paris City Center	Urban Mixed-Use	2027	24.000	366	>9%
Santa Hortensia Madrid City Center	Urban Mixed-Use	2028	46.928	237	>9%
			110.788	1.026	>9%





<sup>1)</sup> Total Cost = Asset Value pre project + future Capex

<sup>2)</sup> Levered IRR at EPRA LTV capital increase

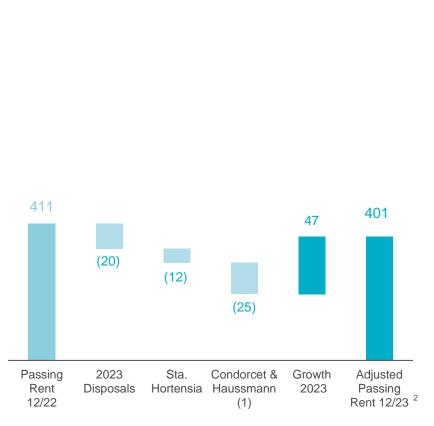
## Significant growth profile at adjusted Risk Return

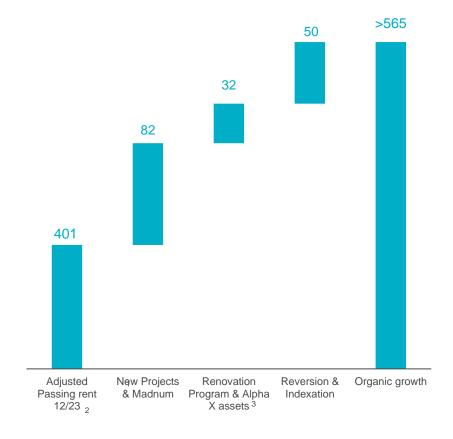
#### Rental losses from disposals offset by revenue growth

#### Significant Additional Revenue Growth

Annualized Topped-up GRI (€m)

More than €150m of growth to be captured






<sup>1)</sup> Condorcet tenant leaves at 31/01/25 & Haussmann at 01/07/2024

<sup>2)</sup> Adjusted by Sta Hortensia, Condorcet & Haussmann

<sup>3)</sup> Includes contributed assets & Renovation Programs on Diagonal 197 & Haussmann

# Colonial



www.inmocolonial.com © 2024 Colonial