

Disclaimer

This document has been prepared by Opdenergy Holding, S.A. (together with its subsidiaries except as the context otherwise requires, the "Company") exclusively for its use during this presentation. By attending this presentation and/or by accepting this presentation you will be taken to have represented, warranted and undertaken that you have read and agree to comply with the contents of this disclaimer.

For the purposes of this disclaimer, "Presentation" means this document, its contents or any part of it, including its annexes, any oral presentation and any written or oral material discussed or distributed during the presentation of this document or otherwise in connection with it. The information contained in this Presentation has not been independently verified and will not be updated. No representation, warranty or undertaking, express or implied, is made as to, and no reliance should be placed on, the fairness, accuracy, completeness or correctness of the information or opinions contained herein and nothing in this Presentation is, or shall be relied upon as, a promise or representation. Neither the Company nor any of its employees, officers, directors, advisers, representatives, agents or affiliates shall have any liability whatsoever (in negligence or otherwise, whether direct or indirect, under contract, tort or otherwise) for any loss howsoever arising from any use of this Presentation or its contents or otherwise arising in connection with this Presentation

This Presentation is for information purposes only and is incomplete without reference to, and should be viewed solely in conjunction with, the Company's publicly available information and, if applicable, the oral briefing provided by the Company. The information and opinions in this presentation are provided as at the date hereof and subject to change without notice. It is not the intention to provide, and you may not rely on these materials as providing, a complete or comprehensive analysis of the Company's financial or trading position or prospects. This Presentation does not constitute investment, legal, accounting, regulatory, taxation or particular needs.

You are solely responsible for forming your own opinions and conclusions on such matters and for making your own independent assessment of the Company. You are solely responsible for seeking independent professional advice in relation to the Company. No responsibility or liability is accepted by any person for any of the information or for any action taken by you or any of your officers, employees, agents or associates on the basis of such information. This Presentation contains financial information regarding the businesses and assets of the Company. Such financial information may not have been audited, reviewed or verified by any independent accounting firm. The inclusion of such financial information in this Presentation or any related presentation should not be regarded as a representation or warranty by the Company, its affiliates, advisors or representatives or any other person as to the accuracy or completeness of such information's portrayal of the financial condition or results of operations by the Company and should not be relied upon when making an investment decision. Certain financial and statistical information in this document has been subject to rounding off adjustments. Accordingly, the sum of certain data may not conform to the expressed total.

The definition and classification of the pipeline of the Company, which comprises operating assets, under construction, pre-construction, advanced stage, farm-down, early stage and other identified opportunities, may not necessarily be the same as that used by other companies engaged in similar businesses. As a result, the expected capacity of the Company's pipeline may not be comparable to the expected capacity of the pipeline reported by such other companies. In addition, given the dynamic nature of the pipeline, the Company's pipeline is subject to change without notice and certain projects classified under a certain pipeline category as identified above could be reclassified under another pipeline category or could cease to be pursued in the event that unexpected events, which may be beyond the Company's control, occur.

The information in this Presentation may include forward-looking statements, which are based on current expectations, projections and assumptions about future events. These forward-looking statements include all matters that are not historical facts. The words "believe", "expect", "anticipate", "intends", "forecast", "project", "plan", "will", "should", "target", "plan", "will", "may" and similar expressions identify forward-looking statements. Other forward-looking statements can be identified from the context in which they are made. These forward-looking statements, as well as those included in any other information discussed in this Presentation, are subject to known or unknown risks, uncertainties and assumptions about the Company, its investments and its business strategy, regarding, among other matters, relevant industry, regulatory and economic trends and the Company's ability to successfully fund and carry out its strategic plan, meet its targets and deliver on its pipeline. In light of these risks, uncertainties and assumptions, the events in the forward-looking statements may not occur and actual results, performance or achievements may materially differ from any future results, performance or achievements that may be expressed or implied in this Presentation. No representation or warranty is made that any forward-looking statement will come to pass. Forward-looking statement, whether as a result of new information, future events or otherwise. None of the Company or any of their respective subsidiaries or affiliates, or any of their respective directors, officers, employees, advisers or agents, accepts any responsibility or liability whatsoever or makes any representation or warranty, expressed or implied, as to the truthfulness, fairness, accuracy, completeness or verification of such information. Accordingly, undue reliance should not be placed on any forward-looking statement contained in this Presentation.

The distribution of this Presentation in other jurisdictions may be restricted by law and persons into whose possession this presentation comes should inform themselves about and observe any such restrictions. **NEITHER THIS PRESENTATION NOR ANY OF THE INFORMATION CONTAINED HEREIN CONSTITUTES AN OFFER OF PURCHASE, SALE OR EXCHANGE, NOR A REQUEST FOR AN OFFER OF PURCHASE, SALE OR EXCHANGE OF SECURITIES, OR ANY ADVICE OR RECOMMENDATION WITH RESPECT TO SUCH SECURITIES. The securities of the Company may not be offered or sold in the United States of America except pursuant to an effective registration statement under the Securities Act of 1933 or pursuant to a valid exemption from registration.**

ALL FOOTNOTES IN PAGE 26





Operational Update

3. Financial Results

4. Closing Remarks

Supporting Materials



Key Highlights which show the business plan implementation

Key Highlights

Operational Update

Financial Results

Closing Remarks

Supporting Materials

OPERATIONAL HIGHLIGHTS



1.2GW Under Construction

- Of which 96MW have completed construction awaiting final connection
- 906MW continue construction as per planned schedule
- Starting new constructions in the USA (160MW) and Italy (24MW)





1.8GW in operation and Under Construction with 244MW additional assets to start works shortly



New environmental permits obtained, reaching a total of 707MW with permits secured in Bruc's assets⁽¹⁾



All Spanish under construction and pre-construction assets with environmental permit obtained totalling 1,146MW

FINANCIAL HIGHLIGHTS



Revenues **52M€** + 73% vs. 3Q-21



EBITDA (Adj.)⁽²⁾ **36M€** + 173% vs. 3Q-21



Net Profit **11M€** vs. -9M€ 3Q-21





2. Operational Update

3. Financial Results

4. Closing Remarks

Supporting Materials



Completion of construction works in two assets in Spain totalling 96MW, pending final connection

Key Highlights

Operational Update

Financial Results

Closing Remarks

Supporting Materials

Expected First
Generation date in
December 2022



Both assets will avoid more than 29,600tCO2e/per year⁽¹⁾

Manzanares - 42MW



76,830 Modules



87.7GWh/year⁽²⁾







Los Arcos - 55MW




100,800 Modules



105.8GWh/year⁽²⁾



May



August



October

Opdenergy continues to advance according to schedule with the remaining 900MW already under construction





160MW of new capacity under construction in the USA with a long-term PPA with Entergy Louisiana

Kev Highlights

Operational Update

Financial Results

Closing Remarks

Supporting Materials



Expected First

Generation date in

Q4-23/Q1-24



Capex

 Modules with onsite delivery expected during H1-2023







Revenue Streams

- ❖ 100% PPA coverage for 20 years
- ❖ IG Off-taker Entergy Louisiana
- Originally signed in 2021 with an amendment secured in august 2022



Financing

❖ Financing expected to be closed early 2023



Permitting

* Ready to Build reached



New construction asset in Italy with 24MW with a full merchant strategy

Kev Highlights

Operational Update

Financial Results

Closing Remarks

Supporting Materials

Opdenergy will take full advantage of current electricity prices through a merchant project in Italy



Expected First
Generation date in
Q4-23



Capex

❖ All key equipment secured







Revenue Streams

100% merchant strategy to take advantage of the current electricity prices



Financing

 Financing expected to be closed before year end 2022



Permitting

* Ready to Build reached



We continue with a strong execution with +700MW of environmental permit secured⁽¹⁾

Operational Update

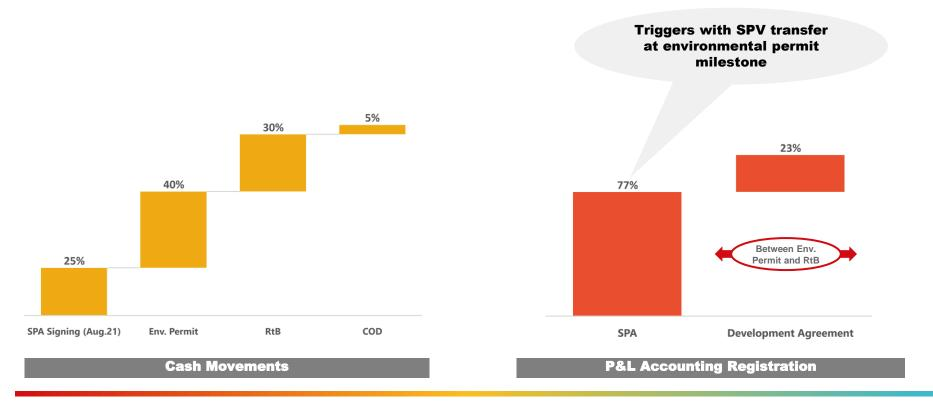
Environmental Permits timeline (MW) 394 1.101 64% of total environmental permits(1) 429 707 SPV transferred as of today 278 Pending transfer Obtained & Draft Permit (2) Total Secured **Transferred** Q4-22/Jan-23 **Total Portfolio**



Strong cash inflows coming from the Bruc Transaction

Operational Update

- Well defined cash milestones providing strong cashflow throughout the whole development period
- Transaction structured through a **share purchase agreement** (77% of total revenues), and a **development agreement** (23% of total revenues) which kicks off once the SPV has been transferred to the buyer coinciding with the environmental permit milestone





1.1GW with environmental permits secured in Spain for all under construction and pre-construction assets

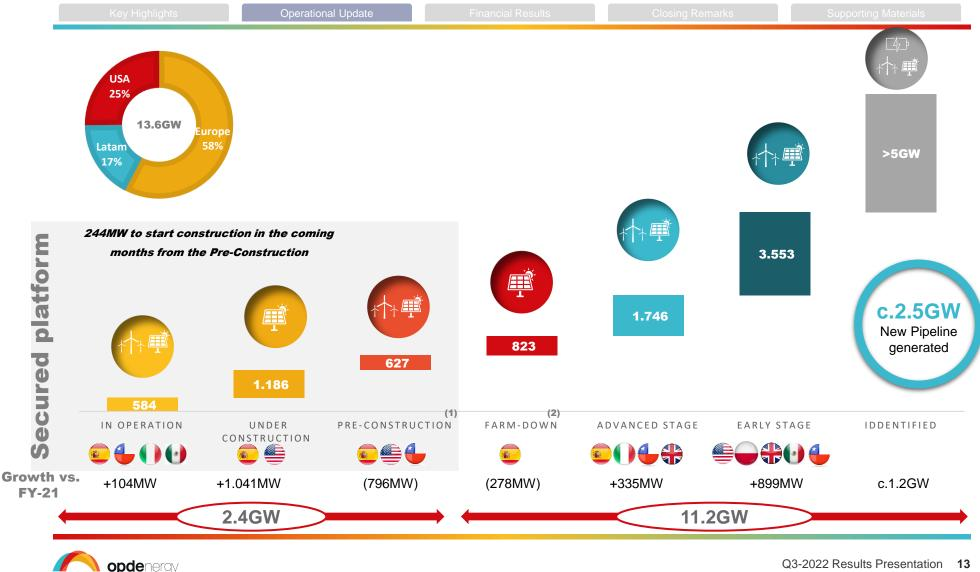
Operational Update



Strong success ratio on environmental permitting approvals

&	Pipeline Category	Total Capacity	Environmental Permit Secured to date
	Under Construction Assets	902MW	100%
	Pre-Construction Assets	244MW	100%
	Total Spain UC/PC	1,146MW	100%

Advancing with our pipeline increasing assets under construction and executing more farm-down transfers

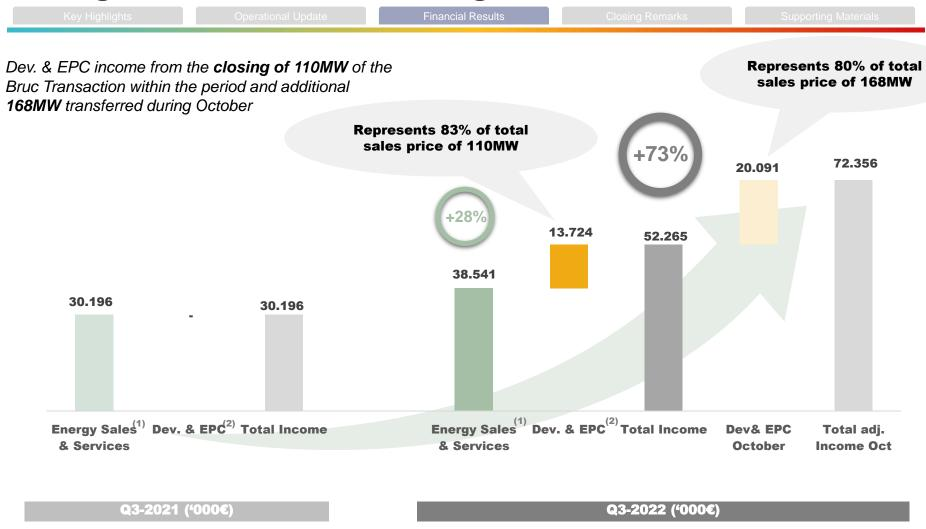




3. Financial Results

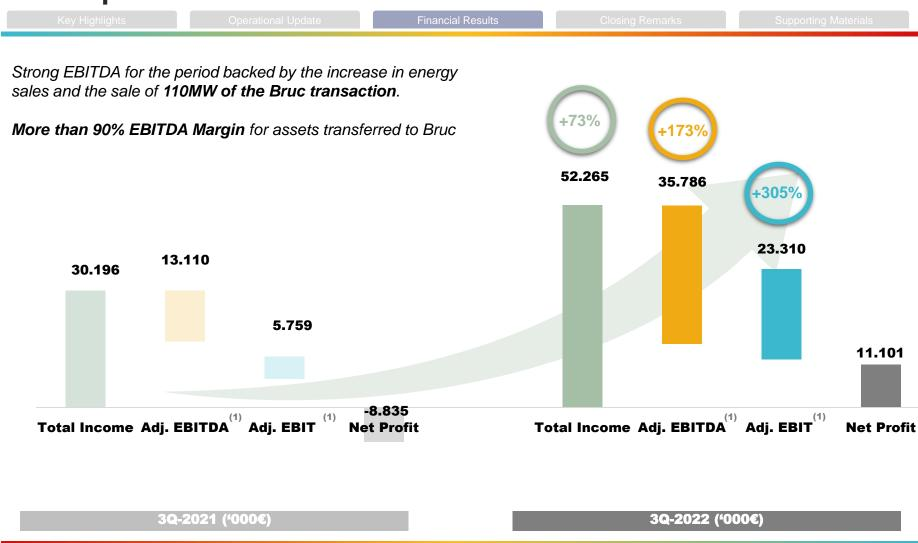


73% increase in total revenues backed by additional revenues coming from the sale of assets signed in October



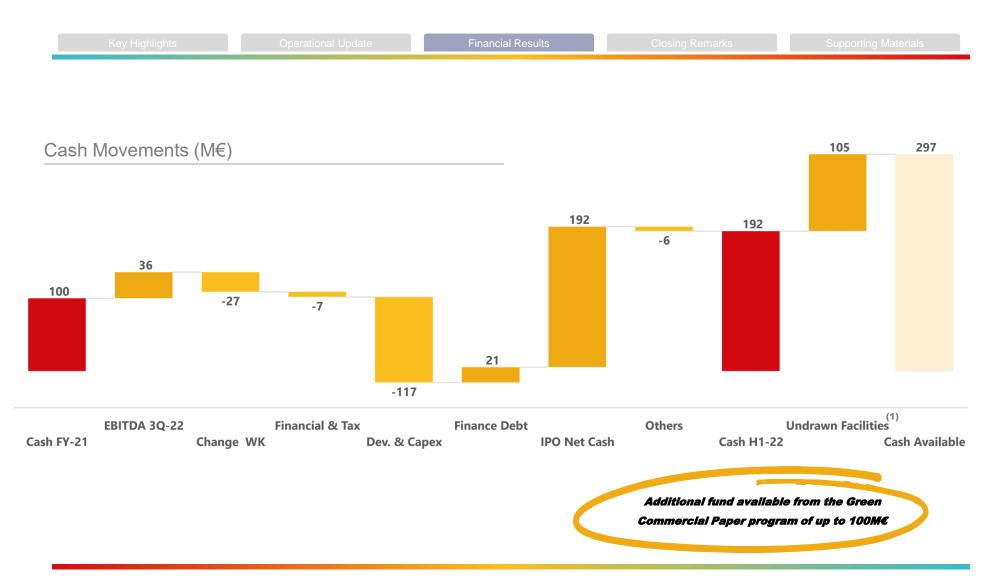


173% more EBITDA⁽¹⁾ than 2021 with strong positive Net Result for the period



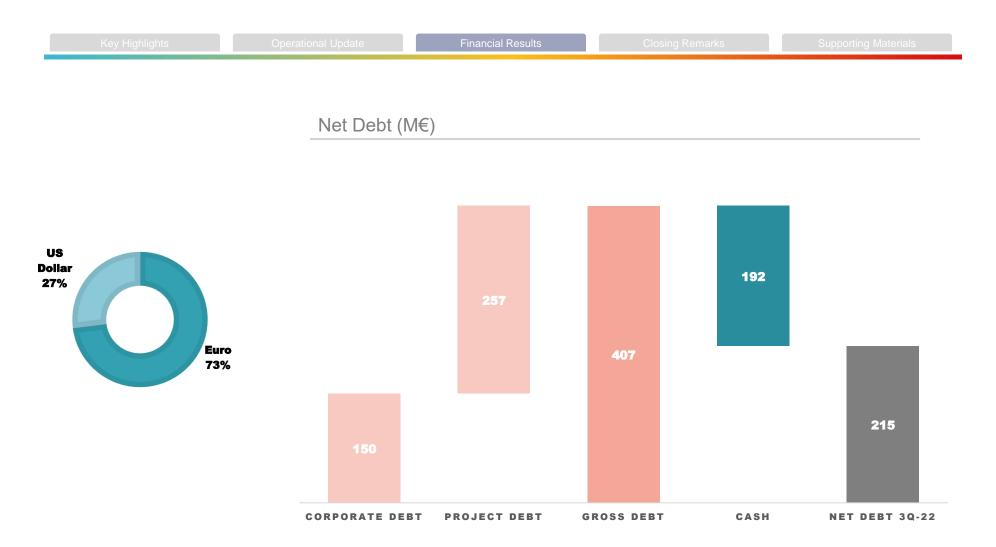


Strong cash position to execute Opdenergy's Business Plan






3Q-2022 Net Debt Details







4. Closing Remarks



Closing remarks

✓ Advancement with the pipeline execution completing construction of 96MW and starting construction of further 184MW in USA and Italy √ 1.8GW of assets in operation and under construction ✓ Progress in the Bruc Transaction with 278MW already transferred and 2 additional 429MW to be transferred opdenergy √ 173% EBITDA increase yoy thanks to the IPP strategy consolidation and partial accounted income for the Bruc Transaction ✓ Strong Cash position after the successful execution of the IPO and with further available funds reaching a total of 297M€ available cash



Opdenergy Q3-2022 Results Presentation





5. Supporting Materials



Profit and Loss Account

Statement of profit or loss Thousand euro	3Q22	3Q21
Revenues Energy sales Rendering of services Sale of projects	52.265 37.573 968 13.724	30.196 28.904 1.292
Changes in inventories of finished goods and work in progress Work performed by the entity and capitalized Cost of sales	463 5.558 (3.116)	6.555 3.684 (12.184)
Gross profit	55.170	28.251
Employee benefits expense Other operating expenses Other operating income	(11.198) (9.507) 224	(7.216) (10.859) 897
EBITDA	34.689	11.073
Depreciation and others	(12.476)	(7.351)
EBIT	22.213	3.722
Finance income Finance expenses Change in fair value of financial instruments Exchange gains (losses) Impairment and gains (losses) on disposal of financial instruments	314 (15.973) 5.455 1.443	832 (13.371) - 896 389
Financial Result	(8.761)	(11.254)
Share of net profit of associates and joint ventures accounted for using the equity method	(159)	(167)
Profit (loss) before tax	13.293	(7.699)
Corporate income tax	(2.192)	(1.136)
Consolidated profit (loss) for the year	11.101	(8.835)



Balance Sheet

Balance Sheet Thousand euro	3Q22	4Q21	Balance Sheet Thousand euro	3Q22	4Q21
Intangible Assets	3.742	3.545	Shareholders' equity	261.500	60.609
Property, plant and equipment	486.323	376.013	Valuation adjustments	(312.198)	(35.266)
Right of use assets	66.939	34.626	Total Equity	(50.698)	25.343
Derivatives	26.078	4.296			
Deferred tax assets	130.132	26.321	Long-term provisions	7.500	6.781
Other non current assets	18.474	17.354	Long-term borrowings	446.426	399.526
Non-current assets	731.688	462.155	Long-term derivatives	446.395	43.780
			Deferred tax liabilities	11.107	4.603
			Deferred income	3.770	3.872
			Total non-current liabilities	915.198	458.562
Inventories	9.936	15.621	Short-term provisions	232	5.203
Trade receivables	34.040	29.875	Short-term borrowings	30.783	23.986
Deferred expenses	5.135	488	Trade and other payables	67.651	71.997
Other current assets	583	636	Short-term derivatives	9.762	22.891
Cash and cash equivalents	191.849	99.575	Deferred income	303	368
Current assets	241.543	146.195	Total current liabilities	108.731	124.445
Total Assets	973.231	608.350	Total liabilities	973.231	608.350



Opderating Assets

DETAIL ASSETS IN OPERATION							
ASSET	Country	MW	Tecnology	Stake			
FERNANDINA	SPAIN	50	SOLAR PV	100%			
ZAFRA	SPAIN	50	SOLAR PV	100%			
MIRAMUNDO	SPAIN	50	SOLAR PV	100%			
EL MUELLE	SPAIN	11	SOLAR PV	100%			
LOS BELOS	SPAIN	50	SOLAR PV	100%			
MONTESOL	SPAIN	50	SOLAR PV	100%			
PUGLIA	ITALY	7	SOLAR PV	100%			
EUROPE		268		100%			
SOL DE LOS ANDES	CHILE	104	SOLAR PV	100%			
LA ESTRELLA	CHILE	50	ONSHORE WIND	100%			
LLAY LLAY	CHILE	11	SOLAR PV	100%			
LINGUE	CHILE	3	SOLAR PV	100%			
MAGNOLIOS	CHILE	3	SOLAR PV	100%			
LATAM		171		100%			
TOTAL CONSOLIDATED ASSETS		439		100%			
ANDALUCÍA	MEXICO	107	SOLAR PV	20%			
AGUASCALIENTES	MEXICO	37	SOLAR PV	20%			
TOTAL GROSS ASSETS	584		80%				



Footnotes

Page 4

- Includes Environmental Permits (Declaración de Impacto Ambiental "DIA") approved, and drafts of the permit received, pending final permit for Farm-Down assets 1.
- EBITDA adjusted excluding extraordinary non-recurrent items 2.

Page 6

- Data estimated according to latest available versions of emission factors, AIB (2022) 2021 European Residual Mix Factors Version 1 (31 May 2022); 1.
- 2. considering theoretical design production in year zero

Page 10

- Includes Environmental Permits (Declaración de Impacto Ambiental "DIA") approved, and drafts of the permit received, pending final permit for Farm-Down assets 1.
- Includes Environmental Permits (Declaración de Impacto Ambiental "DIA") approved but not yet transfered, and drafts of the permit received, pending final permit and transfer for Farm-Down assets

Page 13

- Pre-Construction are assets with PPA signed but construction works have not commenced yet
- 2. Farm-Down includes assets with agreed and signed contract to sell the assets but transfer of the SPV is pending. Currently only includes the assets of the Bruc Transaction not yet transferred.

Page 15

- Energy sales and services includes income from O&M and AM. 1.
- Dev. & EPC includes income from the sale of assets both at RtB stage and at COD stage. As of Q3-2022 it only includes Bruc Transaction sold at RtB stage and accounted for at the moment of the transfer of the shares which takes place with the Environmental Permit milestone.

Page 16

EBITDA and EBIT adjusted excluding extraordinary non-recurrent items

Page 17

Includes net undrawn credit from the corporate bond refinanced with EIG & Generali in July 2022 and undrawn credit line facilities available excluding any confirming lines

